



	Document Control						
Scheme Name	ECML 2020 Capacity - Timetable Assessment						
Document Ref.							
No.							
Document	v:\sap-project\ca000000 - ecml 2020 orr\004 report\ecml 2020						
Location	Location capacity 1.2.doc						
Version No.	1.2						
Status	Final						
Author	Ed Jeffery, Amy Bradford						
Version Date	17/12/2014						
Security Level	Unrestricted						

Security Level	Unrestricted							
	Authorisation Control							
Ed Jeffery	Signature	Date						
	Capability Analysis (Document Owner)	Dato						
	(
Mott Dice	Cignatura	Doto						
	Matt Rice Signature Date							
Operational Plannii	ng Manager							



DOCUMENT CONTROL & ADMINISTATION

Change I	Change Record								
Version	Date	Author(s)	Comments						
0.1	28/11/2014	Ed Jeffery, Amy Bradford	First Draft						
0.2	28/11/2014	Ed Jeffery, Amy Bradford	After internal review						
1.0	04/12/2014	Ed Jeffery, Amy Bradford	After external review						
1.1	09/12/2014	Ed Jeffery, Amy Bradford	After external review						
1.2	17/12/2014	Ed Jeffery, Amy Bradford							

Reviewers						
Version	Date	Reviewer(s)	Review Notes			
0.1	27/11/2014	Capability Analysis	Internal Review			
0.2	28/11/2014	R. Lewis, M. Rice, ORR				
1.0, 1.1	04/12/2014	M. Rice				

References								
Ref.	Document Name	Document Ref. No.	Date	Rev				
1	East Coast Main Line 2016 Capacity Review	N/A	12/10	Final				
2	Principal Development Timetable for Thameslink Key Output 2 (2011 Iteration)	CA118385-1	15/06/12	1.1				
3	ECML Line of Route GRIP 1 Study – Capacity Modelling and Infrastructure Options	CA128248	10/09/12	6.0				
4	ECML Capacity Options Report to support Access Application Process	N/A	11/09/14	1.3				



Abbreviations	
Acronym	Meaning
DfT	Department for Transport
DTT	Development Timetable
ECML	East Coast Main Line
FOC	Freight Operating Company
GRIP	Governance for Rail Investment Projects
IEP	Intercity Express Programme
IPG	Industry Plan Group
ITSS	Indicative Train Service Specification
L&NE	London and North Eastern
LDHS	Long Distance High Speed
NR	Network Rail
ORR	Office of Rail Regulation
RUS	Route Utilisation Strategy
TLP	Thameslink Programme
TOC	Train Operating Company
TPH	Trains Per Hour
TPR	Train Planning Rules
TSGN	Thameslink, Southern and Great Northern (franchise)
TSS	Train Service Specification
TT	Timetable



TABLE OF CONTENTS

1.	Executive Summary	7
2.	Introduction	9
	2.1. Background	9
	2.2. Report Structure	9
	2.3. Input Assumptions	10
	2.4. Methodology	12
	2.5. Outputs	13
	2.6. Communication	14
3.	Long Distance High Speed Service Patterns	15
	3.1. Capacity over Welwyn Viaduct	15
	3.2. Option 1	16
	3.3. Option 2	24
	3.4. LDHS Findings	29
	3.5. LDHS 7 tph options (Scenario A)	32
4.	Section by section	34
	4.1. King's Cross – Peterborough	34
	4.2. Peterborough – Doncaster	37
	4.3. Doncaster – York	41
	4.4. York – Newcastle	43
	4.5. Newcastle – Edinburgh	49
	4.6. Doncaster – Leeds	51
	4.7. Leeds – York	53
	4.8. Platforming and turnrounds	53
5.	Freight and passenger capacity choices	55
	5.1. London – Doncaster	56
	5.2. Doncaster – York	58
	5.3. York – Newcastle	59
	5.4. Newcastle – Edinburgh	61
	5.5. Doncaster – Leeds	63



6	Other Impacts	64
	6.1. Performance	64
	6.2. Power Supply	65
	6.3. Safety and Operability	65
7	. Conclusions	66
	7.1. Key Findings	66
	7.2. Choices	66
	7.3. Infrastructure	68
	7.4. Performance and other impacts	69
	7.5. Next Steps	69
R	APPENDIX	70

NetworkRail

Group Strategy – Capability Analysis ECML 2020 Capacity - Timetable Assessment Report

1. Executive Summary

Network Rail has produced this report to present in more detail the capacity options presented in the "ECML Capacity Options Report."

In line with the project remit this report focuses on three LDHS service scenarios:

- 7 tph LDHS off-peak: choices around operating a 7 tph service pattern alongside revised TSGN service patterns
- 8 tph LDHS off-peak: choices around operating an 8 tph service pattern along the ECML route, and also the feasibility of operating 2 tph fast London Edinburgh
- 8 tph LDHS peak: choices around operating an 8 tph service pattern alongside the suburban London peak service

These service scenarios have been overlaid onto the ECML 2020 ITSS to produce a high-level set of development timetables.

The key findings within this report can be summarised as follows:-

- An 8th LDHS path can be accommodated on the route, alongside the TSGN off-peak and peak suburban service.
- The full ECML ITSS cannot be accommodated in several locations, particularly between York and Edinburgh.

In addition to the headline findings, a number of choices have been highlighted throughout this report for further consideration

These include:-

- Two timetable options; one based around 20-minute service patterns to key destinations, the other with 30-minute patterns which offers better connectivity
- Options for potential service specification interventions where the ITSS cannot be met (particularly north of York)
- Two fast Edinburgh LDHS paths can be accommodated, noting the impact on the ITSS highlighted above; if these services are not flighted together, this results in LDHS services being overtaken at several locations along the route
- Significant changes to the existing LDHS service structure will trigger the requirement to rewrite the timetable in the Doncaster area
- Changes to the TSGN service structure compared to previous timetable development result in differing options in terms of impact on service structures and journey times
- A full list of choices is presented in section 7.1



The infrastructure interventions being developed through the ECML Connectivity programme have been assumed. This report finds that these interventions are required to deliver the majority of the outputs (see section 7.3 for more details).

A number of the choices will impact on performance along the route, such as the operation of 8 tph and the overtaking of LDHS services. For any option that is taken forward into timetable development, Network Rail will require further work to be carried out on service recovery principles and performance resilience (section 7.4). Further investigation is also required into safety, operability and traction power supply impacts (section 7.5).



2. Introduction

2.1. Background

Network Rail issued a report to the ORR on 11th September 2014 (reference 4) to inform capacity options on the ECML from 2020.

This report considered capacity options based around 7, 8 or 9 London LDHS paths per hour. Choices around these LDHS service levels along the route were highlighted. The aspired service levels were not always achievable without choices around other services on the route. The purpose of this report is to investigate these choices in more detail and provide further detail on what the impact of these choices might be.

This report updates previous ECML Connectivity analysis (7 tph) and also considers 8 tph LDHS services as the most likely short- and medium-term scenario (within the context of the industry-agreed ECML ITSS).

2.2. Report Structure

The structure of this report is as follows:

- Section 2 (this section): Background, assumptions and methodology used in this analysis
- Section 3: This section deals with LDHS service patterns. This analyses potential LDHS service structures and provides some choices around what may be deliverable.
- Section 4: This section overlays the LDHS service structures developed in section 3
 over the entire route and highlights choices around the interaction of LDHS and nonLDHS services. This section is split into geographical sub-sections to focus on the
 choices for each route section.
- Section 5: This section examines some of the choices between passenger and freight capacity in more detail. The logic behind this is explained in section 2.5.
- Appendix A: Sample WTTs of the outputs discussed in sections 3 and 4. The content of these WTTs is discussed in more detail in section 2.5.
- Appendix B: Initial findings of this workstream were presented at an industry working group on 21st November 2014. This section documents the comments received at the working group.



2.3. Input Assumptions

This section highlights input parameters and assumptions for this study.

2.3.1. Service specifications

The service specification used in this study is the ECML 2020 ITSS v1.0 (8.APPENDIX B). Three scenarios based on London LDHS services have been developed to test the capacity on the route.

Service Level	London – based LDHS Specification	Test
7 tph off-peak (Scenario A)	2 x Leeds via Wakefield (IEP) 1 x Leeds via Wakefield or Hambleton (IEP) 2 x Edinburgh (IEP) 1 x Newcastle (IEP) 1 x Sunderland, Bradford or Hull (180/IEP)	To provide baseline
8 tph off-peak (Scenario B)	As 7 tph off-peak plus: 1 x Edinburgh (390)	Feasibility and choices in operating 8 tph pattern Feasibility and choices in operating 2 tph fast Edinburgh services
8 tph PM peak (Scenario C)	2 x Leeds via Wakefield (IEP) 1 x Leeds via Wakefield or Hambleton (IEP) 2 x Edinburgh (IEP) 1 x Edinburgh (390) 1 x Newcastle (IEP) 1 x Lincoln or Hull (IEP)	Feasibility and choices in operating 8 tph alongside London suburban peak services

Table 1: LDHS service scenarios to be tested

The service specification (including rolling stock assumptions) for all other services on the route is taken from the ECML 2020 ITSS v1.0.

In accordance with previous findings from the ECML Connectivity workstream, it is not possible to deliver the current quantum of LDHS services to Sunderland, Bradford and Hull within one standard off-peak path. The solution proposed therefore was to use contra-peak paths and one path in each peak in addition to an off-peak hourly path for these services to increase the daily quantum of available paths. This work considers a standard hour so this is not directly relevant, but this should be considered when making choices around the daily allocation of available paths.

The scope of this study does not include infrastructure or network trains on the route. These will need to be fully taken into account for future timetable development.

Network Rail

Group Strategy – Capability Analysis ECML 2020 Capacity - Timetable Assessment Report

2.3.2. Source timetables

For LDHS services, no source timetable has been used. For other services, current timings at the entrance and exit points of the study area have been used where possible (where, for example, a service increases from 1 tph to 2 tph in the ITSS, a second path has been added as close to half-hourly from the existing path as possible). The exceptions to this are:

- Freight services. A quantum of freight paths has been tested based on the levels specified in the ITSS
- Trans-Pennine services. Timings from the Northern Hub development timetable have been taken at Leeds, and the services extrapolated onto the ECML at York as required.
- TSGN services. A draft timetable was supplied by Govia to give an indication of the likely Thameslink and London suburban service patterns.

2.3.3. Running times and planning rules

Current Timetable Planning Rules (TPR) 2015 version 4.1 have been used for this work.

For existing rolling stock, current Sectional Running Times (SRTs) have been used. Other SRTs used include:

- IEP and Thameslink (Class 700): SRTs taken from the ECML Connectivity workstream
- Class 390: SRTs developed by Network Rail's Capacity Analysis Team and reviewed by Alliance Rail. This assumes the ability for Class 390s to tilt on the route.
- Class 380: SRTs for Leeds Edinburgh trans-Pennine services were supplied by Network Rail's Capacity Analysis Team.
- New infrastructure: Where new infrastructure has been assumed (section 2.3.4), SRTs and TPRs used in scheme development (e.g. ECML Connectivity workstream) have been used

2.3.4. Infrastructure assumptions

The committed end-CP5 infrastructure has been assumed, with the exception of the following ECML Connectivity schemes which have been endorsed for further development:

- Huntingdon Woodwalton 4-tracking. Originally to be tested as part of this study, this scheme has now been endorsed by Programme Board
- Peterborough: Down Slow Fletton Peterborough upgrade
- GN/GE Southern Access: Werrington Junction grade separation
- Doncaster: Platform 0 and east side bi-di



- York: York station North throat upgrade
- Northallerton Newcastle: Freight loops provided at Cowton Eryholme (both directions), south of Ferryhill (Down side) and extension of Up/Down Slow Line from Birtley Junction to Ouston.

2.3.5. Time of day

This analysis considers an off-peak standard hour and a peak standard hour only. Although the capacity challenges are different in morning and evening peaks (for example, available capacity between Huntingdon and Peterborough), there is normally a higher level of LDHS service in the evening peak. In the morning, the level of LDHS service is generally reduced (due to the length of some of the train runs from the north of England and Scotland meaning it is not possible to provide early arrivals) with additional suburban services included. In the evening peak, the full LDHS service operates alongside the suburban service. As the purpose of this work is to inform choices around the LDHS services, the evening peak was therefore considered.

2.4. Methodology

This work builds upon previous analysis conducted on the ECML (references 1-3). The 7 tph service specification described in section 2.3.1 is the same as that used for the ECML Connectivity workstream. The 8 tph off-peak specification builds upon this, adding one additional LDHS path. The 8 tph peak specification is a variant of the off-peak specification, with additional suburban TSGN services on the southern end of the route. The specifications are therefore designed to be iteratively developed rather than completely independent from each other.

The capacity and constraints on the southern end of the route are well-known from previous analysis. The first steps were therefore to compare the provided Govia TSGN timetable to that developed for ECML Connectivity. It is acknowledged that the timetable provided by Govia is in a draft format; further work is required to develop this into an operable timetable. The impact of changes to the TSGN timetable on the ECML Connectivity timetable provided the 7 tph baseline for this study.

The next step was to identify capacity over the Welwyn Viaduct alongside the TSGN paths in order to develop the 8 tph timetable structure (extrapolating to/from London King's Cross and Peterborough as needed). The resulting LDHS service structure was then analysed and the advantages and disadvantages considered. Where this LDHS structure was unsuitable (or sub-optimal), amendments to the TSGN service pattern were investigated and the choices between LDHS and Thameslink services considered.

As part of this study, the presentation times at the Thameslink core were kept fixed and any changes carried out on the ECML leg of the train; this was to ensure compatibility of the



LDHS service alongside the wider Thameslink area. However, it may be that as part of the continuous timetable development process, any changes to the Thameslink services may be iteratively removed by amendment to the core pattern to produce a compliant LDHS and TSGN timetable.

The process followed in this study can therefore be summarised as:

- 1. Analyse and comment on amendments to TSGN service pattern compared with previous work
- 2. Consider impact of 1. on ECML Connectivity LDHS paths to produce 7 tph baseline
- 3. Consider available capacity over Welwyn Viaduct and produce skeleton of LDHS paths
- 4. Investigate whether the paths identified in 3. are available in both the off-peak and peak and what amendments need to be made to take into account peak suburban services
- 5. Develop these paths into 'whole route' LDHS paths
- 6. Overlay other paths in the ECML ITSS onto the paths developed in step 5. Consider the choices in terms of service specification, connectivity and journey times etc. which are acknowledged as part of the development process
- 7. Consider the overall timetable structure and output and repeat steps 3-6 as required

2.5. Outputs

The main outputs provided here are the findings presented in this report and supporting Working Timetables (WTTs).

The WTTs provided (8.APPENDIX D) are for information purposes only, to inform further economic appraisal and illustrate some of the choices. They do not represent Network Rail's view of a viable timetable nor do they infer any assumptions about access rights.

The purpose of this study is to provide information around choices for potential LDHS service structures. The supplied WTTs therefore do not contain every train listed in the ITSS. Where there is limited or no capacity impact of the choices being developed here, or where findings have not changed based upon the previous analysis (such as the Connectivity workstream), some services have not been included in the output in order to focus on the LDHS choices. The findings of the previous analysis still stand and the ECML Connectivity reports (for example, reference 2 and 3) should be consulted for more detail.

In most sections of the route, there are detailed choices to be made around the balance of passenger and freight capacity. To highlight these in the WTTs would require the choice to be resolved in order to demonstrate one particular solution.



The supplied WTTs only contain passenger services. Detailed freight commentary on what paths are achievable has been provided, including:

- maximum trailing loads,
- journey times
- infrastructure and service specification choices

2.6. Communication

Network Rail has maintained regular dialogue with the ORR and wider Industry through all stages of the ECML 2020 work. The remit for this work has been informed by discussions with the ORR and has been shared with Industry stakeholders.

On 21st November 2014, a formal Industry session was held in York to discuss the key findings, choices and impacts that are contained in this report. The session was well attended and Network Rail are grateful for the Industry participation and input. The notes of this discussion are included as APPENDIX A.



3. Long Distance High Speed Service Patterns

This section considers how the service patterns to be tested can be developed into a LDHS service structure, how they are constrained on the southern end of the route and the resulting impact. Section 4 considers the choices around the development of the resulting service structure on the whole route, section-by-section.

3.1. Capacity over Welwyn Viaduct

As discussed in section 2.3.2, previous analysis (References 1-3) has highlighted that the LDHS service structure is constrained primarily over Welwyn Viaduct and the 2- and 3-track sections between Peterborough and Huntingdon. Since completion of the DTT 2011 for Thameslink Key Output 2 (Reference 2), the TSGN franchise award has taken place. This section will consider available capacity for LDHS services alongside the supplied timetable.

Table 2 shows a comparison between Down direction paths for the four core Thameslink paths for DTT 2011 and the TSGN franchise timetable.

	DTT 2011				TSGN Franchise Timetable			ole
Path	То	Finsbury	Woolmer	Holme	То	Finsbury	Woolmer	Holme
		Park	Green	Jn		Park	Green	Jn
1	Cambridge	11.09 ½	11/23	-	Peterboro'	11.06	11/20	12/07 ½
2	Peterboro'	11.24 ½	11/38	12/23 ½	Cambridge	11.24	11/37 ½	-
3	Cambridge	11.39 ½	11/53	-	Peterboro'	11.36	11/50	12/37 ½
4	Peterboro'	11.54 ½	12/08	12/53 ½	Cambridge	11.54	12/07 ½	-

Table 2: Down Direction TSGN Paths

There are two key differences between DTT 2011 and the TSGN franchise timetable:

- Services are based on a 12/18 minute pattern in the TSGN franchise timetable rather than an even 15 minute interval in DTT 2011
- Cambridge and Peterborough paths are rotated by approximately 15 minutes

Table 3 shows the equivalent path comparison for the Up direction. Although the 15-minute interval is preserved, the paths from Cambridge and Peterborough have been swapped by 15 minutes.



	DTT 2011			TS	GN Franchis	se Timetab	le	
Path	From	Peterboro'	Woolmer Green	Finsbury Park	From	Peterboro'	Woolmer Green	Finsbury Park
1	Cambridge	-	10/54 ½	11.08 ½	Peterboro'	10.01	10/53	11.07 ½
2	Peterboro'	10.17	11/08 ½	11.23	Cambridge	-	11/07 ½	11.22
3	Cambridge	-	11/24 ½	11.38 ½	Peterboro'	10.31	11/23	11.37 ½
4	Peterboro'	10.47	11/38 ½	11.53	Cambridge	-	11/37 ½	11.52

Table 3: Up Direction TSGN Paths

The impact of these changes is that the paths previously considered need to be revised due to the different TSGN timetable structure.

3.2. Option 1 3.2.1. Down direction

The 8 tph off-peak service (Scenario B) will be built up first, before any changes required for the peak service (Scenario C) and differences for the 7 tph service (Scenario A) will be considered.

Extrapolating available paths at Woolmer Green Junction towards King's Cross leads to the following off-peak timetable structure:

Path	King's Cross	Finsbury Park	Woolmer Green Jn
LDHS	11.00	11/03 ½	11/15
TSGN Horsham - Peterborough		11.06	11/20
LDHS	11.08	11/11 ½	11/23
LDHS	11.11	11/14 ½	11/26
TSGN King's Cross – Kings Lynn	11.14	11/17 ½	11/30 ½
LDHS	11.19	11/22 ½	11/34
TSGN Brighton - Cambridge		11.24	11/37 ½
TSGN Tatt. Corner - Cambridge		11.18 (SL)	11/42
LDHS	11.30	11/33 ½	11/45
TSGN Horsham - Peterborough		11.36	11/50
LDHS	11.38	11/41 ½	11/53
LDHS	11.41	11/44 ½	11/56
TSGN King's Cross – Kings Lynn	11.44	11/47 ½	12/00 ½
LDHS	11.49	11/52 ½	12/04
TSGN Brighton - Cambridge		11.54	12/07 ½
TSGN Tatt. Corner - Cambridge		11.48 (SL)	12/12

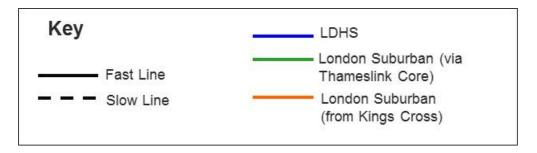
Table 4: Option 1 Down direction off-peak paths



This structure is fundamentally different to both the current timetable and DTT 2011. Currently, there is an xx.00 fast service flighted with an xx.03 stopping service to maximise capacity use. The 12/18 split on the core TSGN services prevents this, as the xx.03 LDHS service would conflict with the Peterborough TSGN service. Instead of flighting services, this leads to an LDHS timetable pattern with services more evenly spread throughout the hour.

The timetable pattern between London and Peterborough is shown in Figure 1.

Key for timetable graphs:





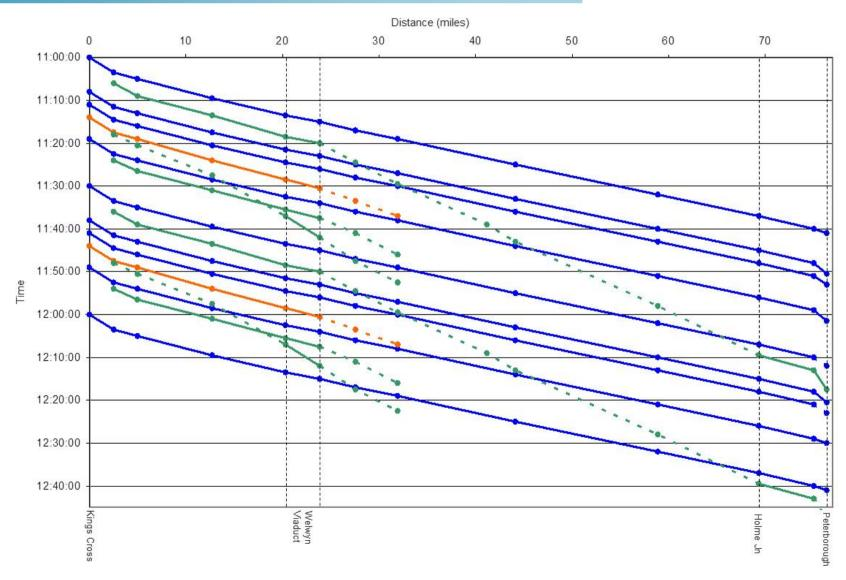


Figure 1: Down direction off-peak Option 1 standard hour



The advantage of this timetable structure is that an even interval 3 tph service could be introduced with the use of public/working timetable differentials. This would lead to departures to Scotland and the North East of xx.18, xx.38 and xx.58. To preserve an xx.00 Scotland departure, this would result in a loss of the exact 20-minute interval, leading to a pattern of xx.00, xx.19 and xx.38.

A pattern of Leeds departures could then use xx.11, xx.30 and xx.49 (or xx.09, xx.29 and xx.49 with public/working timetable differentials). The two 'spare' slots could then use xx.08 and xx.41 as required.

If the fast York, Newcastle & Edinburgh service departs at xx.00, the faster 390 tilting service must run in the xx.38 slot to avoid overtaking the xx.00 en route. The slower stopping service therefore runs at xx.19.

The Leeds services typically run 8-11 minutes in front of the next Scotland service. This leads to a constraint where they can typically only call at one or two intermediate stations south of Doncaster before being caught up by a Scotland train. There is an opportunity to be overtaken at Grantham (Down direction), Newark (Up direction) and Retford (both directions). However, this will lead to a journey time penalty of at least five minutes in the Leeds trains, which would not be conducive to achieving a desired sub 2-hour journey time, as well as posing a performance risk.

The alternative is a loss of connectivity along the Peterborough – Doncaster corridor, with trains unable to call at, for example, all of Peterborough, Grantham, Newark and Retford as today. This will make some journey opportunities much more difficult.

It should be noted that the timetable structure presented here does not have franchised services calling at Retford. To provide the call in franchised services would require swapping of intermediate calls, leading to loss of an even service interval for some stations and potential journey time extensions for following services (Retford calls use additional capacity due to the longer time taken to call because of the infrastructure layout).

Due to the restricted number of station calls which are achievable between London and Doncaster, it has not been possible to accommodate LDHS calls at Stevenage. This is discussed in more detail in section 3.4.4.

CHOICE: Within timetable Option 1, it is not possible to maintain current connectivity between Peterborough and Doncaster without overtaking other services, resulting in extended journey times to Leeds and a performance risk



Departure	Destination	Calling pattern	
xx.00	Edinburgh	York, Newcastle	
xx.08	Hull, Sunderland, Bradford etc.	Retford, Doncaster, York (as required)	
xx.11	Leeds	Peterborough, Newark, Doncaster, Wakefield	
xx.19	Edinburgh	Peterborough, Grantham, Doncaster, York, Northallerton, Darlington, Durham, Newcastle, Berwick	
xx.30	Leeds	Peterborough, Wakefield	
xx.38	Edinburgh	Newcastle	
xx.41	York/Newcastle	Peterborough, Newark, Doncaster, York, TBC	
xx.49	Leeds	Grantham, Doncaster, Leeds	

Table 5: Option 1 Down direction service structure

This service structure (Table 5) provides a 20-minute service interval to Leeds and Edinburgh and a reasonable spread of calls at intermediate destinations. However, it is not possible to maintain current connectivity between all stations, particularly those between Peterborough and Doncaster.

3.2.2. Up direction

In the Up direction, the changes in timings to TSGN Peterborough trains in comparison to DTT 2011 make it more difficult to find paths that align on the Welwyn Viaduct and between Peterborough and Huntingdon. The optimal timetable pattern for LDHS cannot be used as this would be flighted together too much – meaning that the 20 minute pattern in the Down direction cannot be reproduced. Similar to the Down direction, the end result is paths which are moved to fit within the 20 minute cycle, giving three arrivals in the first half of the hour and five in the second half.

Origin	Arrival
York / Newcastle	11.08
Leeds	11.17
Edinburgh (slower service)	11.29
Leeds	11.36
Edinburgh	11.39
Sunderland, Hull, Bradford etc.	11.47
Edinburgh (tilting service)	11.50
Leeds	11.59

Table 6: Arrival times at King's Cross (Option 1 Up direction)

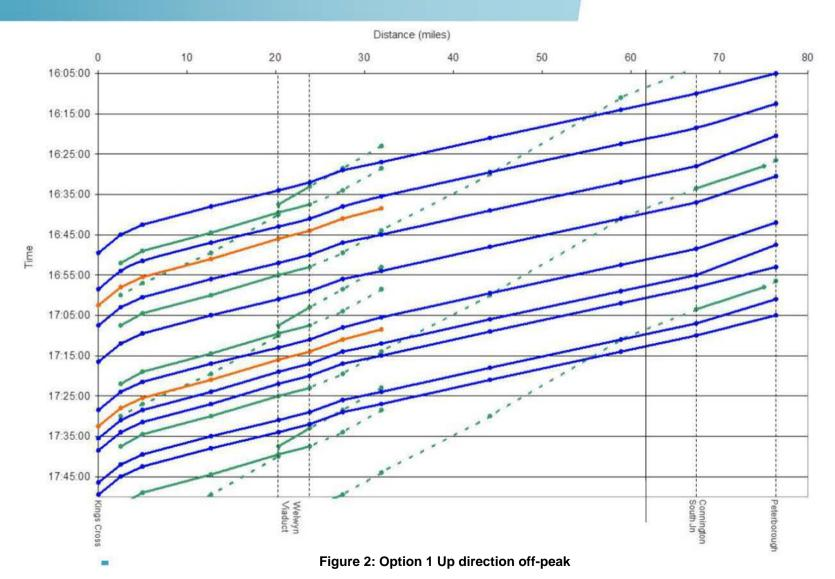


Note that although the Leeds services run in a 20 minute pattern, this is harder to achieve for the Edinburgh services due to the difference in speeds. In practice, the two fast trains are half-hourly at Edinburgh and (combined with other services) a 20 minute pattern is provided from York southwards.

Calling patterns and choices are identical to those shown for the Down direction (section 3.2.1).

Figure 2 shows the limited opportunities for aligning paths over Welwyn Viaduct and south of Peterborough.







3.2.3. Peak timetable (Scenario C)

The key specification change for the peak is the addition of two TSGN King's Cross – Peterborough services. These services were not in a compliant path in the supplied TSGN timetable, so a new path has been found for these services close to the original timings.

Path	Off-peak departure	Peak departure
Edinburgh	xx.00	xx.00
Hull, Sunderland, Bradford etc.	xx.08	-
Leeds	xx.11	xx.07
Peterborough	-	xx.10
Kings Lynn	xx.14	xx.13
Lincoln / Hull	-	xx.17
Edinburgh	xx.19	xx.20
Leeds	xx.30	xx.30
Edinburgh	xx.38	xx.37
Peterborough	-	xx.40
York/Newcastle	xx.41	xx.47
Kings Lynn	xx.44	xx.43
Leeds	xx.49	xx.50

Table 7: Peak Option 1 changes

Table 7 shows the difference in departure times between the peak and off-peak service structures. The main change is a moving of LDHS paths to accommodate the TSGN peak Peterborough services. These additional services are constrained by the section between Huntingdon and Peterborough and the interactions between themselves and the TSGN Peterborough services from the Thameslink core.

The peak LDHS timings north of Doncaster are very similar to the off-peak and therefore the findings from the off-peak apply equally to the peak.

It should also be noted that, in the TSGN draft peak timetable, the Tattenham Corner – Cambridge service runs on the Fast Line between Finsbury Park and Welwyn Garden City. This is not possible and it must run on the Slow Line (per the off-peak and the DTT 2011 timetable) with pathing time or additional calls as appropriate. Otherwise, the level of Fast Line service is increased to 20 tph (as each train effectively uses two Fast Line paths), and significant journey time extensions and timetable restructuring is required to accommodate this. Running this service on the Fast Line would also present a performance risk due to trains slowing to cross for the call at Welwyn Garden City and being caught by a following



Fast Line train.

3.3. Option 2

As discussed in section 3.2, the Option 1 LDHS pattern contains compromises which results in a slightly sub-optimal service pattern in terms of connectivity. Option 2 attempts to find a solution to resolve the connectivity issue.

3.3.1. Down direction

Connectivity can be improved by adjusting the timetable to provide an xx.03 and xx.33 path, allowing better flighting of LDHS services.

This requires two minutes pathing time in the TSGN Peterborough trains (effectively putting them back onto an even 15-minute pattern) and an additional 3 minutes in the Huntingdon area (due to conflicts caused by the swapping of the Cambridge and Peterborough patterns). Table 8 shows the off-peak structure created by making these changes to the TSGN services.

Path	King's Cross	Finsbury Park	Woolmer Green Jn
LDHS	11.00	11/03 ½	11/15
LDHS	11.03	11/06 ½	11/18
TSGN Horsham - Peterborough		11.08	11/22
LDHS	11.10	11/13 ½	11/25
LDHS	11.13	11/16 ½	11/28
TSGN King's Cross – Kings Lynn	11.16	11/19 ½	11/32 ½
TSGN Brighton – Cambridge		11.24	11/37 ½
TSGN Tatt. Corner - Cambridge		11.18	11/42
LDHS	11.30	11/33 ½	11/45
LDHS	11.33	11/36 ½	11/48
TSGN Horsham - Peterborough		11.38	11/52
LDHS	11.40	11/43 ½	11/55
LDHS	11.43	11/46 ½	11/58
TSGN King's Cross – Kings Lynn	11.46	11/49 ½	12/02 ½
TSGN Brighton – Cambridge		11.54	12/07 ½
TSGN Tatt. Corner - Cambridge		11.48	12/12

Table 8: Option 2 Down direction off-peak paths

Comparison between Options 1 and 2 shows that the largest gap between consecutive LDHS services has increased from 11 minutes to 17 minutes. This will allow at least one additional call to be added in to the 11.13 and 11.43 paths to improve Peterborough –



Doncaster connectivity.

The starting point has been to make the xx.00 and xx.30 the fast Edinburgh services. Whilst there is no requirement for these to be half-hourly, these two paths have the largest gaps in front of them which will avoid them being slowed down following a stopping train or introducing additional overtaking moves.

The Leeds services have been added at xx.03 and xx.33 in order to provide a reasonably fast service to Leeds.

The disadvantage of this option is that although it provides 3 tph to Leeds and Newcastle/Edinburgh, it is not on an even interval. This is not such an issue for Edinburgh (as the purpose of the stopping train is to provide connectivity between intermediate stations and Newcastle/Scotland not for through London – Scotland journeys) and although less optimal for Leeds, the third path has been used to provide connectivity between Peterborough, Grantham and Newark, and between these stations and Leeds. A Retford call could be added to the xx.43 Leeds service to maximise connectivity, but this would require the train to be overtaken at Retford by the following Edinburgh train.

Calls at intermediate stations such as Newark are not as well spread as Option 1, but connectivity between stations is improved. Stevenage calls have not been accommodated as in Option 1; further information is given in section 3.4.4.

Departure	Destination	Calling pattern	
xx.00	Edinburgh	York, Newcastle	
xx.03	Leeds	Peterborough, Retford, Doncaster, Wakefield	
xx.10	Hull, Sunderland, Bradford etc.	Grantham, Doncaster, York (as required)	
xx.13	Edinburgh	Peterborough, Doncaster, York, Northallerton, Darlington, Durham, Newcastle, Berwick	
xx.30	Edinburgh	Newcastle	
xx.33	Leeds	Peterborough, Newark, Doncaster	
xx.40	York/Newcastle	Peterborough, Doncaster, York, TBC	
xx.43	Leeds	Peterborough, Grantham, Newark, Doncaster, Wakefield	

Table 9: Option 2 Down direction off-peak service structure



3.3.2. Up direction

In the Up direction, pathing time for TSGN services is not required. Calling patterns for LDHS services are the same as the Down direction, and the arrival times at London are shown in Table 10.

Origin	Arrival
Leeds (slower service)	xx.03
Leeds	xx.06
Sunderland, Hull, Bradford etc.	xx.09
York / Newcastle	xx.16
Leeds	xx.33
Edinburgh (slower service)	xx.36
Edinburgh	xx.39
Edinburgh (tilting)	xx.46

Table 10: Arrival times at King's Cross (Option 2 Up direction)

The three Edinburgh services arrive at London quite close together. This is due to the speed differential meaning they are much more equally spaced at origin (depending on the precise stopping pattern implemented).

Figure 3 illustrates the difference in Up direction structure between Option 1 (Figure 2) and Option 2. As there is not a requirement for a 20-minute interval from key destinations, services are more flighted between Peterborough and London. This requires fewer amendments to TSGN services.



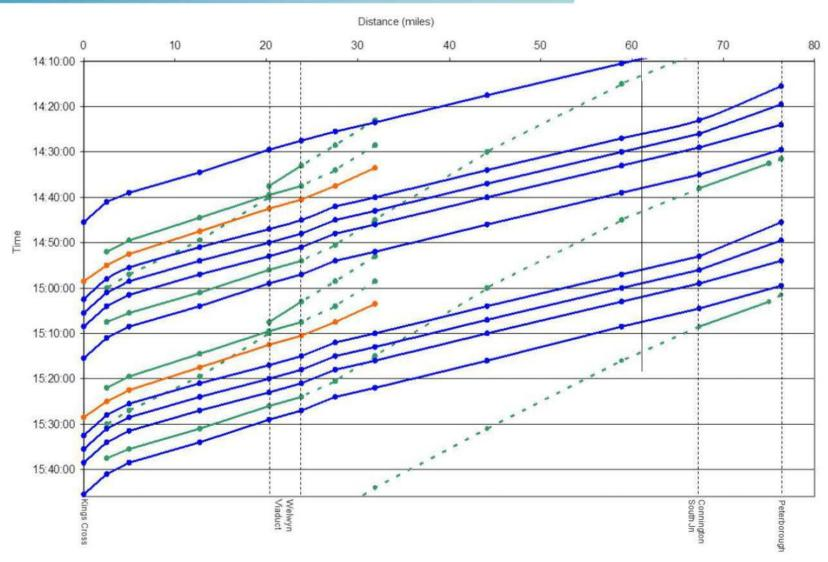


Figure 3: Option 2 Up direction off-peak



3.3.3. Peak timetable (Scenario C)

The peak timetable changes more compared to the off peak than in Option 1 (Table 11).

Path	Off-peak departure	Peak departure
Edinburgh	xx.00	xx.00
Leeds	xx.03	xx.03
Peterborough	-	xx.08
Sunderland / Bradford / Hull etc.	xx.10	
Edinburgh	xx.13	xx.19
Lincoln / Hull	-	xx.16
Kings Lynn	xx.16	xx.11
Edinburgh	xx.30	xx.30
Leeds	xx.33	xx.33
Peterborough	-	xx.38
York/Newcastle	xx.40	xx.46
Leeds	xx.43	xx.49
Kings Lynn	xx.46	xx.41

Table 11: Peak Option 2 changes

These changes are primarily driven by the TSGN King's Cross – Peterborough service. The pattern for this train is that it runs non-stop from London before making its first call at Sandy or Biggleswade. It therefore must run fast enough for it to overtake the Thameslink Core – Peterborough train before calling on the Slow line and running ahead of the Thameslink train to Peterborough. A better calling pattern for LDHS in the peak would result if the King's Cross train ran later; this however would conflict with the Thameslink Core train and there would not be an available path over the 2-track section between Huntingdon and Peterborough.

The changes to stopping patterns required to accommodate this would mean that the exit times from the Doncaster 2-track section would be similar for the off-peak and the findings from the off-peak timetables also apply here.

The comments noted in section 3.2.3 for the Tattenham Corner – Cambridge service needing to be routed on the Slow Lines south of Welwyn Garden City also apply here.



3.4. LDHS Findings

This section summarises the key findings for LDHS service patterns. Section 4 explores the interactions of these service patterns with other services on the route in more detail.

3.4.1. Service structures

Two timetable structures have been found to be viable; a 20-minute service pattern to key destinations with poorer connectivity or a 30-minute service pattern with better connectivity.

CHOICE: The proposed 8 tph timetable structure can be implemented by providing either a 20-minute or 30-minute timetable service pattern.

3.4.2. 8 tph service pattern

This analysis has found that a viable 8 tph service pattern is possible on the south end of the route. The impact of this service pattern on other services and on performance is considered later in this report in sections 4 and 5. On the south end of the route, there is limited difference between a 7 tph and 8 tph service due to the symmetrical nature of the timetable south of Peterborough driven by the repeating Thameslink service pattern. The performance impact of 8 tph is considered in section 6.1.

3.4.3. Fast Edinburgh service

This analysis has found potential paths for a fast (i.e. tilting Class 390) Edinburgh path within the 8 tph timetable structure. The performance impact and impact on other services is considered later in this report in sections 5, 6 and 7.

In order to provide a better spread of services, the two faster services have been timed to be approximately 20-minutes or half hourly at origin (depending on option). The alternative would be to flight trains closer together, which may be less attractive to passengers and have implications for revenue.

Having two fast trains evenly spaced is a constraint on the timetable structure and must result in services being overtaken en route. Figure 4 shows this for Option 2, where the slower Edinburgh service is overtaken at York by the faster Edinburgh train.

CHOICE: With two fast Edinburgh services, they either need to be flighted closely together or it is necessary to overtake other LDHS services



Key

LDHS

1st service of

following hour

Group Strategy – Capability Analysis ECML 2020 Capacity - Timetable Assessment Report

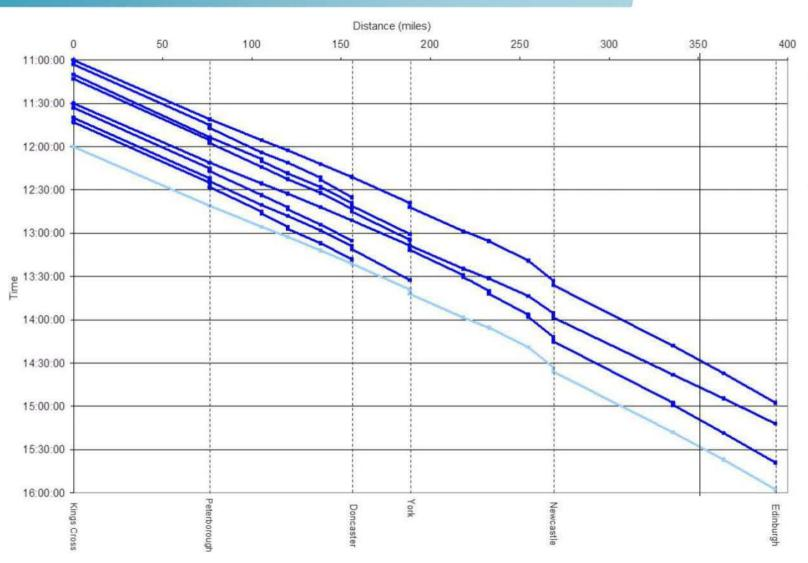


Figure 4: Option 2 timetable extended to Edinburgh



3.4.4. Stevenage

Due to the constrained nature of the timetable, it is difficult to accommodate LDHS Stevenage calls.

In Option 1, the call could be accommodated in several of the services such as the xx.11, xx.19, xx.41 or xx.49 (assuming it is not put in the faster Edinburgh services). However, the limited connectivity between Peterborough and Doncaster has been discussed previously, and the constrained nature of the timetable means that a Stevenage call would likely have to be at the expense of another call in this section (e.g. swapping Stevenage for Peterborough), further limiting connectivity.

In Option 2, the call could only be added into the trains at the end of the flight. It is not possible to add this to the xx.03 and xx.33 trains as this would need these trains to follow the Peterborough trains over the Huntingdon – Peterborough 2-track section; however, to avoid impact on the following flight of trains, this would need to be instead of the Peterborough call. This is not possible as the train would be caught behind the stopping Thameslink train at Peterborough. The call could be added to the xx.13 Edinburgh train, but this would extend journey times for this train and require it to be overtaken at Doncaster rather than York which would have an impact on platform capacity. The call could be added to the xx.43 service, but this would need to be instead of another call between Peterborough – Doncaster, reducing the connectivity which is the main benefit of Option 2.

There is opportunity to accommodate Stevenage calls within the 7 tph timetable structure (section 3.5) due to the better spacing of trains and the more uniform running times (as there are not two fast services half-hourly apart).

CHOICE: Either Stevenage calls are not provided in LDHS services or further changes to calling patterns between Peterborough and Doncaster are required, leading to reduced connectivity and extended journey time for some LDHS services.

3.4.5. Journey times

Table 12 shows approximate journey times for key destinations for Options 1 and 2 compared to today. A journey time reduction is shown for most destinations.

There are not any significant differences between Options 1 and 2. This is because the 'headline' services (e.g. fast Edinburgh trains) have similar-type paths in both. The connectivity in Option 2 is provided by the use of a mix of fast trains and slower trains 'off-pattern' picking up the stops. Therefore, connectivity is better in Option 2 but journey times



are maintained as the faster trains have fewer stops, per Option 1.

Sample Fastest JT	Typical Off- peak Today	Option 1 (20 minute)	Option 2 (30 minute)
Doncaster	Down: 1 hr 34	Down: 1 hr 31	Down: 1 hr 30
	Up: 1 hr 37	Up: 1 hr 31	Up: 1 hr 31
York	Down: 1 hr 51	Down: 1 hr 39	Down: 1 hr 39
	Up: 1 hr 52	Up: 1 hr 44	Up: 1 hr 42
Newcastle	Down: 2 hr 50	Down: 2 hr 26	Down: 2 hr 26
	Up: 2 hr 51	Up: 2 hr 28	Up: 2 hr 28
Edinburgh	Down: 4 hr 22	Down: 3 hr 44	Down: 3 hr 44
	Up: 4 hr 21	Up: 3 hr 44	Up: 3 hr 45
Leeds	Down: 2 hr 11	Down: 1 hr 56	Down: 2 hr 00
	Up: 2 hr 12	Up: 1 hr 59	Up: 2 hr 01

Table 12: Indicative journey times. Option 1 and 2 times include pathing and engineering allowance, but not performance allowance. These numbers are approximations and exact numbers will depend on the final choices decided upon

3.5. LDHS 7 tph options (Scenario A)

Alongside the 8 tph LDHS options discussed in this section, a 7 tph LDHS option was also considered. This option is based on a hybrid of the paths identified for 8 tph Options 1 and 2. One of the key benefits of this option is greater capability to add additional stops to provide connectivity (using the capacity that would otherwise be used for the 8th path). This does require the use of the xx.03 and xx.33 paths to maximise connectivity by flighting of trains, therefore the choices around the TSGN service highlighted as part of Option 2 also apply here (section 3.3).

The service structure and calling patterns identified here are almost identical to those identified for the ECML Connectivity workstream which was developed around a 7 tph



service. For the Down direction, this is shown in Table 13.

Departure	Destination	Calling pattern		
xx.00	Edinburgh	York, Newcastle, Berwick/Dunbar/Alnmouth		
xx.03	Newcastle	Peterborough, Grantham, Newark, Doncaster, York, Northallerton, Darlington, Durham		
xx.10	Hull, Sunderland, Bradford etc.	Grantham, Doncaster, York (as required)		
xx.19	Leeds	Stevenage, Peterborough, Doncaster		
xx.30	Edinburgh	Peterborough, Doncaster, York, Darlington, Durham, Newcastle, Berwick/Dunbar/Alnmouth		
xx.33	Leeds	Peterborough, Grantham, Newark, Retford, Doncaster, Wakefield		
xx.49	Leeds	Peterborough, Doncaster, Wakefield		

Table 13: Sample 7 tph Down direction service structure

As well as the additional connectivity, the 7 tph service level is also likely to have a positive performance impact (section 7.4). However, the disadvantages include the loss of a fast service to Edinburgh and increased journey times to Edinburgh and Newcastle (assuming the 8th path is the fast Edinburgh service tested here).

South of Peterborough, the choices discussed in section 3.1 will be similar for 7 tph and 8 tph. This is because of the symmetrical nature of the timetable on the route meaning that the 7 tph service is equivalent to 8 tph service structure with one path removed.

The better spacing of services and the reduced speed differential (as the xx.30 path is a stopping service rather than a fast non-stop train) means it is possible to accommodate a station call at Stevenage, something it was not possible to do within the 8 tph timetable structure without reducing the level of calls elsewhere.

North of York, the level of London LDHS is likely to be similar between 7 tph and 8 tph options (depending on the exact level of service to Newcastle and Edinburgh in the 8 tph option) meaning that the choices are also likely to be similar. The main difference will therefore be between Peterborough and York in terms of performance and impact on other services.

CHOICE: A 7 tph service pattern can offer better connectivity (and potentially more performance resilience), but means slower journey times and less frequent fast services to Newcastle and Edinburgh



4. Section by section

This section will consider, section by section, the choices around the implementation of the LDHS service structure as discussed in Section 3 and the interaction with the other services using the route.

4.1. King's Cross – Peterborough

Table 14 shows a breakdown of the ITSS for the section of the ECML between King's Cross and Peterborough. Only services that affect the Fast Lines are shown.

	From	То	Timing Load	Trains per hour
LDHS	King's Cross	North	IEP, 390	8 tph
	Horsham (via Thameslink Core)	Peterborough	700	2 tph
London	Tattenham Corner (via Thameslink Core)	Cambridge	700	2 tph
Suburban	Brighton (via Thameslink Core)	Cambridge	700	2 tph
	King's Cross	Kings Lynn	365	2 tph
	King's Cross	Peterborough	365	2 tph (peak only)
Fraight	London	Doncaster/ Wakefield/ Selby	Class 4, 1800t	1 tph (off peak only)
Freight	London	Doncaster	Class 6, 1800t (electric) or 2600t (diesel)	2 hourly (off peak only)

Table 14: ITSS for the section of the route King's Cross – Peterborough (services affecting fast lines only)

4.1.1. LDHS service structure

Both LDHS timetable options, as discussed in sections 3.2 and 3.3 are developed around the available paths over Welwyn viaduct and extrapolated back to give departure times from King's Cross, and forward to determine the timetable structure north of Peterborough.

Option 1 – The departure times of the 8 LDHS paths are relatively evenly spread out, with limited flighting. This leads to a potential 20 minute departure to Leeds and Edinburgh.

In the Down direction the xx.08 LDHS departure requires 1½ minutes of pathing time before Peterborough in order to achieve the minimum headway behind a Thameslink service terminating at Peterborough.

In the Up direction the LDHS services in this option don't have an even half hourly pattern.



In order to achieve an approximately 20 minute pattern the LDHS paths have been split such that three arrive in the first half of the hour and five in the second. This makes it easier to accommodate the stopping patterns and service intervals required. Some services have up to 1 minute of pathing time to path trains amongst TSGN Main Line services south of Hitchin.

Option 2 – In this option there is more flighting with the LDHS paths, in both the Up and Down directions. In the Down direction there are four flights of trains (xx.00/xx.03, xx.10/xx.13, xx.30/xx.33 and xx.40/xx.43). In the Up direction the 8 LDHS paths are flighted in two groups of four between Peterborough and King's Cross.

In the Up direction two of the paths have an additional 1 minute of added time south of Welwyn Garden City. This is in order to maintain the headway with the slower Peterborough – Horsham service running in front of them.

In both timetable options, peak and off-peak, no LDHS stop is included at Stevenage. This is discussed in further detail in section 3.4.4.

Peak

As discussed in sections 3.2.3 and 3.3.3 the peak departure times in both options are slightly different from the off peak times.

In both timetable options the LDHS paths in the peak require more pathing time than in the off-peak. Due to the additional King's Cross – Peterborough services in the peak it is necessary to path the LDHS paths between King's Cross and Woolmer Green Jn to ensure that they run the same speed as the Thameslink trains to maintain the headway and achieve the maximum number of paths.

In Option 1 the xx.17 and xx.20 departures and in Option 2 the xx.16 and xx.19 departures also require 1½ minutes of pathing time on approach to Hitchin. This is to provide a sufficient junction margin with the peak King's Cross – Peterborough train which crosses to the Slow Line at Biggleswade ahead of these LDHS services.

4.1.2. Impact of LDHS service structure

It is possible to achieve the full service specification on this section of the route as outlined in the ITSS (Table 14). However, in the peak hours Welwyn Viaduct is at full capacity, when 10 Thameslink services and 8 LDHS services run. In the off-peak with 8 Thameslink and 8 LDHS the viaduct is at high capacity. The performance implications are discussed further in section 6.1.

The level of service south of Peterborough must also be considered in the context of the



ETCS implementation within the same timescales. Any capacity issues and opportunities arising from ETCS should factor in the proposed levels of service highlighted here.

In order to achieve the two different LDHS timetable options some alterations have been made to the Thameslink services.

Option 1 – In the Down direction 2 minutes of additional time is required in the Horsham – Peterborough services in order to achieve a compliant path between LDHS services on the 2-track section between Holme Junction and Fletton Junction. The additional time is added as extended dwell at Huntingdon as opposed to pathing time.

In the Up direction the Peterborough – Horsham service requires 4 minutes of additional time in order to achieve a path on the two track section between Fletton Junction and Connington South Junction. This assumes the 4-tracking between Woodwalton Junction and Huntingdon, without the 4-tracking further additional time (approximately 3 minutes) would be required in the Peterborough – Horsham train.

Option 2 – In order to achieve two LDHS paths flighted together from King's Cross at xx.00 and xx:03 and xx:30 and xx:33, the Horsham – Peterborough services have an extended dwell time at Finsbury Park of 3 minutes to run after the second LDHS path. This option also requires 3 minutes of additional time on approach to Holme Junction in order to avoid conflict on the 2 track section due to the changed timings of the Peterborough trains.

In comparison to Option 1, the Up Peterborough – Horsham services do not require any additional time.

CHOICE: The revised TSGN service structures provided do not align exactly with optimal LDHS paths. Pathing time (and therefore extended journey times) or amendment to the structure of either service group is required.

In both of the timetable options it has been found that the upgrade of the Down Slow line between Fletton Junction and Peterborough is required. This is in order to allow for a LDHS service following a Thameslink train terminating at Peterborough to run behind it on the Down slow line and undertake it.

CHOICE: The Peterborough Down Slow upgrade is required to avoid pathing time in LDHS services and also reduces performance risk in the Peterborough area

In order to turnback at Peterborough the Thameslink services slow on the Down Fast line before crossing over the Up fast line to use Platform 1 or 2. On approach to Peterborough the terminating services also require 2 minutes of engineering time. Upgrading the Down Slow line would allow a following LDHS service to turn off the Fast Line at Fletton Junction and call at Platform 4 via the Slow Line at Peterborough, without the need for additional



time to keep the LDHS behind the terminating Thameslink train. This leads to a pattern of a LDHS service calling at Peterborough following behind terminating Thameslink train.

In one case this pattern is not applied and some pathing time is added into a LDHS service on approach to Peterborough, as mentioned previously in 4.1.1.

Similarly, in the Up direction it has been necessary for some LDHS services calling at Peterborough to use Platform 1 and to run on the Up Slow line to Fletton Junction to avoid conflicts with Thameslink trains using Platform 2 for turnround to London (thereby providing a parallel move).

Two freight paths can be accommodated in this section of the route, joining the ECML at Langley Junction from the Hertford Loop. In order to deliver the second (heavy Class 6) freight path is has been found that 4-tracking between Woodwalton Junction and Huntingdon is necessary.

4.2. Peterborough – Doncaster

	From	То	Timing Load	Trains per hour
LDHS	London	North	IEP, 390	8 tph
Interurban Norwich (ECML between Peterborough and Grantham)		Liverpool	158	1 tph
	Peterborough	Spalding/ Lincoln	156	1 tph
Local	Leicester	Lincoln (over Newark Flat Crossing)	156	1 tph
	Nottingham	Lincoln (over Newark Flat Crossing)	156	1 tph
	London	Doncaster/ Selby/ Wakefield/ Stourton (via GN/GE Joint Line)	Class 4, 1800t	1 tph
Freight	London	Doncaster	Either Class 6, 1800t (electric via Grantham) Or Class 6, 2600t (diesel via GN/GE Joint Line)	2 hourly
	West Midlands	Immingham	Class 6, 2200t (Eastbound) Class 6, 3000t (Westbound)	1 tph

Table 15: ITSS Peterborough - Doncaster



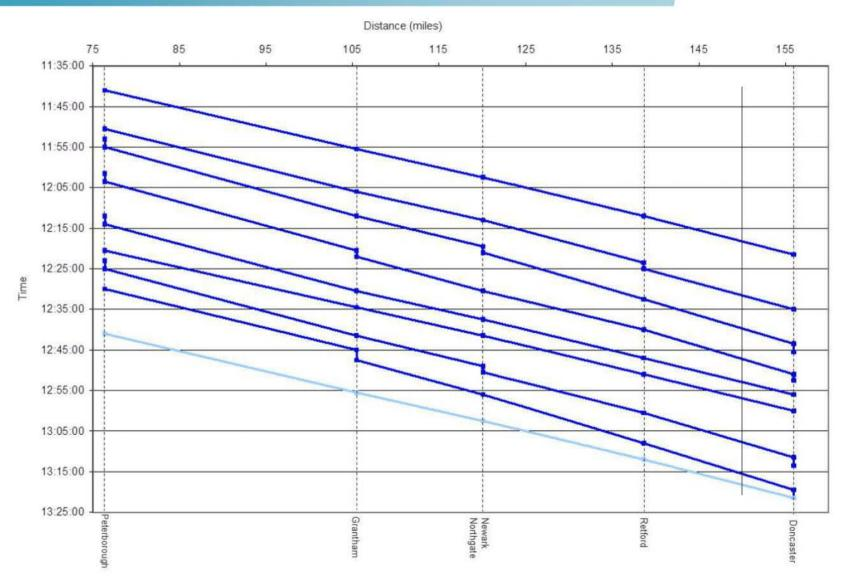
4.2.1. LDHS service structure


The stopping patterns of the LDHS services in this section of the route are dictated by the LDHS service structure, as discussed in section 3.

Figure 5 illustrates this for Option 1. In this option, the lack of flighting of LDHS services can be seen, which necessitates flighting of stops in consecutive services (e.g. first service calls at Retford, second at Newark and third at Grantham) limiting connectivity. The lack of spare capacity for pathing freight services with this stopping pattern can be seen.

NetworkRail

Group Strategy – Capability Analysis ECML 2020 Capacity - Timetable Assessment Report





LDHS

Key

Figure 5: Peterborough - Doncaster stopping patterns (Option 1 shown)



4.2.2. Impact of LDHS

It is possible to accommodate two freight paths from Peterborough to Werrington Junction, where they join the GN/GE Joint Line. It is not possible to accommodate the electric class 6 freight path *via* Grantham on the main line alongside the 8 LDHS paths. Reduction to 7 LDHS paths over this section would provide additional capacity which may enable this service, as would altering calling patterns to maximise potential freight capacity (which would negatively impact connectivity and potentially journey times). Class 4 paths run via the Main Line today, however they typically utilise additional capacity offered when a LDHS terminates at Newark.

The Norwich – Liverpool interurban service runs on the ECML between Grantham and Peterborough between the LDHS paths. Altering the LDHS paths has resulted in conflicts between the LDHS and this service; the Up direction is particularly difficult as this service makes crossing moves at both Grantham and Peterborough. For both timetable options paths have been found between Peterborough and Grantham in both directions, but these are at slightly differing timings to current paths to take into account the changed LDHS patterns. These are as follows.

Option 1 – The Down train departs Peterborough at approximately the same time as current, but requires 2½ minutes pathing time on the Slow Line approaching Stoke Junction in order to achieve its path to Grantham. The departure time of the Up direction train from Grantham depends on the time of the Down train at Grantham due to the single lead to Nottingham Branch Junction. The later arrival time of the Down train therefore causes the Up train to depart later, at xx.14 ½. The arrival time of the Up train at Peterborough is then also approximately 4 minutes later than current. The margin in this timetable at Peterborough is ½ minute short of the compliant margin between the two Up LDHS services arriving at Peterborough as this path arrives in the middle of a flight of LDHS services.

Option 2 – In the Down direction the path is approximately the same as current. In the Up direction 6½ minutes of pathing time is required between Grantham and Peterborough to achieve the necessary junction margins and capacity over Stoke summit.

Altering the timings of this service further and/ or using a higher-performing rolling stock for this service could achieve a better path on the ECML. 100mph or 110mph rolling stock with a better ability to maintain speed up the gradients around Stoke Summit would provide a benefit.

A possible option to improve the path is for the Down Norwich – Liverpool service to depart Norwich later. The timetable at Ely North Junction is required to be altered due to F2N and



TSGN service changes, and this train has a large dwell time at Nottingham above that required for splitting/joining as well as additional pathing time. Therefore, moving the train later could absorb some of this excess time and provide a better path on the ECML (and better journey times). Similarly it may be possible for the Up direction train to depart earlier from Nottingham, reducing the dwell there and removing pathing, and achieving an earlier path on the ECML. This would change the single lead junction conflict to the other way around – the Down train following the Up train. Initial analysis on the Options here suggests that there are gaps large enough between the LDHS services at these times to achieve this.

CHOICE: Changes are required to the Liverpool – Norwich service if the LDHS paths are changed. This may take the form of changing the timings of these trains between Norwich and Nottingham, or providing higher performing rolling stock.

At Newark flat crossing there is capacity for 3 Nottingham – Lincoln paths per hour. In both LDHS timetable options, one path is broadly the same as current, another approximately 30 minutes from the current and the third in between the two. This would deliver the ITSS specification of two passenger and one freight service over the flat crossing. In most cases, the crossing moves are on minimum margins; the performance risk of increasing services on both routes over the flat crossing are discussed in section 6.1.

In Option 1 these paths are achieved with minimal alterations to the LDHS paths, but in Option 2 one of the Up Leeds trains requires 4 minutes of pathing time south of Newark to accommodate the third path at Newark flat crossing.

CHOICE: In timetable Option 2 a 3rd path across Newark Flat Crossing is achievable if pathing time (and hence extended journey time) is added to one of the Up Leeds trains.

4.3. Doncaster - York

	From	То	Timing Load	Trains per hour
LDHS	London	North	IEP, 390	5 tph
LDNS	Reading	Newcastle	221	1 tph
Local	Sheffield	Hull	319	1 tph
Freight	London	Selby	Class 4, 1800t	1 tph
Freignt	London	Millerhill	Class 4, 1800t	1tph

Table 16: ITSS Doncaster - York



4.3.1. LDHS

North of Doncaster, the peak timetables produced for both options have similar timings and service structures to the off-peak timetables. Therefore all findings north of Doncaster are based on the off-peak timetables but the findings are applicable to both peak and off-peak service structures. Services have not been tested alongside 'local' peaks where these do not overlap with the London peak (e.g. at Doncaster or Newcastle).

4.3.2. Impact on other services

In both timetable options the timings of the new LDHS paths do not align with the timings of the other services at Doncaster station. These services, particularly those crossing the ECML at Doncaster, are timed around the LDHS paths. As the timings of LDHS paths fundamentally change, this will present an opportunity to rewrite the Doncaster area timetable (including taking advantage of ECML Connectivity infrastructure). For example, the path of the Reading – Newcastle cross-country service could be significantly improved by the removal of pathing time approaching Doncaster.

CHOICE: Significant changes to the LDHS service structure will require a timetable rewrite for local and interurban services in the Doncaster area.

It should also be noted that Doncaster represents a crucial node for infrastructure and network trains. These requirements (alongside those with the proposed new IEP depot at Doncaster) should be fully captured in any timetable rewrite.

Not all of the other services outlined in the ITSS for the Doncaster area are included in the timetable attached in the appendix, however previous studies (references 1-3) have shown that there is sufficient capacity alongside the 8 LDHS paths to accommodate all the services.

It is possible to achieve the required passenger and freight specification in the section of the route between Doncaster and York without any other significant issue. The capacity constraint is in the speed differential between passenger and freight paths (which have been achieved per the ITSS); the remaining freight and passenger services running part of the route can be accommodated alongside these core paths.

The Reading – Newcastle cross-country service joining the ECML at Doncaster can be accommodated without addition of extra time. This path has been included in its current position (with removal of pathing time where possible); however, the ECML 2020 timetable may prove a catalyst to find a better path alongside planned changes elsewhere on its route (such as Birmingham, Derby and Sheffield).



Option 1 – In the Down direction the Reading – Newcastle service arrives at Doncaster in the same timings as current. Its dwell time at Doncaster has been extended by 5 minutes to depart at xx:24 ½ behind the xx.00 LDHS departure from King's Cross. This means that it arrives later at York, however there is currently an extended dwell at York that can absorb the late arrival and hence the timings north of York do not need to be changed.

In the Up direction the Newcastle – Reading service runs in the same path as currently.

Option 2 – In the Down direction the Reading – Newcastle service is able to arrive and depart Doncaster 3 minutes earlier than in the current timetable. This is possible by removing some of the pathing time before arrival at Doncaster in the current timetable. This train then runs to York in between the xx.40 and xx.00 LDHS services. At York this service is required to be overtaken, therefore the extended dwell time in the current timetable is still necessary.

In the Up direction it is necessary for the Newcastle – Reading service to depart Newcastle, and arrive at Doncaster earlier to avoid conflict with the Leeds – King's Cross service arriving Doncaster at xx.55. This gives a longer journey time by approximately 3 minutes.

4.4. York - Newcastle

	From	То	Timing Load	Trains per hour
	London	Newcastle	IEP	1 tph
LDHS	London	Edinburgh	IEP, 390	3 tph
LDHS	Plymouth	Glasgow	221	1 tph
	Reading	Newcastle	221	1 tph
	Liverpool Edinburgh/ Glas		380	1 tph
Interurban	Liverpool	Newcastle	380	1 tph
	York	Middlesbrough	158	1 tph
	Doncaster	Millerhill	Class 4, 1800t	1 tph
Freight	Drax/ Eggborough	Tyne Dock/ Carlisle	Class 4, 800t (Down) Class 6, 2600t (Up)	1 tph
	Doncaster/ Teesside (via Tursdale Jn)	Scotland	Class 6, 2600t	1 tph

Table 17: ITSS York - Newcastle



4.4.1. LDHS

In both timetable options the slow Edinburgh path is required to be overtaken by the fast Edinburgh (Class 390) service at York due to the speed differential. This requires an extended dwell for the overtaken train at York and causes a possible performance risk (section 6.1).

4.4.2. Impact

There is a very high level of passenger service in the ITSS, as shown in Table 18.

Service Group	Today	Connectivity Workstream	ITSS
London LDHS	2	3	4
Cross-country LDHS	2	2	2
Interurban passenger	1	1	2
Class 4 Freight	Varies, but typically	0 – 1	0 - 1
Class 6 Freight	1-3 paths per hour	1	1 (north of Tursdale)

Table 18: Current and specified services between Northallerton and Newcastle

It has been found that there is insufficient capacity to run the level of both passenger and freight, as given in the ITSS.

There are a number of ways the specification may be reduced to that which is more achievable. One potential way to deliver this is:

- London LDHS. The ITSS shows three trains to/from Edinburgh (two fast, one stopping) and a stopping train to Newcastle. It is proposed the Newcastle train should only run as far as York (the slower Edinburgh and Newcastle trains have similar stopping patterns York Newcastle so there is no impact on connectivity). In practice, this train could be extended to other destinations beyond York which do not run beyond Northallerton (such as Harrogate, Scarborough or Middlesbrough) depending on rolling stock.
- Interurban and cross-country passenger. The specification shows one train via Doncaster and three trains via Leeds (one from the South West and two from Liverpool / Manchester). It is proposed that only three of these services be included. This is in line with the ITSS, where there are options for either a Liverpool train or the South West cross-country train to terminate at Leeds. This gives six passenger trains in total, the same as examined for the Connectivity workstream.
- Freight. Current bulk freight traffic tends to run northbound via Darlington as empty
 Class 4 and loaded Class 6 southbound via the Durham Coast or via the Stillington



branch. Both options have capacity for a Class 4 intermodal train in both directions. Further choices around freight are outlined below.

CHOICE: It is not possible to run the full volume of passenger and freight services indicated in the ITSS. There needs to be a decision between London LDHS, interurban / cross-country and freight services.

For analysis purposes the timetable options highlighted below and attached in the appendix include both of the interurban services from Liverpool to Newcastle and Scotland, and uses the option in the ITSS of terminating the South West – Scotland cross-country service at Leeds. This choice of services has been investigated as the Liverpool services are slower in terms of rolling stock and calling pattern and hence use the most capacity.

Figure 6 illustrates the difference in journey times between non-stop LDHS services (blue) and stopping interurban services (green). The capacity constraints can be seen, as can the potential necessity to overtake services on route; this is with the reduced passenger service quantum discussed above. The difficulty in pathing freight without choices around passenger services can be seen.

NetworkRail

Group Strategy – Capability Analysis ECML 2020 Capacity - Timetable Assessment Report

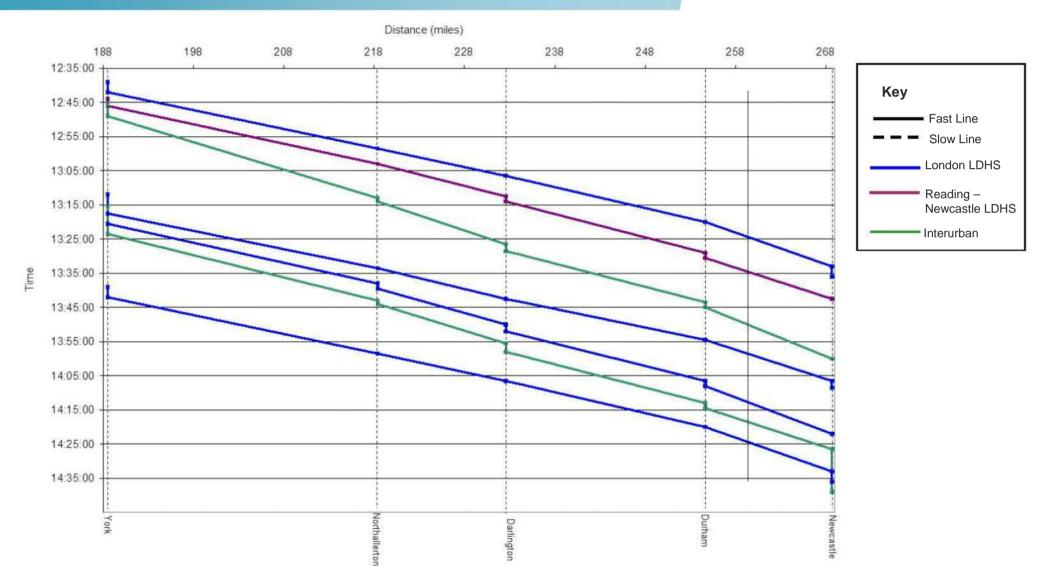


Figure 6: Passenger services York - Newcastle (Option 1 shown)



Option 1 – The Reading – Newcastle service runs in its current path north of York. The Liverpool – Newcastle train is extended from Leeds using the paths indicated in the Northern Hub development timetable. The Liverpool – Glasgow service requires an 8 minute dwell time at York in order to run behind the slow Edinburgh LDHS that has been overtaken at York. The Liverpool – Glasgow train therefore arrives at Newcastle just ahead of the fast Edinburgh IEP train, and as a result must be overtaken at Newcastle giving it another extended dwell time.

In the Up direction the Newcastle – Reading train runs in approximately the same path as currently. The Glasgow – Liverpool service has 3 minutes of pathing time on approach to Skelton Junction, where it waits on the Slow Line to be overtaken by the Edinburgh fast service.

It is necessary for the Newcastle – Liverpool service to be overtaken between Newcastle and York by the Edinburgh 390 service. In this timetable the overtaking move is planned at Darlington, giving this service an extended dwell here.

Option 2 – In the Down direction the Reading – Newcastle service is overtaken at York by the fast Edinburgh train. This service has an extended dwell time at York in the current timetable, therefore this does not cause an increased journey time. However in this option it can depart York 3 minutes earlier than currently, due to the removal of some pathing time before Doncaster, therefore it arrives Newcastle 3 minutes earlier than currently. Both of the Liverpool services fit in between the other LDHS services without any overtaking or extended dwells being necessary. The Liverpool – Glasgow service, however, is caught by the Edinburgh 390 at Newcastle and requires an extended dwell here to be overtaken.

In the Up direction the Reading train departs Newcastle earlier than currently to achieve its path at Doncaster, as discussed in section 4.3. In this option neither of the Liverpool services need to be overtaken in this section of the route. The Glasgow – Liverpool service, however, does require an extended dwell of 7 minutes at York in order to achieve a path in front of the fast Edinburgh IEP train.

The ECML Connectivity scheme at York was found to be important in reducing journey times and providing a performance improvement. In both service options, an interurban service arriving at York from the north is caught by a faster LDHS service and the alterations to Platforms 9-11 will help the train to be platformed more easily and at less of a performance risk.

A potential constraint in this section of the route is achieving crossing moves for Up services calling at Darlington. It has been found that the necessary junction margins are achievable but some alterations are necessary to avoid conflicts, for example addition of



some pathing time and/ or extended dwell times at Darlington. This constraint also presents a potential performance risk as the crossing moves are often achieved on minimum headways and junction margins. Proposals for an Up platform on the Up side of the line would avoid these conflicts.

As mentioned previously, one Class 4 intermodal freight path has been added in each direction. The additional freight infrastructure identified from the ECML Connectivity work is used in order to achieve this path in both of the timetable options. In the Down direction the new loop south of Ferryhill Junction is used and in the Up the additional track between Birtley Junction and Ouston Junction and the loop at East Cowton is necessary.

Northbound, addition of a lighter Class 4 path would be possible with alterations to passenger services, such as holding trains at York to provide better flighting or removing intermediate calls to spread services better. However, addition of the third path (a Class 6 2600t via Stillington) would not be possible alongside the second Class 4 path and without more substantial amendments to passenger services. The alternative is to run two freight paths (one via Darlington and one via Stillington) per the Connectivity workstream, with any other paths routed via the Durham Coast which provides a balance between passenger and freight requirements.

Southbound, it is possible to add a Class 6 2600t via Stillington with some amendments to passenger services as above. It is not possible to add a Class 6 2600t via Darlington without substantial changes to passenger services. As with the northbound direction, this service would require routeing via the Durham Coast (with some infrastructure enabling works if required).

CHOICE: It is not possible to fit the full freight and passenger services alongside each other. Should more substantial changes to passenger services not be the preferred option, the routeing of freight trains should be considered in more detail. This may include infrastructure enabling works, such as those on the Durham Coast route.



4.5. Newcastle - Edinburgh

	From	То	Timing Load	Trains per hour
LDHS	London	Edinburgh	IEP, 390	3 tph
Грио	Plymouth	Glasgow	221	1 tph
Interurban	Liverpool	Edinburgh/ Glasgow	380	1 tph
	Metrocentre	Morpeth	14x/15x	1 tph
Local passenger	Newcastle	Woodhorn	14x/15x	1 tph
Local passellyel	Berwick	Edinburgh	380	2 hourly
	North Berwick	Edinburgh	380	1 tph
	Doncaster	Millerhill	Class 4, 1800t	1 tph
Freight	Doncaster/ Teesside	Scotland	Class 6, 2600t	1 tph

Table 19: ITSS Newcastle - Scotland

4.5.1. LDHS

There is a high level of service compared to today, as shown in Table 20.

Service Group	Today	Connectivity Workstream	ITSS
London LDHS	1 (2 in some hours)	2	3
Cross-country LDHS	1	1	1
Interurban passenger	0 *	0 *	1 **
Class 4 Freight	Varies, but typically	0	1
Class 6 Freight	only 1 path per hour	1	1

Table 20: Current and specified services between Newcastle and Drem. * - Plus one 2-hourly service Edinburgh - Dunbar. ** - Plus one 2-hourly service Edinburgh - Berwick

There is not capacity to run all of the specified services due to the speed mix of services, with tilting LDHS, LDHS, stopping interurban and freight services. One potential way of using available capacity is:

- London LDHS. Two services per hour would allow an increase over today's service
 at a level similar to that tested in the Connectivity workstream. Intermediate calls
 may need to be added to the remaining services to provide connectivity to London.
 The third path could potentially be terminated at Newcastle.
- Cross-country and interurban. Per the section between York and Newcastle, there is



capacity for one path. Should this be the Liverpool service, the ability to run at 110mph would be beneficial between York and Edinburgh (for example if a Class 350 110mph EMU is used rather than the Class 380 100mph EMU assumed here). The Edinburgh – Berwick service is included but the local services between Newcastle and Morpeth should be considered in light of the calling pattern of the Liverpool train.

 Freight. It was agreed at the industry workshop that only one path is required over the whole route, ideally suitable for either a Class 4 or Class 6 train. One additional path is required on the southern end of the route, in order to access the Blyth & Tyne.

A hybrid solution may also be considered; as the Edinburgh – Berwick service is planned to run two-hourly, in the opposite hours additional calls could be provided in London or interurban services for connectivity purposes. It should be noted that due to available gaps between other services, the Edinburgh – Berwick must run close to the interurban service (potentially with duplicated calling patterns) which may also be resolved within a two-hourly solution.

If London LDHS services are to be terminated at Newcastle, it is recommended that further investigation takes place into platform capacity at Newcastle, particularly with additional dwell time in some services for overtaking.

Option 1 – Edinburgh fast and 390 LDHS services are approximately half an hour apart in the Down direction. The 390 service is approximately 10 minutes quicker between Newcastle and Edinburgh. In the Up direction the fast Edinburgh services depart Edinburgh approximately 30 minutes apart, and arrive approximately 20 minutes apart at Newcastle. The third LDHS departs Newcastle flighted with the fast service, providing interchange for intermediate stations.

Option 2 – The two fast LDHS services are approximately 20 minutes apart at Newcastle in the Down direction. The Up services depart Edinburgh approximately 20 minutes apart, although this may be increased to half-hourly if additional calls are added to one service.

4.5.2. Impact

Similarly to the previous section of the route, there are a high number of passenger services in the ITSS. It is not possible to achieve the full level of passenger and freight services together. One potential service level found to be achievable is 4 passenger (2 LDHS, 2 semi-fast including 1 Berwick – Edinburgh) and 1 freight path.

CHOICE: The full specification of passenger and freight services cannot run between Newcastle and Edinburgh. The level of service needs to be reduced.



As discussed in section 4.4, the findings presented here assume the South West - Scotland service terminates at Leeds. The number of services has been further reduced by assuming that the third Edinburgh service terminates at Newcastle. This gives 2 London – Edinburgh services and 1 Leeds – Edinburgh, alongside the local Berwick – Edinburgh service.

As a standard hour timetable is produced a path for the Berwick – Edinburgh service is given. This service is only 2-hourly, however, therefore one option is to produce a 2-hourly timetable pattern, incorporating this local service in one hour and additional calls or services in the opposite hour. The local service includes calls at two potential new stations on the ECML (East Linton and Reston). These calls do not significantly add to the capacity constraints on this section, but may have a potential performance impact under perturbation.

A review of service levels and calling patterns is therefore recommended, including local services around Edinburgh and Newcastle (such as the Newcastle – Morpeth stopping services).

CHOICE: Consideration should be given to connectivity requirements and calling patterns between Newcastle and Edinburgh, with a view to considering a 2-hourly standard pattern.

One full-length freight path has been included. As a Class 4 path, the freight is looped several times between Newcastle and Edinburgh, although the total journey time is at the same level as today. Class 6 journey time would be extended even further, however this could be offset by any spare capacity unlocked by operating a two-hourly timetable pattern.

4.6. Doncaster – Leeds

	From	То	Timing Load	Trains per hour
LDHS	London	Leeds	IEP	3 tph
грпэ	Plymouth	Glasgow Central	221	1 tph
	Doncaster	Leeds	380	1 tph
Local	Sheffield	Leeds	158	1 tph
Local	Sheffield	Adwick	319	1 tph
	Huddersfield	Wakefield	142	1 tph
Erojaht	London	Wakefield/ Stourton	Class 4, 1800t	1 tph
Freight	West Midlands	West Yorkshire	Class 6, 2200t	1 tph

Table 21: ITSS Doncaster - Leeds



4.6.1. LDHS

In Option 1, services in the Down direction are roughly spaced around a 20-minute interval, but with differences due to stopping patterns. In the Up direction, the pattern is more similar to an even 20 minutes.

In Option 2, the two faster Leeds services are approximately half-hourly apart in both directions. The additional Leeds service is inserted in one of the 30-minute gaps.

In both options, at least one service skipping Wakefield Westgate has been considered. This would maintain the current 2 tph at Wakefield whilst providing a faster London – Leeds journey time.

4.6.2. Impact

It is possible to achieve the specification outlined in the ITSS. It is necessary to significantly alter the timings of the Doncaster – Leeds services in order to flight them with the changed LDHS paths.

In Option 1, this is more difficult due to the 20-minute service interval. It is possible to achieve this by taking advantage of the differences in calling pattern leading to a not quite 20-minute interval.

In Option 2, there is capacity to run the Doncaster – Leeds service in the opposite half-hour to the third London path. Note that the third LDHS path being routed via Wakefield will preclude running a second Doncaster – Leeds stopping service without infrastructure intervention.

It has been necessary to slightly alter the path of the Leeds – Sheffield service to fit alongside the LDHS paths. However, it is likely that these services may be altered anyway as part of the increase in Leeds – Sheffield service.



4.7. Leeds - York

	From	То	Timing Load	Trains per hour
LDHS	Plymouth	Glasgow	221	1 tph
	Liverpool	Edinburgh/ Glasgow	380	1 tph
	Liverpool	Newcastle	380	1 tph
Interurban	Manchester Airport	York	380	2 tph
	Blackpool	Scarborough	170	1 tph
	Manchester	Hull	380	2 tph
Local	Leeds	York	319	1 tph
Local	Leeds	Selby	319	1 tph

Table 22: ITSS Leeds - York

The timetable and infrastructure between Leeds and York (via Micklefield) is being considered in detail as part of a separate workstream.

The timings of the Northern Hub trans-Pennine paths have been projected back and forward to York. A broadly 15-minute pattern between Leeds and York has been achieved, although some trains have been adjusted by a few minutes. The key constraint to achieving this is the difference in speed between non-stop trans-Pennine, local stopping and semifast (e.g. Blackpool North – Scarborough) trains. This has been achieved but with additional journey time and some changes to the interval of trains. The potential alterations to the cross-country or trans-Pennine paths (discussed in sections 4.4 and 4.5) reduce the level of service over this section.

These constraints are being considered in more detail as part of the separate workstream.

4.8. Platforming and turnrounds

As part of this analysis, no detailed platforming and turnround exercise at major stations has taken place. This section considers high-level capacity at key stations based upon the service structures presented here. More detailed consideration should be given once a preferred timetable option is developed.

4.8.1. London King's Cross

Within the timescales being considered here, as a result of planned signal renewals and introduction of ETCS, an opportunity has arisen to redesign the approach to King's Cross station. A number of options have been developed and although the design is not yet finalised, all options involve providing additional flexibility through reopening the disused



bore of Gasworks Tunnel and making it easier to access higher numbered platforms. This is particularly useful since, after the introduction of Thameslink, a number of suburban services are diverted away from the mainline station freeing up platform capacity. To use this spare capacity effectively, better access to higher numbered platforms from the Fast Lines is required.

Turnround times associated with IEP trains have not yet been finalised and as such a detailed turnround exercise has not been carried out; however, matching inbound and outbound services for options 1 and 2, a feasible plan can be developed. Assuming the length of turnrounds are similar to today's minimum values, eight platforms are required for LDHS off-peak services (one service per platform per hour) plus one additional platform for the Kings Lynn services.

The options being developed do provide nine useable platforms for Fast Line services and the ability to run 8 tph has been proven as part of the King's Cross Remodelling workstream. There are several potential throat conflicts in both options but this should be within the capability of the infrastructure being designed to accommodate this number:

- Option 1: xx.08 arrival and xx.08 departure, xx.39 arrival and xx.38 departure and xx.50 arrival and xx.49 departure
- Option 2: xx.03 arrival and xx.03 departure and xx.33 arrival and xx.33 departure

4.8.2. Edinburgh Waverley

The impact of platform capacity is dependent on the number of trains to Scotland and extensions beyond Edinburgh (to Inverness and Aberdeen). If three trains per hour terminate (per the ITSS) this is likely to cause a shortage of platforms compared to today. If two trains per hour terminate (section 4.5) this is similar to the maximum platform usage today. Turnrounds from London are feasibly between 40 and 50 minutes depending on the option. Should the trans-Pennine service operate (and terminate at Edinburgh rather than Glasgow) an additional platform is required; turnrounds vary between 30-50 minutes.

A more detailed capacity exercise of the Edinburgh area is recommended to be carried out as part of the Scotland Route Study.

4.8.3. Newcastle

Platform capacity at Newcastle is a potential constraint dependent on the number of terminating trains and overtaking manoeuvres carried out there (section 4.4.2). Once more detail on preferred timetable options and choices are known, a more detailed study should be carried out.



5. Freight and passenger capacity choices

As identified in section 4, it is not possible to accommodate both passenger and freight services specified in the ITSS on several sections of the route. In these sections, a reduction in proposed service levels for either/both passenger and freight, or additional infrastructure is likely to be required. These choices have been highlighted throughout section 4, but have not been resolved within this report or the outputs presented in Appendix D.

The purpose of this section is, as described in section 2.5, identification of specific choices around passenger and freight capacity.

Freight services which operate for a large part of the ECML are taken from the ECML IPG ITSS and are described in the following tables. Services which run short distances on the route, or in an area not constrained by capacity, are not considered, such as:

- Doncaster Shaftholme Jn. Sections 3 and 4 have identified the need to fundamentally rewrite the timetable at Doncaster station. These freight paths will form a key part of this rewrite, but there is expected to be sufficient capacity (as identified in references 2 and 3)
- York Northallerton. The section between York and Northallerton is 4-track so does not pose a significant capacity constraint in itself. The key constraint is crossing moves at Skelton Bridge Jn, and the quantum of passenger services presented in section 4 is not significantly increased from ECML Connectivity; the Connectivity workstream findings still stand

The tables are split by route section, and comment on findings such as:

- Freight path / timing load: Taken from ECML IPG ITSS
- Achievable without intervention. Is there capacity for this service as part of the ECML ITSS without the need for further intervention?
- Specification choices. What potential changes to the ITSS are needed to deliver this level of service?
- Infrastructure choices. What potential infrastructure change is required to deliver this level of service, as identified in the remit?
- Typical path. High level indicative journey times between key locations, including locations to be looped (if known). Detailed journey times will depend on infrastructure and specification choices, and the times presented here are for use as an approximate guide only.



5.1. London – Doncaster 5.1.1. Down direction

	Freight path	Timing Load	Achievable without intervention	Specification choices	Infrastructure choices	Typical path
1	London – Doncaster Yards (via Hertford Loop and GN/GE joint line)	Class 4. Class 66, 1800t	Yes			Approximate journey time Langley Jn – Werrington Jn between 55 and 65 minutes
2	London – Doncaster Yards (via Hertford Loop and GN/GE joint line)	Class 6. Class 66, 2600t	Yes			Approximate journey time Langley Jn – Werrington Jn between 55 and 65 minutes
3	London – Doncaster Yards (via Hertford Loop then ECML via Grantham) An alternative option to 2	Class 6. Class 92, 1800t	No	Removal of 2 passenger services and some alteration to stopping pattern to improve flighting		Estimated journey time Langley Jn – Loversall Carr Jn 2 hr 45 – 3 hr 00 minutes. Looped between Grantham and Loversall Carr Jn and waiting time needed at Stoke Jn.
4	West Midlands – Immingham via Newark Flat Crossing (Eastbound)	Class 6. Class 66, 2200t	Yes			Path over Newark flat crossing identified in timetable attached in 8.APPENDIX D



5.1.2. Up direction

	Freight path	Timing Load	Achievable without intervention	Specification choices	Infrastructure choices	Typical path
1	Doncaster Yards – London (via GN/GE joint line and Hertford Loop)	Class 4. Class 66, 1800t	Yes			Approximate journey time Werrington Jn – Langley Jn between 1 hr 5 minutes and 1 hr 15 minutes
2	Doncaster Yards – London (via GN/GE joint line and Hertford Loop)	Class 6. Class 66, 2600t	No		4-tracking necessary between Huntingdon and Woodwalton Jn	Approximate journey time Werrington Jn – Langley Jn between 1 hr 15 minutes and 1 hr 20 minutes
3	Doncaster Yards – London (via Grantham then Hertford Loop) An alternative option to 2	Class 6. Class 92, 1800t	No	Removal of 2 passenger services and alteration of stopping pattern/ addition of extra time to improve flighting	4-tracking necessary between Huntingdon and Woodwalton Jn	Estimated journey time Loversall Carr Jn – Langley Jn 2hrs 45 minutes. Looped several times between Loversall Carr Jn and Peterborough.
4	Immingham – West Midlands via Newark Flat Crossing (Westbound)	Class 6. Class 66, 3000t	Yes			Path over Newark flat crossing identified in timetable attached in 8.APPENDIX D



5.2. Doncaster – York 5.2.1. Down direction

_	Freight path	Timing Load	Achievable without intervention	Specification choices	Infrastructure choices	Typical path
1	London - Selby	Class 4. Class 66, 1800t	Yes			
2	Doncaster - Teesside	Class 4. Class 66, 1800t	Yes			Approximate journey time Doncaster – York 35 minutes.

5.2.2. Up direction

	Freight path	Timing Load	Achievable without intervention	Specification choices	Infrastructure choices	Typical path
1	Selby - London	Class 4. Class 66, 1800t	Yes			
2	Teesside - Doncaster	Class 4. Class 66, 1800t	Yes			Approximate journey time York – Doncaster 40 minutes.



5.3. York – Newcastle 5.3.1. Down direction

	Freight path	Timing Load	Achievable without intervention	Specification choices	Infrastructure choices	Typical path
1	Doncaster - Millerhill	Class 4, class 66, 1800t	No	Removal of 2 passenger services (as discussed in section 4.4) and infrastructure	Connectivity freight loops required along with specification choices	Approximate journey time Longlands Jn – Ouston Jn between 55 minutes and 60 minutes. Looped at new Ferryhill Loop and Ouston infrastructure used.
2	Drax / Eggborough – Tyne Dock / Carlisle	Class 4, class 66, 800t	No	Can replace path 1. If both paths required, in addition to choices above: Alteration of stopping pattern/ extended dwell times to passenger services to improve flighting	Connectivity infrastructure required as above.	Approximate journey time Longlands Jn – Ouston Jn of between 40 minutes and 1 hr. Looped at new loop south of Ferryhill depending on timetable structure.
3	Doncaster - Scotland	Class 6. Class 66, 2600t. (from Tursdale)	No	Removal of a further passenger service	Connectivity infrastructure required as above.	Approximate journey time (Tursdale Jn – Ouston Jn) 20-25 minutes



5.3.2. Up direction

	Freight path	Timing Load	Achievable without intervention	Specification choices	Infrastructure choices	Typical path
1	Millerhill - Doncaster	Class 4. Class 66, 1800t	No	Removal of 2 passenger services (as discussed in section 4.4) and alteration of stopping pattern to improve flighting	Additional connectivity infrastructure required	Approximate journey time Ouston Jn – Longlands Jn 2hrs 15 minutes – 2 hrs 30 minutes. Looping required at new loop south of Ferryhill and East Cowton. Ouston
2	Tyne Dock / Carlisle – Drax / Eggborough	Class 6. Class 66, 2600t	No	In addition to above removal of at least one further passenger service necessary	Additional connectivity infrastructure required	infrastructure needed. Looping required at new loop south of Ferryhill and East Cowton. Ouston infrastructure needed.
3	Scotland - Doncaster	Class 6. Class 66, 2600t (to Tursdale)	No	Removal of additional passenger service	Additional connectivity infrastructure required	Ouston infrastructure needed.



5.4. Newcastle – Edinburgh

As stated in section 4.5, two freight paths are specified in the ITSS but it is acknowledged by the industry that only one path over the whole route would reasonably be required, subject to being suitable for Class 4 or Class 6 traffic. An additional path would still be required between Newcastle and the Blyth and Tyne area.

5.4.1. Down direction

	Freight path	Timing Load	Achievable without intervention	Specification choices	Infrastructure choices	Typical path
1	Doncaster - Millerhill	Class 4. Class 66, 1800t	No	Removal of 2 passenger services (as outlined in section 4.5)	Loop lengthening or additional loops may be required	Approximate journey time 3 hrs 40 minutes. Looped at several loops (such as Morpeth, Crag Mill, Berwick, Grantshouse and Drem).
2	Doncaster - Scotland	Class 6. Class 66, 2600t	No	Removal of 2 passenger services (as outlined in section 4.5)	Loop lengthening or additional loops may be required	Advantage could be taken of potential 2-hourly cycle north of Newcastle to run heavier freight path



5.4.2. Up direction

	Freight path	Timing Load	Achievable without intervention	Specification choices	Infrastructure choices	Typical path
1	Millerhill - Doncaster	Class 4. Class 66, 1800t	No	Removal of 2 passenger services (as outlined in section 4.5)	Loop lengthening or additional loops may be required	Approximate journey time 3 hrs 40 minutes. Looped at several locations such as Dunbar, Grantshouse, Cragmill, Chevington
2	Scotland - Doncaster	Class 6. Class 66, 2600t	No	Removal of 2 passenger services (as outlined in section 4.5)	Loop lengthening or additional loops may be required	Advantage could be taken of potential 2-hourly cycle north of Newcastle to run heavier freight path



5.5. Doncaster – Leeds 5.5.1. Down Direction

	Freight path	Timing Load	Achievable without intervention	Specification choices	Infrastructure choices	Typical path
1	London – Wakefield/ Stourton	Class 4. Class 66, 1800t	Yes			Approximate journey time 25 minutes Doncaster – Hare Park Junction
2	West Midlands – West Yorkshire	Class 6. Class 66, 2200t	Yes			Approximate journey time South Kirkby Junction – Hare Park Junction 10 minutes.

5.5.2. Up Direction

	Freight path	Timing Load	Achievable without intervention	_	Infrastructure choices	Typical path
1	Wakefield/ Stourton – London	Class 4. Class 66, 1800t	Yes			Approximate journey time 25 minutes Hare Park Junction – Doncaster.
2	West Yorkshire – West Midlands	Class 6. Class 66, 2200t	Yes			Approximate journey time South Kirkby Junction – Hare Park Junction 15 minutes.



6. Other Impacts

6.1. Performance Summary

As the options in this report are developed into timetables, Network Rail intends to assess these against structural themes which might aid resilient performance of the timetable and also undertake modelling of the timetable options as appropriate. The modelling options identified so far are listed below under areas for further development & assessment.

For any option taken forward into full timetable development, Network Rail will require detailed discussions on service recovery principles to be held and agreed upon prior to commencement along with agreeing a 93% target for right time departures at origin.

6.1.2. Performance Impact

As stated in the initial report (reference 4), based on high level analysis and without modelling of the actual timetable or diagrams to be implemented, Network Rail believes that increasing the quantum of LDHS services will result in a worsenment of the performance figures of services on the route, potentially in the order of 1.8 - 2% PPM, depending on the mitigations that can be put into place.

A key feature of the development timetables is that all options (with two non-flighted fast Edinburgh services) require overtaking moves; this is driven by the requirement for an even spread of services at the south end of the ECML and imports a risk to performance where right time operation is required throughout a schedule to avoid reactionary delay. Furthermore, the planned operation of 18 tph over Welwyn Viaduct is a key limitation to performance as this structure leads to a high level of interaction between services and an increased likelihood of the transfer of delay between service groups.

6.1.3. Areas for further development and assessment

- a. King's Cross Platforms; in particular interactions between arrivals and departures of LDHS
- b. Welwyn Viaduct; impact of small minutes perturbation into timetable at 18tph
- c. Modelling of planned overtaking moves; what is the threshold of late running for the fast services without impacting on the other services
- d. Comparison of the choice between flighted fast Edinburgh services and regular pattern with overtaking moves
- e. Operation of Newark Flat Crossing; what is the impact of marginal late running on



the ECML on opportunities for east-west traffic

- f. Understand the impact and opportunities of ETCS implementation
- g. Recast of timetable at Doncaster; detail of changes to be worked through

6.2. Power Supply

A programme of power supply upgrades has been put in place to provide sufficient traction power for the services that will use the ECML in CP5 and CP6.

To support the IEP and Thameslink programmes, the East Coast Power Supply Upgrade project is delivering power enhancements between London and Doncaster within CP5.

To account for future growth in CP6, a further scheme - LNE Routes Traction Power Supply Upgrade - is being developed as part of the committed CP5 Enhancements Delivery Plan. This is a broader, strategic project that will span control periods. Its aim is to model the predicted demand levels for CP6, and put in place the upgrades necessary to support electric services for the longer term. The main focus of this project will be the portion of the East Coast route north of Doncaster not treated by the initial upgrade programme.

The 2020 timetable development specified in this document will be used to model future power demand scenarios for the LNE Routes Traction PSU project. It is anticipated that this modelling will begin early in 2015.

6.3. Safety and Operability

Safety and operability impacts are normally assessed in line with Network Rail's existing timetable risk assessment processes. Examples of areas covered include Level Crossing risk, SPAD risk and Signaller workload. At this stage, these impacts have not been assessed.



7. Conclusions

7.1. Key Findings

This report has been produced to build upon the "ECML Capacity Options Report" and provide more information regarding the choices for services on the route post-2020.

The central finding is that, in accordance with the previous report, any of these service scenarios could operate alongside the potential TSGN service structure (including 8 LDHS and 10 TSGN in the evening peak), but there a number of choices to be made regarding performance, connectivity, service structure and impact on other services.

On a number of route sections (particularly north of York), the ECML IPG ITSS cannot be accommodated in full on the 2020 infrastructure. It is likely that many of the choices will need to be made regardless of the level of London LDHS service operated as the ITSS sees an increase in almost every type of service on the route.

7.2. Choices

Three LDHS service scenarios and capacity options have been developed:

- 7 tph LDHS off-peak: choices around operating a 7 tph service pattern alongside revised TSGN service patterns
- 8 tph LDHS off-peak: choices around operating an 8 tph service pattern along the ECML route, and also the feasibility of operating 2 tph fast London Edinburgh
- 8 tph LDHS peak: choices around operating an 8 tph service pattern alongside the suburban London peak service

For most of the service scenarios, it was possible to produce two sub-options, one with a 20-minute service to key destinations ("Option 1") and one with a 30-minute service ("Option 2").

These service scenarios have then been overlaid onto the services specified in the ECML 2020 ITSS to produce a high-level standard hour development timetable.

A number of choices result, around the interaction of LDHS services with other services on the route, potential service structures, connectivity, journey time and performance.

These choices are highlighted within this report and are summarised in Table 23.



Section / type	Choice
LDHS Service Structure	Within timetable Option 1, it is not possible to maintain current connectivity between Peterborough and Doncaster without overtaking other services, resulting in extended journey times to Leeds and a performance risk The proposed 8 tph timetable structure can be implemented
	by providing either a 20-minute or 30-minute timetable service pattern.
	With two fast Edinburgh services, they either need to be flighted closely together or it is necessary to overtake other LDHS services.
	Either Stevenage calls are not provided in LDHS services or further changes to calling patterns between Peterborough and Doncaster are required, leading to reduced connectivity and extended journey time for some LDHS services.
	A 7 tph service pattern can offer better connectivity (and potentially more performance resilience), but means slower journey times and less frequent fast services to Newcastle and Edinburgh.
London - Peterborough	The revised TSGN service structures provided do not align exactly with optimal LDHS paths. Pathing time (and therefore extended journey times) or amendment to the structure of either service group is required.
	The Peterborough Down Slow upgrade is required to avoid pathing time in LDHS services and it also reduces performance risk in the Peterborough area
Peterborough - Doncaster	Changes are required to the Liverpool – Norwich service if the LDHS paths are changed. This may take the form of changing the timings of these trains between Norwich and Nottingham, or providing higher performing rolling stock.
	In timetable Option 2 a 3 rd path across Newark Flat Crossing is achievable if pathing time (and hence extended journey time) is added to one of the Up Leeds train.
Doncaster - York	Significant changes to the LDHS service structure will require a timetable rewrite for local and interurban services (Doncaster area).
York - Newcastle	It is not possible to run the full volume of passenger and freight services between York and Newcastle as indicated in the ITSS. There needs to be a decision between London LDHS, interurban / cross-country and freight services.



Section / type	Choice
	It is not possible to fit the full freight and passenger services alongside each other. Should more substantial changes to passenger services not be the preferred option, the routeing of freight trains should be considered in more detail. This may include infrastructure enabling works, such as those on the Durham Coast.
Newcastle - Edinburgh	The full specification of passenger and freight services cannot run between Newcastle and Edinburgh. The level of service needs to be reduced.
	Consideration should be given to connectivity requirements and calling patterns between Newcastle and Edinburgh and also a potential 2-hourly standard pattern.

Table 23: Summary of choices

Operation of a 7 tph London LDHS service level reproduces the findings of the ECML Connectivity work (references 2 and 3), with the TSGN service choices highlighted above. The 7 tph LDHS specification offers the same quantum of service north of York as the proposed solution to run 1 tph to Newcastle and 2 tph to Edinburgh. Therefore the findings north of York are likely to be unaffected by the LDHS service levels.

7.3. Infrastructure

In order to operate the proposed level of service, the following ECML Connectivity schemes are required:

- Huntingdon Woodwalton 4-tracking (to avoid pathing time, provide a performance benefit and enable operation of a second freight path south of Peterborough)
- Peterborough Down Slow Upgrade (to avoid pathing time and provide a performance improvement for both LDHS and Thameslink services)
- Werrington Junction Grade Separation (to enable access to the GN/GE Joint Line for freight)
- York Station North Throat (to provide a performance and journey time benefit)
- Freight Improvements North of York (Cowton, Ferryhill and Ouston loops to enable operation of the specified level of freight and passenger service)

The following schemes have not been explicitly considered here but are likely to be required for the level of service specified:

• Doncaster Platform 0 and East Side Bi-di (to provide opportunity to unlock capacity



for a potential Doncaster timetable rewrite)

• Freight Loops North of Newcastle (to enable operation of longer freight services)

7.4. Performance and other impacts

Detailed performance assessments have not been carried out at this stage, but a worsenment of 1.8% - 2.0% PPM is expected with 8 tph LDHS, depending on mitigations put in place.

A number of choices highlighted have a potential performance impact, such as the requirement (depending on service structure) of overtaking LDHS services or the operation of 18 tph over Welwyn Viaduct in the peak. Further detailed assessments are required for key risk areas (section 6.1.3) and work on service recovery principles and performance targets is required for any option taken forward into full timetable development.

Power supply has not been considered in detail by this report, however the findings of this report will provide an input into the LNE Routes Traction Power Supply Upgrade project commencing in 2015.

Safety and operability has not been considered in detail by this report. Safety and operability impacts are normally assessed in line with Network Rail's existing timetable risk assessment processes. Examples of areas covered include Level Crossing risk, SPAD risk and Signaller workload.

7.5. Next Steps

Once in final copy this report will be issued to the ORR and industry stakeholders. It is anticipated that this work will be an input into any future decisions regarding access rights on the ECML.

In any future consideration for the sale of access rights and where appropriate Network Rail will undertake further detailed timetable development.

In line with any further timetable work Network Rail in partnership will carry out performance assessment work as outlined under section 6.1.

Likewise, the power supply upgrade programme and any modelling will be informed by this timetable work.

A safety and operability assessment will take place at the appropriate stage of development.



8. APPENDIX

APPENDIX A. ECML 2020 Workshop 21st November 2014 – Meeting Notes	7′
A.I. Meeting Notes	71
A.II. Introductions	71
A.III. Presentation of findings	71
A.IV. Issues noted from review of detail posters and comments received	72
A.V. AOB	75
APPENDIX B. ECML IPG 2020 ITSS	76
APPENDIX C. Remit Specification	77
APPENDIX D. Working Timetables	78



APPENDIX A. ECML 2020 Workshop 21st November 2014 – Meeting Notes

A workshop was held on 21/11/2014 to present initial findings to the industry and seek feedback. This Appendix documents the meeting notes and comments received during the workshop. The workshop was held in two parts: a presentation on initial findings from Network Rail and a facilitated workshop which presented more detailed findings on posters split into route sections.

A.I. Meeting Notes

ECML 2020 workshop, 21st November 2014, 10:00 – 15:00

George Stephenson House, York, Room 4.1/4.2

Attendees:	
Alliance:	Chris Hanks
Cross Country:	Matt Pocock
DB Schenker:	Nick Gibbons
East Coast:	Shaun Fisher
East Midlands Trains:	Andy Prior
Freightliner:	Jason Bird
GBRf:	lan Kapur
GTR:	Jon Hills
Hull Trains:	Louise Mendham
Network Rail:	Graham Botham (Chair)
	Amy Bradford
	Ken Farms
	Ed Jeffery
	Russ Smallwood
	Katie Vollbracht
	Tim Wright
Northern:	Mark Beck
TPE:	David Langton
Transport Scotland:	David Prescott
Apologies:	
Network Rail:	Matt Rice

A.II. Introductions

Nothing noted

A.III. Presentation of findings

- EJ ran through the background and invited comment/ queries as the presentation progressed
- 2. EJ stressed that this was not a detailed timetabling session



- 3. IK gueried whether this session would become the ESG
 - a. GB stated no, this piece of work is being undertaken in order to answer a question from the ORR
 - b. CH stated that the ESG should build on the decisions the ORR makes based upon this piece of work
 - c. GB stated that the DfT were planning to share what they wish to buy at a programme board meeting taking place on 24/11/14
- 4. IK & CH queried whether King's Cross remodelling is taken into account by this piece of work
 - a. EJ confirmed that in terms of the level of service it will support, yes but detailed platforming work has not been included
- 5. CH asked that the assumption of LDHS stopping on the FL at Stevenage be noted as this is not necessarily going to be the case giving another opportunity for overtaking
- 6. IK asked how much additional time is required in the GTR services without the four-tracking
 - a. EJ stated this would be an additional 2-3 mins on top of the 4-5 mins that is needed anyway
 - b. DP stated that for resilient performance into the core, extra time in the GTR services might not be a bad thing
 - c. JH stated that any additional time should be built into station dwells rather than as a pathing allowance
- 7. JH pointed out that the indicative arrival times for LDHS at King's Cross were very similar to the departure times. A group discussion ensued with the conclusion reached that King's Cross platforming would need examining in detail
- 8. CH asked that the distance note be changed to "miles" rather than "km" on the graphs
- 9. JH raised the interaction of fast and stopping Cambridge services and how these might look after they have left the ECML
 - a. EJ confirmed that this has not been examined as it is outwith the geographical scope
- 10. DL queried the traction type examined for proposed TPE services to Scotland
 - a. EJ confirmed that this was assumed to be a class 380 at 100mph
- 11. JH queried whether, given that the main issues seemed to be arising from creating connectivity, a WCML style VHF TT with limited connectivity between intermediate stations could be an option

A.IV. Issues noted from review of detail posters and comments received

- Poster 1; King's Cross Peterborough
 - a. Can this be clarified to show which are peak and off peak services
 - b. Clarification on whether Class 4 freight services run in the peak as well
 - c. Headways south of Hitchin need to be examined to see whether they need to be reduced or increased, as appropriate



- d. Group discussion on ETCS; need to raise any capacity issues/opportunities with scheme designers so that benefits can be maximised. What is the impact on planning headways and performance?
- e. Could LDHS calls be on the SL at Stevenage
- f. Discussion on standardising SRTs for all timing loads; not supported overall
- g. Note that the ITSS does not include freight services via Royston, which run today
- h. If the Down Slow Upgrade at Fletton is required, is the 2-track section at high capacity utilisation and is 4-tracking (e.g. Yaxley Fletton) necessary to deliver desired performance?
- Class 700 and IEP SRTs south of Peterborough need to be investigated further as they look challenging

2. Poster 2; Peterborough - Doncaster

- a. Norwich Liverpool services; what rolling stock is used for these? Would paths be easier to find if they were higher performing DMUs (e.g. Class 185)
- b. What level of change is required for Norwich Liverpool services? Is this compatible with paths from Nottingham?
- c. What is the structure of paths across Newark Flat Crossing? Are the paths available in both directions and do they need to coincide to be deliverable? What is the risk of transferring delay between ECML and east-west services (and vice versa)?
- d. If Newark Flat Crossing were to be removed, would this unlock additional connectivity opportunities for LDHS?
- e. What might be possible if freight paths are planned to be electrically hauled? What about accommodating electric Class 4 freights (and Royal Mail services)?
- f. Could all class 6 freights be routed via GNGE for capacity and performance benefits?
- g. What are the overtaking opportunities using the SL where it exists? At least 1 tph could be overtaken Peterborough Doncaster.
- h. General note that the existing rights of Open Access operators to 16 paths per day is not catered for in any of the options presented

3. Poster 3; Doncaster - York

- a. Class 6 paths should be added in this section between Doncaster and Shaftholme and Joan Croft to Hambleton.
- b. No LDHS paths turning off at Shaftholme Jn
- c. London service to Hull (via Temple Hirst) should be considered, as should a Sheffield – Doncaster – Hull EMU service via Selby
- d. Cross Country would like the proposed recast of Doncaster to realise some journey time improvements for them



- More detail needed on what does not fit, flighting of LDHS trains and level of difficulty to input into recast
- e. Changes to Northern services through electrification might change the service structure and relieve some of the pressure on the station
- f. Splitting through services (e.g. Scunthorpe-Sheffield) at Doncaster fits with Sheffield Doncaster electrification and Platform 0 at Doncaster. This would also improve ability for ECML services to overtake stopping services.
- g. York Selby via ECML trains should be taken into account

4. Poster 4; York – Newcastle

- a. Even with the connectivity schemes there is little room for freight
 - i. If NR are spending all of this money on the connectivity schemes then why would you put yourselves in the situation where it cannot be used? i.e. through extra LDHS removing overall capacity for freight
- b. Reducing the freight ITSS is not an option. Northallerton Eaglescliffe is already at capacity so no scope for diversion
 - i. Could all Class 6 be routed via Stillington post-resignalling?
- c. Connectivity at Darlington between ECML and Bishop Auckland/Middlesbrough services
- d. Would there be more capacity if the interurban services were retimed to be 110mph or even 125mph?
- e. Is there any plan to look into the redoubling of Darlington South Jn?
- f. Would there be benefit to removing clashes between Down non-stop and Up stopping services at Darlington?
- g. Possibility of overtaking at Darlington should be considered (note aspiration for Up side platform). Could one interurban service terminate at Darlington?
- h. Note the aspiration for 2 tph Harrogate York alongside a journey time improvement

5. Poster 5; Newcastle – Edinburgh

- a. Freight operators confirm only one freight path per hour is required through this section (suitable for Class 4 or Class 6) but that there is an additional 1 path per hour required between Newcastle and the Blyth & Tyne lines
- b. Should this section be examined as a two-hourly plan rather than hourly based on two-hourly Edinburgh Berwick services?
- c. What are the options for local services i.e. Morpeth Metrocentre if the additional Edinburgh Berwick service and the trans-Pennine service picks up the stops on the ECML
- d. There is a need to provide intermediate bigger stations with connectivity to London and between each other (1 through train per 2 hours minimum)



- e. The prospect of Newcastle running out of platform space with terminating services was raised, overtaking moves and through trains all needing to be accommodated
- f. It was questioned whether the work would highlight a performance or journey time benefit of building a down platform at Dunbar
- g. What capacity benefits could be provided by cross-country services running at 140mph or tilting?
- 6. Poster 6; Doncaster Leeds
 - a. 2 x Cross Country services via Leeds per hour should be tested
 - b. Class 4 and 6 path needed between Doncaster and Hare Park Jn (and vice versa)
 - c. How are Grand Central trains between Doncaster & Hare Park Jn to be accommodated? (part of Class 4 quantum?)
 - d. Should be 4 local services per hour Leeds South Kirkby (2x Leeds Doncaster and 2x Leeds Sheffield via Moorthorpe), ideally equally spaced
 - e. West Yorkshire Combined Authority aspiration for additional Wakefield Westgate Leeds local (linked with current Knottingley Wakefield Kirkgate service)

A.V. AOB

- 1. JB asked for confirmation that all tonnages could be accommodated
- 2. JH queried whether Leeds York section would also be examined as this is shown as part of the geographical scope



APPENDIX B. ECML IPG 2020 ITSS

						East Coast Main Line		
S S						East Coast Main Line		
ion /								
Opti	From	То	Service group	Peak/off-peak variations	Typical stock / trailing load	Service Pattern	Suggested calling pattern (portion affecting ECML)	Notes
EC1 EC2	London King's Cross London King's Cross	Leeds (via Wakefield Westgate) Leeds (via Wakefield Westgate)	ECML LDHS ECML LDHS	All day All day	9 car IEP 9 car IEP	60 min interval 60 min interval	tbc - to be informed by the outputs of modelling tbc - to be informed by the outputs of modelling	Cross-reference with Leeds ITSS (D1). May extend to locations west / north of Leeds. Cross-reference with Leeds ITSS (D2). May extend to locations west / north of Leeds.
EC3a Option EC3b Option	London King's Cross London King's Cross	Leeds (via Hambleton) Leeds (via Wakefield)	ECML LDHS ECML LDHS	All day All day	5 car IEP (10 car in peak) 5 car IEP (10 car in peak)	60 min interval 60 min interval	tbc - to be informed by the outputs of modelling tbc - to be informed by the outputs of modelling	Cross-reference with East of Leeds ITSS (KX1). May extend to locations west / north of Leeds. Either EC3a or EC3b in ITSS Cross-reference with East of Leeds ITSS (KX1). May extend to locations west / north of Leeds. Either EC3a or EC3b in ITSS
EC4 EC5	London King's Cross London King's Cross	Edinburgh Edinburgh	ECML LDHS ECML LDHS	All day All day	9 car IEP 9 car IEP	60 min interval 60 min interval	tbc - to be informed by the outputs of modelling tbc - to be informed by the outputs of modelling	May extend to Aberdeen / Inverness. May extend to Aberdeen / Inverness.
EC6 EC7	London King's Cross London King's Cross	Newcastle Hull	ECML LDHS ECML LDHS	All day High peak hour only	5 car IEP (10 car in peak) 9 car IEP	60 min interval n/s	tbc - to be informed by the outputs of modelling tbc - to be informed by the outputs of modelling	
EC8 EC9	London King's Cross London King's Cross	Lincoln Bradford Interchange (via Mirfield)	ECML LDHS ECML LDHS	Late shoulder peak hour only Off-peak	9 car IEP 5/10 car Class 180	n/a 2-hourly. EC9/10/11 equate to 3 trains every 2 hours	tbc - to be informed by the outputs of modelling King's Cross, Doncaster, Pontefract Monkhil	Cross-reference with Leeds ITSS (N13)
EC10 EC11	Endon King's Cross London King's Cross	Sunderland Hull	ECML LDHS ECML LDHS	Off-peak Off-peak	5/10 car Class 180 5 car Class 180 or Class 38x	2-hourly. EC9/10/11 equate to 3 trains every 2 hours 2-hourly. EC9/10/11 equate to 3 trains every 2 hours	King's Cross, York, Thirsk, Northallerton, Eaglescliffs King's Cross, Grantham, Relord, Doncaster, Selby King's Cross, Newcastle, Edinburgh King's Cross, Newcastle, Edinburgh	
EC12 XC1a Option	London King's Cross Plymouth	Edinburgh Leeds	ECML LDHS Cross- Country LDHS	All day All day	9 car Class 390 4/5/8/9/10 car Class 220/1	60 min interval 60 min interval	King's Cross, Newcastle, EdinburghSheffield, Wakefield Westgate, Leeds	Aspiration for a 3hrs 45mins journey time between Edinburgh and London. Cross-reference with Leeds / East of Leeds ITSS (XC1) and MML ITSS (X2). Either XC1a or XC1b in ITSS
XC1b Option XC2	Plymouth Reading	Edinburgh / Glasgow (via Leeds) Newcastle (via Doncaster)	Cross- Country LDHS Cross- Country LDHS	All day All day	4/5/8/9/10 car Class 220/1 4/5/8/9/10 car Class 220/1	60 min interval 60 min interval	Sheffield, Wakefield Westgate, Leeds, York, Darlington, Durham, Newcastle, (Alnmouth), (Berwick), (Dunbar), EdinburghSheffield, Doncaster, York, Darlington, Durham, Newcastle	Cross-reference with Leeds / East of Leeds iTSS (XC1) and MML iTSS (X2). Either XC1a or XC1b in iTSS. Only one of NTP1b and XC1b to run to Glasgow Cross-reference with MML iTSS (X1)
XC3 NTP1a Option	Birmingham or Nottingham Liverpool	Leeds Edinburgh	Cross-Country LDHS Trans-Pennine interurban	All day All day All day	4/5/8/9/10 car Class 220/1 4/8 car Class 38x	60 min interval. 60 min interval. N1/2/3/4 to be as close to 15 min apart as possible. N1/2 to be as close to 30 min apart as possible.	Sheffield, Wakefield Westgate, LeedsLeeds, York, Northallerton, Darlington, Durham, Newcastle, Cramlington, Morpeth, Alinmouth, Bennick, Durbar, Edinburgh	Cross-reference with Shaffield ITSS (SHSP / XC3P) Cross-reference with Leeds / East of Leeds ITSS (N1), 110mph service, Either NTP1b or NTP1b in ITSS
NTP1b Option NTP2	Liverpool Liverpool	Glasgow Newcastle	Trans-Pennine interurban Trans-Pennine interurban	All day All day	4/8 car Class 38x 4/8 car Class 38x	60 min interval. N1/2/3/4 to be as close to 15 min apart as possible. N1/2 to be as close to 30 min apart as possible 60 min interval. N1/2/3/4 to be as close to 15 min apart as possible. N1/2 to be as close to 30 min apart as possible	Leeds, York, Northallerton, Darlington, Durham, Newcastle, Cramlington, Morpeth, Alnmouth, Benwick, Dunbar, Edinburgh, Motherwell, GlasgowLeeds, York, Thirsk, Northallerton, Darlington, Durham, Chester-le-Street, Newcastle	Cross-reference with Leeds / East of Leeds ITSS (N1). 110mph service. Either NTP1a or NTP1b in ITSS. Only one of NTP1b and XC1b to run to Glasgow Cross-reference with Leeds / East of Leeds ITSS (N2). 110mph service
NTP3 NTP4 NTP5	Manchester Airport Manchester Airport	York York	Trans-Pennine interurban Trans-Pennine interurban	All day All day	4/8 car Class 38x 4/8 car Class 38x	60 min interval. N1/2/3/4 to be as close to 15 min apart as possible. N3/4 to be as close to 30 min apart as possible 60 min interval. N1/2/3/4 to be as close to 15 min apart as possible. N3/4 to be as close to 30 min apart as possible	Leeds, (Cross Gates), (Garforth), (Church Fenton), YorkLeeds, (Cross Gates), (Garforth), (Church Fenton), York	Cross-reference with Leeds / East of Leeds ITSS (N3) Cross-reference with Leeds / East of Leeds ITSS (N4)
NTP5 NTP6	Blackpool North York	Scarborough Middlesbrough	Trans-Pennine interurban	All day All day	2/5 car Class 158 2/5 car Class 158	60 min interval 60 min interval	Garforth, York, Malton York, Thirsk, Northallerton, Yarm	Cross-reference with East of Leeds ITSS (N17)
STP6 P1	Manchester Airport Norwich	Cleethorpes Liverpool	Trans-Pennine interurban	All day All day	3/6 car Class 185 4/6 car Class 158	60 min interval 60 min interval	March, Peterborough, Grantham, Notingham	Cross-reference with Sheffield ITSS (N78). Possibly 6 car to Doncaster then 3 car to Cleethorpes Cross-reference with MML ITSS (X3) and Sheffield ITSS (N50)
P2 P3	Stansted Airport Cambridge	Birmingham New St Birmingham New St		All day All day	3 car Class 170 3 car Class 170	60 min interval 60 min interval	March, Peterborough, StamfordMarch, Peterborough, Stamford	Cross-reference with MML ITSS (X5) Cross-reference with MML ITSS (L5). Extension of half-hourly Leicester to Birmingham local service
MS1 MS2	Moorgate Moorgate	Stevenage (via Hertford North) Stevenage (via Hertford North)	Moorgate Suburban Moorgate Suburban	All day All day	6 car Class 313 6 car Class 313	30 min interval		
MS3 MS4	Moorgate Moorgate	Hertford North Hertford North	Moorgate Suburban Moorgate Suburban	All day All day	6 car Class 313 6 car Class 313	30 min interval		
MS5 MS6	Moorgate Moorgate	Hertford North Hertford North	Moorgate Suburban Moorgate Suburban	Peak hours Peak hours	6 car Class 313 6 car Class 313	30 min interval		
MS7 MS8	Moorgate	Gordon Hill Gordon Hill	Moorgate Suburban Moorgate Suburban	Peak hours Peak hours	6 car Class 313 6 car Class 313	30 min interval		
MS9 MS10	Moorgate Moorgate Moorgate	Gordon Hill Gordon Hill	Moorgate Suburban Moorgate Suburban	High peak hour only High peak hour only	6 car Class 313 6 car Class 313	30 min interval		
MS11 MS12	Moorgate	Welwyn Garden City	Moorgate Suburban	All day	6 car Class 313	30 min interval		
MS12 MS13 MS14	Moorgate Moorgate	Welwyn Garden City Welwyn Garden City Welwyn Garden City	Moorgate Suburban Moorgate Suburban	All day All day All day	6 car Class 313 6 car Class 313 6 car Class 313	30 min interval		
KXS1	Moorgate London King's Cross	Ely or Kings Lynn	Moorgate Suburban King's Cross Suburban King's Cross Suburban	All day	12 car Class 365 / 377	30 min interval	King's Cross, (Letchworth), (Royston), Cambridge, King's Cross, (Letchworth), (Royston), Cambridge,	
KXS3	London King's Cross London King's Cross	Ely or Kings Lynn Royston	King's Cross Suburban King's Cross Suburban	All day Peak hours	12 car Class 365 / 377 8 car Class 365 / 377	30 min interval	King's Cross, (Letchworth), (Royston), Cambridge King's Cross, Welwyn GC, Welwyn North, Knebworth, Stevenage, Hitchin, Letchworth, Baldock, Ashwell	
KXS4 KXS5	London King's Cross London King's Cross London King's Cross	Royston Peterborough	King's Cross Suburban King's Cross Suburban	Peak hours Peak hours	8 car Class 365 / 377 12 car Class 365 / 377	30 min interval	King's Cross, Welwyn GC, Welwyn North, Knebworth, Stevenage, Hitchin, Letchworth, Baldock, Ashwell	Assume 100mph at this stage but may be 110mph
KXS6 KXS7	London King's Cross	Peterborough Cambridge	King's Cross Suburban King's Cross Suburban	Peak hours Morning peak hour only	12 car Class 365 / 377 12 car Class 365 / 377	30 min interval		Assume 100mph at this stage but may be 110mph Assume 100mph at this stage but may be 110mph. Morning peak only from Cambridge, with no equivalent eveing peak return service
KXS8 TLC1	London King's Cross Thameslink Core	Cambridge Peterborough	King's Cross Suburban Thameslink Core Suburban	Morning peak hour only All day	12 car Class 365 / 377 8/12 car Class 700	30 min interval	Finsbury Park, Stevenage, Hitchin, Arlesey, Biggleswade, Sandy, St Neots, Huntingdon	Assume 100mph at this stage but may be 110mph. Morning peak only from Cambridge, with no equivalent eveing peak return service
TLC2 TLC3	Thameslink Core Thameslink Core Thameslink Core	Peterborough Cambridge	Thameslink Core Suburban Thameslink Core Suburban	All day All day	8/12 car Class 700 8/12 car Class 700	30 min interval	Finsbury Park, Stevenage, Hitchin, Arlesey, Biggleswade, Sandy, St Neots, Huntingdon Finsbury Park, Stevenage, Hitchin, Letchworth	
TLC4 TLC5	Thameslink Core	Cambridge Letchworth or Cambridge	Thameslink Core Suburban Thameslink Core Suburban	Off-peak	8/12 car Class 700 8 car Class 700	30 min interval	Finsbury Park, Stevenage, Hitchin, Letchworth Potters Bar, Hatfield, Welwyn Garden City, Welwyn North, Knebworth, Stevenage, Hitchin, Letchworth	
TLC6 TLC7	Thameslink Core Thameslink Core	Letchworth or Cambridge Welwyn Garden City	Thameslink Core Suburban Thameslink Core Suburban	Off-peak	8 car Class 700 8 car Class 700	30 min interval	Potters Bar, Hatfield, Welwyn Garden City, Welwyn North, Knebworth, Stevenage, Hitchin, Letchworth	
TLC8 TLC9	Thameslink Core Thameslink Core	Welwyn Garden City Welwyn Garden City	Thameslink Core Suburban	Peak hours	8 car Class 700 8 car Class 700	30 min interval		
TLC10 EM1	Thameslink Core Leicester	Welwyn Garden City Lincoln	Thameslink Core Suburban East Midlands local		8 car Class 700 2 car Class 156	60 min interval	Newark Castle, Collingham	Cross-reference with MML ITSS (L4). Crosses ECML at Newark
EM6 EM2	Nottingham Nottingham	Lincoln Skegness	East Midlands local East Midlands local	All day All day	2 car Class 156 2 car Class 156	60 min interval 60 min interval	Newark Castle, LincolnBottesford, Grantham, Sleaford	Crosses ECML at Newark Cross-reference with MML ITSS (L9)
EM3 EM4	Peterborough Newark Northgate	Spalding or Lincoln Lincoln or Grimsby	East Midlands local East Midlands local	All day All day	2 car Class 156 2 car Class 156	60 min interval 60 min interval	Peterborough, Spalding Newark Northgate, (Collingham)	
EM5 FA1	Lincoln Ipswich	Doncaster (via Finningley) Peterborough	East Midlands local East Anglia local	All day	1/2 car Class 15x 2 car Class 156	60 min interval	Gainsborough Lea Road, Doncaster	Need to consider new station proposal at Robin Hood airport
Y1	Leeds						Whittlesea Peterborough	
V2		York (via Micklefield)	Yorkshire local	All day	4 car Class 319	60 min interval 60 min interval	Whittlesea, Peterborough(Ulleskelf), York	Cross-reference with East of Leeds (TSS (Y1) Cross-reference with East of Leeds (TSS (Y1))
Y2 Y3	Leeds Huddersfield	York (via Micklefield) Wakefield Westgate	Yorkshire local Yorkshire local Yorkshire local	Afternoon high peak hour only All day	4 car Class 319 4 car Class 319 2 car Class 14x/15x	80 min interval n/s 60 min interval	Whiteless, Peterborough ((Illieskell), York ((Illieskell), York ((Illieskell), York	Cross-reference with East of Leeds ITSS (Y2). One direction only. No equivalent service from York by this route in the morning peak Cross-reference with Leeds ITSS (H1)
Y2 Y3 Y4 Y5	Leeds Huddersfield Doncaster Doncaster	York (via Micklefield) Wakefield Westgate Leeds (via Wakefield Westgate) Leeds (via Wakefield Westgate)	Yorkshire local Yorkshire local Yorkshire local Yorkshire local Yorkshire local	Afternoon high peak hour only All day All day High peak hour only	4 car Class 319 4 car Class 319 2 car Class 14x/15x 4 car Class 3xx 4 car Class 3xx	00 min internal nia 00 min internal 00 min internal 00 min internal	- Whitesea, Poetsbrough - (Ulflestell), York - (Ulflestell), York - (Ulflestell), York - (Ulflestell), York - Whatefeld (Krispan, Watefield Westpate - Doncaster, Beefely, Adhick, Soon Effensell, Fizzelliam, Sandid and Agbring, Watefield Westpate, Culwood, Leeds - Doncaster, Beefely, Adhick, Soon Effensell, Fizzelliam, Sandid and Agbring, Watefield Westpate, Culwood, Leeds - Doncaster, Beefely, Adhick, Soon Effensell, Fizzelliam, Sandid and Agbring, Watefield Westpate, Culwood, Leeds - Doncaster, Beefely, Adhick, Soon Effensell, Fizzelliam, Sandid and Agbring, Watefield Westpate, Culwood, Leeds - Doncaster, Beefely, Adhick, Soon Effensell, Fizzelliam, Sandid and Agbring, Watefield Westpate, Culwood, Leeds - Doncaster, Beefely, Adhick, Soon Effensell, Fizzelliam, Sandid and Agbring, Watefield Westpate, Culwood, Leeds - Doncaster, Beefely, Adhick, Soon Effensell, Fizzelliam, Sandid and Agbring, Watefield Westpate, Culwood, Leeds - Doncaster, Beefely, Adhick, Soon Effensell, Fizzelliam, Sandid and Agbring, Watefield Westpate, Culwood, Leeds - Doncaster, Beefely, Adhick, Soon Effensell, Fizzelliam, Sandid and Agbring, Watefield Westpate, Culwood, Leeds - Doncaster, Beefely, Adhick, Soon Effensell, Fizzelliam, Sandid and Agbring, Watefield Westpate, Culwood, Leeds - Doncaster, Beefely, Adhick, Soon Effensell, Fizzelliam, Sandid and Agbring, Watefield Westpate, Culwood, Leeds - Doncaster, Beefely, Admic, Soon Effensell, Fizzelliam, Sandid and Agbring, Watefield Westpate, Culwood, Leeds - Doncaster, Beefely, Admic, Soon Effensell, Fizzelliam, Sandid and Agbring, Watefield Westpate, Culwood, Leeds - Doncaster, Beefely, Admic, Soon Effensell, Fizzelliam, Sandid and Agbring, Watefield Westpate, Culwood, Leeds - Doncaster, Beefely, Admic, Soon Effensell, Fizzelliam, Sandid and Agbring, Watefield Westpate, Culwood, Leeds - Doncaster, Beefely, Admic, Soon Effensell, Fizzelliam, Sandid and Agbring, Watefield Westpate, Culwood, Leeds - Doncaster, Beefely, Admic, Soon Effensell, Fizzelliam, Sandid and Agbring, Watefield Westpa	Coss-reference with East of Leeds ITSS (PZ). One direction only. No equivalent service from York by this mode in the morning peak Cross-reference with Leeds ITSS (EX)
Y2 Y3 Y4 Y5 Y6 Y7	Leeds Huddersfield Doncaster Doncaster Doncaster Sheffield	York (via Micklefield) Wakefield Westgate Leeds (via Wakefield Westgate)	Yorkshire local	Afternoon high peak hour only All day All day High peak hour only High peak hour only All day	4 car Class 319 4 car Class 319 2 car Class 14x/15x 4 car Class 3xx 4 car Class 3xx 4 car Class 3xx 2/4 car Class 158	80 min interval n/s 60 min interval	- Whitesea, Poetdorough - (Ultesela); York - (Ultesela); York - (Ultesela); York - (Ultesela); York - Whateled (Krichgas, Watefield Westpate - Doncaster, Beefee, Admick, Sooff Emenal, Fizmillam, Sandial and Agbrogy, Watefield Westpate, Culwood, Leeds - Doncaster, Beefee, Admick, Sooff Emenal, Fizmillam, Sandial and Agbrogy, Watefield Westpate, Culwood, Leeds - Doncaster, Beefee, Admick, Sooff Emenal, Fizmillam, Sandial and Agbrogy, Watefield Westpate, Culwood, Leeds - Moorthops, Fizmillam, Sandial and Agbrogy, Watefield Westpate, Culwood, Leeds - Moorthops, Fizmillam, Sandial and Agbrogy, Watefield Westpate, Culwood, Leeds - Moorthops, Fizmillam, Sandial and Agbrogy, Watefield Westpate, Culwood, Leeds - Moorthops, Fizmillam, Sandial and Agbrogy, Watefield Westpate - Moorthops, Fizmillam, Sandial and Agbrogy, Watefield	Coss-reference with East of Leach TISS (T2). One direction only, No equivalent service from York by this route in the morning peak Cross-reference with Leach TISS (03) Cross-reference with Leach TISS (03) Cross-reference with Leach TISS (03P) Cross-reference with Leach TISS (04P) Cross-reference with Leach TISS (04P)
Y2 Y3 Y4 Y5 Y6 Y7 Y17 Y8a Option	Leeds Huddersfield Doncaster Doncaster Doncaster	York (via Micklefield) Wakefield Westgate Leeds (via Wakefield Westgate) Leeds (via Wakefield Westgate) Leeds (via Wakefield Westgate)	Yorkshire local	Afternoon high peak hour only All day All day High peak hour only High peak hour only	4 car Class 319 4 car Class 319 2 car Class 14x/15x 4 car Class 3xx 4 car Class 3xx 4 car Class 3xx 4 car Class 3xx	60 min sinoral 713 65 min sinoral 65 min sinoral 60 min sinoral 70 min sinoral	- Whiteless, Poetstorough - (Ulesseld, You C., (Ul	Coss-reference with East of Leach TISS (YZ). One direction only, No equivalent service from York by this route in the morning peak Cross-reference with Leach TISS (XII) Cross-reference with Leach TISS (XII) Cross-reference with Leach TISS (XIIP) Cross-reference with Leach TISS (XIIP) Cross-reference with Leach TISS (XIIP) Cross-reference with Septided Morn TISS (XIII) Cross-reference with Septided Morn TISS (XIIII) Cross-reference with Septided Morn TISS (XIIIII) Cross-reference with Septided Morn TISS (XIIIIIIIII) Cross-reference with Septided Morn TISS (XIIIIIIIIIIIIIIIIIIIIIIIIIIIIIIIIII
Y2 Y3 Y4 Y5 Y6 Y7 Y17 Y17 Y8a Option Y8b Option Y9	Leeds Huddersfield Doncaster Doncaster Doncaster Sheffield	York (via Michelefield Wakefield Westgate) Lends (via Wakefield Westgate) Half Half Scuribrope	Yorkshire local	Afternoon high peak hour only All day All day High peak hour only High peak hour only All day	4 car Class 319 4 car Class 319 2 car Class 144/15c 4 car Class 144/15c 4 car Class 3 ax 24 car Class 156 204 car Class 156	60 min simonal 713 60 min simonal 60 min simonal 60 min simonal 60 min simonal 714 715 715 715 715 715 715 715 715 715 715	- Whiteless, Poetstrooph - (Clifested), You - (Cli	Cross reference with East of Leads (TSS CG). One direction only, No equivalent service from York by the route in the monthing peak. Cooks reference with East of Leads (TSS CG). One direction only, No equivalent service from York by the route in the monthing peak. Cooks reference with East (TSS CG). Cross reference with Seaffeld Steep (TSS CG).
Y2 Y3 Y4 Y5 Y6 Y7 Y7 Y17 Y8 Option Y8 Option Y9 Y10 Option Y10 Opt	Leeds Huddersfield Doncaster Doncaster Doncaster Sheffield	You'r cu Mickelendol Wysefreide Wesspase Leens'r cu Waserfeid Wesspase Admirk cu Stuffeid	Yorkshire local	Afternoon high peak hour only All day All day High peak hour only High peak hour only All day All day All day All day All day All day	4 car Class 319 4 car Class 319 2 car Class 149/15e 4 car Class 30x 4 car Class 50x 4 car Class 50x 4 car Class 50x 2 car Class 50x 4 car Class 50x 5 car Class 50x 5 car Class 50x 5 car Class 519 5 car Class 159 5 car Class 150 5 car Clas	60 min simonal 763 763 min simonal 60 min simonal 60 min simonal 764 764 765 765 766 766 767 767 767 767 767 767	- Whiteless, Poetscorogh (Villessel, Pvice) - (Villessel, Villessel, Pvice) - (Villessel, Villessel, Pvice) - (Villessel, Villessel, Pvice) - (Villessel, Villessel, Vi	Cross reference with East of Least TISS (TZ). One direction only. No equivalent service from York by the roste in the monthing peak. Cross-reference with Leach TISS (DZ). Cross-reference with Staffeld North TISS (SHI).
Y10b Option Y10c Option Y11	Leeds Huddersfield Doncaster Doncaster Doncaster Sheffield	York (via Michelefield Wakefield Westgate) Lends (via Wakefield Westgate) Half Half Scuribrope	Yorkshire local	Afternoon high peak hour only All day All day High peak hour only High peak hour only All day All day All day All day All day All day	Acor Chos 319 Acor Chos 319 2 car Chos 319 2 car Chos 319 2 car Chos 140* [fe A car Chos 30x A car Chos 310 B car Chos 310 B car Chos 310 B car Chos 310 A car Chos 310	60 min simonal 763 63 men simonal 60 men simonal 60 men simonal 60 min simonal 763 764 765 765 765 765 765 765 765 765 765 765	- Whitelease, Poetscorogh (Wested), You C.,	Cross reference with East of Leads (TSS (TZ). One direction only, No equivalent service from York by this route in the montain peak Cross reference with Leads (TSS (TS)) Cross reference with East
Y10b Option	Leads tradsentield Doncaster Doncaster Doncaster Doncaster Scheffeld	You'r cu Mickelendol Wysefreide Wesspase Leens'r cu Waserfeid Wesspase Admirk cu Stuffeid	Yorkshire local	Alternoon high peak hour only Alt day Alt day Alt day High peak hour only High peak hour only Alt day	4 car Class 319 4 car Class 319 7 car Class 1491 fts 1 car Class 1491 4 car Class 1491 24 car Class 159 24 car Class 159 24 car Class 159 24 car Class 159 4 ca	60 min sinoral 713 60 min sinoral 61 min sinoral 62 min sinoral 63 min sinoral 63 min sinoral 64 min sinoral 65 min sinoral 65 min sinoral 65 min sinoral 60 min sinoral 60 min sinoral 60 min sinoral 60 min sinoral	- Whiteless, Poetbrough - (Chlesself, You, - Chlesself, You, - Chlesself, You, - Chlesself, You, - Washeld Krigsel, Washeld Westpate - Washeld Krigsel, Washeld Westpate - Doccaster, Bentley, Aduks, Son Elmand, Fizzellian, Sandal and Agingy Walaniel Westpate, Outroock, Leeth - Doccaster, Bentley, Aduks, Son Elmand, Fizzellian, Social and Agingy Walaniel Westpate, Outroock, Leeth - Doccaster, Bentley, Aduks, Son Elmand, Fizzellian, Social and Agingy Walaniel Westpate, Outroock, Leeth - Doccaster, Bentley, Aduks, Son Elmand, Fizzellian, Social and Agingy Walaniel Westpate, Outroock, Leeth - Monthly Control, Colon Mentley, Chrosolt, Colon Mentley, Chrosolt, Colon Contribute, Doccaster, Colon Contribute, Doccaster, Monthly - Contribute, Doccaster, Monthly - Contribute, Doccaster, Monthly - Contribute, Doccaster, Bentley, Aduks, Sooil Elmand, Fizzellian, Spatial and Agingy Walaniel Westpate, Outroock, Leeth - Constitute, Doccaster, Bentley, Aduks, Sooil Elmand, Fizzellian, Spatial and Agingy Walaniel Westpate, Outroock, Leeth - Constitute, Doccaster, Bentley, Aduks, Sooil Elmand, Fizzellian, Spatial and Agingy Walaniel Westpate, Outroock, Leeth - Constitute, Doccaster, Bentley, Aduks, Sooil Elmand, Fizzellian, Spatial and Agingy Walaniel Westpate, Outroock, Leeth	Cross reference with East of Leads (TSS CTZ). One direction only, No equivalent service from York by this route in the monining peak. Cross reference with Leads (TSS ISD) Cross reference with Leads (TSS ISD) Cross reference with East (TSS ISD) Cross reference with East (TSS ISD) Cross reference with Softward (TSS ISD) Cross
Y10b Option Y10c Option Y11 Y12 Option	Leads tradsentield Doncaster Doncaster Doncaster Doncaster Scheffeld	You's via Mickelendal Washerfald Wesspare Lends (via Washerfald Wesspare) Scanflorge Advance (via Washerfald Wesspare) Lends (via December) Lends (via Washerfald Wesspare) Lends (via December) Lends (via Washerfald Wesspare) Lends (via W	Yorkshire local	Alternoon high peak hour only Alt day Alt day Helph peak hour only Helph peak hour only Helph peak hour only Alt day	Lear Class 319 Lear Class 319 Lear Class 319 Lear Class 1401 Lear Class 1401 Lear Class 1401 Lear Class 1401 Lear Class 1402 Lear Class 1402 Lear Class 1402 Lear Class 1403 Lear Class 1403 Lear Class 1403 Lear Class 1403 Lear Class 1404 Lear Class 3104 L	60 min strand 70 min strand 60 min strand	Whatleson, Prostorough (Unitessels, Post (Unitessels, Post (Unitessels, Post (Unitessels, Post (Unitessels, Post (Unitessels, Post (Post (P	Cross reference with East of Leach TISS (172). One direction only, No equivalent service from York by this route in the monining peak. Cross reference with Leach TISS (102) Cross reference with Leach TISS (102) Cross reference with Leach TISS (102) Cross reference with Section T
Y10b Option	Leads Haddensteld Doncaster Doncaster Uncaster U	You's Cas Michaeledd Washeldd Westpate) Leads for Washeldd Westpate Jacobs	Yestables boal	Alternoon high geak hour only Alt day Alt day Help, peak hour only Help, peak hour only Help, peak hour only Help, peak hour only Alt day	Lear Class 319 Lear Class 319 Jean Class 1401 Lear Class 140	60 min sinonal 73 60 min sinonal 60 min sinonal 60 min sinonal 60 min sinonal 70 70 70 70 70 70 70 70 70 70 70 70 70	- Windinean, Poetdorough - (Cilibeathy, 1944) - (Cilibeathy, 1944) - Wilderfeld Kristans, Walderfeld Kristans - Wilderfeld Kristans, Walderfeld Kristans - Wilderfeld Kristans, Walderfeld Kristans - Wilderfeld Kristans, Walderfeld Kristans, Walderfeld Westpan, Oxford Leeth - Dorcaster, Berstey, Admick, Soon Binnat, Fizzullian, Sould and Agingg Walderfeld Westpan, Oxford Leeth - Wilderfeld Kristans, Walderfeld Kristans, Walderfeld Westpan, Oxford Leeth - Monothore, Fizzullian, Sandria and Aginga, Walderfeld Westpan, Oxford Leeth - Monothore, Fizzullian, Sandria and Aginga, Walderfeld Westpan, Oxford Leeth - Monothore, Fizzullian, Sandria and Aginga, Walderfeld Westpan, Oxford Leeth - Monothore, Fizzullian, Sandria and Aginga, Walderfeld Westpan, Oxford Leeth - Monothore, Fizzullian, Sandria and Aginga, Walderfeld Westpan, Oxford Leeth - Monothore, Fizzullian, Sandria and Aginga, Walderfeld Westpan, Oxford Leeth - Consistency, Dorcaster, Kohn, Sandria, Leeth - Consistency, Dorcaster, Kohn, Sandria, Adex, South Einstell, Fizzullian, Sandria and Aginga, Walderfeld Westpan, Oxford Leeth - Dorcaster, Kohn, Sandria, - Liebsack, Yost -	Cross reference with East of Least (TSS 102). One direction only, No equivalent service from York by the roste in the monthing peak. Cross reference with Leach (TSS 102). Cross reference with Leach (TSS 102). Cross reference with East (TSS 102). Cross refe
Y10b Option Y10c Option Y11 Y12 Option	Leads tradsentield Doncaster Doncaster Doncaster Doncaster Scheffeld	You're va Michaelendi Viyalendei Viergatei Lesen's va Wasenfeid Viergatei Lesen's va Diesenfeid Advision Lesen's va Diesenfeid Virol va Diesenfeid	Yeardarie bool	Alternoon high peak hour only All day	Lear Claus 319 Lear Claus 319 Joer Claus 1401/56 Lear Claus 319 Joer Claus 1401/56 Lear Claus 340 Lear Claus 150 Lear Claus 15	60 min internal 73 50 min istancial 60 min istancial 60 min istancial 60 min istancial 70 m	- Whitelease, Poetscorough - (Lifeliasele, Poetscorough) - (Lifel	Cross reference with East of Leach TISS (172). One direction only, No equivalent service from York by this route in the monining peak. Cross reference with Leach TISS (102) Cross reference with Leach TISS (102) Cross reference with Leach TISS (102) Cross reference with Section T
Y10b Option Y10c Option Y11c Option Y11 Y12 Option Y13a Option Y14a Option Y14b Option Y14b Option Y16 NE1 NE2 NE3	Leads Haddensledd Donosater Concaster Smelledd	You'k cu Mickelendol Washerfeld Wesspate) Leen's via Document of Leen's Leen's via Document of Leen's	Vendario botal	Alternoon high peak hour only Alt day	Lear Claus 319 Lear Claus 319 Joer Claus 1401/E Lear Claus 319 Joer Claus 1401/E Lear Claus 319 Lear Claus 1401/E Lear Claus 310 Lear Claus 510 Lear Claus 5	60 min simonal 50 min simonal 60 min simonal 60 min simonal 60 min simonal 70 min	- Whitelease, Poetscorough - (Lifeliasele), You's - (Lifeliasele),	Cross reference with East of Least (TSS 102). One direction only. No equivalent service from York by this route in the monning peak. Cross-reference with Leach (TSS 001). Cross-reference with Each (TSS 001). Cross-reference with Section (T
Y10b Option	Leodis Haddenolidd Doncaster Chrocaster Chrocaster Shelfield Shelfield Shelfield Shelfield Shelfield Shelfield Doncaster Chrocaster Doncaster Doncaster Doncaster Doncaster Doncaster Doncaster Doncaster Doncaster Doncaster Shelfield Shel	You's cua Miscielendo Wasterfeld Westgate) Lesson is ou Wasterfeld Westgate) Lesson is output Lesson is outp	Youtshire boal	Alternoon high peak hour only Alt day	Lear Chas 319 Lear Chas 319 Lear Chas 191 Lear Chas 192 Lear Chas 192 Lear Chas 192 Lear Chas 193 Lear Chas 194 Lear Chas 193 Lear Chas 194 Lear Chas 193 Lear Chas 194 Lear Chas 195 Lear Chas 1955 Lear Chas 1955 Lear Chas 1955 Lear Chas 1955	60 min simonal 70 min simonal 60 min simonal 60 min simonal 70 min	- Whitelease, Poetrocrough - (Villessel, Pvice) - (Westeld, Westeld, Westeld, Westeld) - (Westeld, Westeld,	Cross reference with East of Leach TISS (172). One direction only, No equivalent service from York by this route in the monining peak. Cross reference with Leach TISS (102) Cross reference with Leach TISS (102) Cross reference with Leach TISS (102) Cross reference with Section T
Y10b Option Y10c Option Y11c Option Y11 Y12 Option Y13a Option Y14a Option Y14b Option Y14b Option Y16 Y16 Y16 NE1 NE2 NE2 NE3	Leadin Haddenshid Donosater Concession Conce	You's (va Micstefedd) Washinded Westgate) Lestes (va Washinded Westgate) Hull Scortificopo Adulest (va Shaffinded Adulest (va Shaffinded) Lestes (via Washinded Westgate) Hull Goote Lestes (via Shaffinded) Lestes	Youtshire boal Norm East boal	Alterance high geals hour only Alt day	Lear Chas 319 Lear Chas 319 Lear Chas 119 Lear Chas 1401 Lear Chas 1402 Lear Chas 1402 Lear Chas 1402 Lear Chas 1403 Lear Chas 1404 Lear Chas	60 min simonal 70 min	Williams Proceedings Procedure Process Proces	Cross reference with East of Least (TSS 102). One direction only. No equivalent service from York by this route in the monning peak. Cross-reference with Leach (TSS 001). Cross-reference with Each (TSS 001). Cross-reference with Section (T
Y100 Option Y110 Option Y111 V120 Option Y131 Option Y138 Option Y138 Option Y138 Option Y148 Option Y148 Option Y148 Option Y148 Option Y150 Option Y150 NE1 NE2 NE3 NE4 NE6 NE6 NE7 NE8 NE8 NE8	Leadin Haddensteid Donosater Concaster Concast	You's (va Micstefedd) Washinded Westgate) Lesse's (va Washinded Westgate) Hull South-Pools Advice (va Shaffield) Advice (va Shaffield) Advice (va Shaffield) Lesse's (via Douaster) Hull Goole Van Kan Rotherham Central and Porsefest) Van's (va Shaffield) Advice (va Shaffield) Advice (va Shaffield) Hull Goole Van's (va Shaffield) Advice (va Shaffield) Barbo Auckland Darlington Darlington Darlington Darlington Darlington Darlington Darlington Darlington Holl Mashimotory Howards (va Darlington) Medications Howards (va Darlington)	Yorkshire boal North East boal	Alternoon high geals hour only Alt day Alt day Alt day Help peak hour only Help peak hour only Alt day	Lear Class 319 Lear Class 319 Lear Class 130 Lear Class 130 Lear Class 1401 Lear Class 1401 Lear Class 1401 Lear Class 140 Lear Class 140 Lear Class 140 Lear Class 150 Lea	60 min sterond 70 min	- Whiteless, Poetborough - (Cilibeath, You Method Westate) - Water (Cilibeath, You Method Westate) - Water (Cilibeath, You Method Westate) - Water (Cilibeath, You Method Westate) - Docusater Bentley, Admick, Soon Elmand, Fizurillam, Standal and Agingg Walesfeld Westgate, Outwood, Leeth - Docusater, Bentley, Admick, Soon Elmand, Fizurillam, Standal and Agingg Walesfeld Westgate, Outwood, Leeth - Monorhope, Fifterfillam, Special and Aginga, Walesfeld Westgate, Outwood, Leeth - Monorhope, Fifterfillam, Special and Aginga, Walesfeld Westgate, Outwood, Leeth - Monorhope, Fifterfillam, Special and Aginga, Walesfeld Westgate, Outwood, Leeth - Monorhope, Fifterfillam, Special and Aginga, Walesfeld Westgate, Outwood, Leeth - Monorhope, Fifterfillam, Special and Aginga, Walesfeld Westgate, Outwood, Leeth - Monorhope, Fifterfillam, Special and Aginga, Walesfeld Westgate, Outwood, Leeth - Monorhope, Fifterfillam, Special and Aginga, Walesfeld Westgate, Outwood, Leeth - Monorhope, Fifterfillam, Special and Aginga, Walesfeld Westgate, Outwood, Leeth - Contribution, Docusater, Gentley, Advision, - Contribution, Docusater, Gentley, Contribution, - Contribution, Contribution, - C	Cross reference with East of Least (TSS 102). One direction only. No equivalent service from York by this route in the monning peak. Cross-reference with Leach (TSS 001). Cross-reference with Each (TSS 001). Cross-reference with Section (T
Y10b Option Y10c Option Y11c Option Y11 Y12 Option Y13a Option Y14a Option Y14b Option Y14b Option Y16 Y16 Y16 NE1 NE2 NE2 NE3	Leods Haddendod Chocaster Choca	You're va Michaelendo Washerfeld Wesspate) Leans's via December Leans's via Leans's via Leans's Lea	Vendarber boral Vendarber borander b	Alterance high geals hour only Alt day	Lear Class 319 Lear Class 319 Lear Class 319 Lear Class 1401fe Lear Class 319 Lear Class 1401fe Lear Class 310	60 min internal 30 min	- Windingson, Prostorough - (Cilledeath, Young) - (Cilledeath, Young) - Windingson, Walderlief Westgate - Walderlief Westgate, Chancool, Leeds - Wondrome, Fizerillian, Sanda and Applicing, Walderlief Westgate, Chancool, Leeds - Monothour, Fizerillian, Sanda and Applicing, Walderlief Westgate, Walderlief Westgate, Chancool, Leeds - Monothour, Fizerillian, Sanda and Applicing, Walderlief Westgate, Chancool, Leeds - Monothour, Fizerillian, Sanda and Applicing, Walderlief Westgate, Chancool, Leeds - Monothour, Fizerillian, Sanda and Applicing, Walderlief Westgate, Chancool, Leeds - Monothour, Fizerillian, Sanda and Applicing, Walderlief Westgate, Chancool, Leeds - Massachwalt, Oroccaster, Colors, - Constitution, Dorocaster, Colors, - Colors, Color	Cross reference with East of Least (TSS 102). One direction only. No equivalent service from York by the route in the monthing peak Cross reference with Leach (TSS 102). Cross reference with Leach (TSS 102). Cross reference with Southerd Strong (TSS 102). Cross reference with So
1100	Leadin Haddensteid Donosater Concaster Concast	You's (va Micstefedd) Washinded Westgate) Lesse's (va Washinded Westgate) Hull South-Pools Advice (va Shaffield) Advice (va Shaffield) Advice (va Shaffield) Lesse's (via Douaster) Hull Goole Van Kan Rotherham Central and Porsefest) Van's (va Shaffield) Advice (va Shaffield) Advice (va Shaffield) Hull Goole Van's (va Shaffield) Advice (va Shaffield) Barbo Auckland Darlington Darlington Darlington Darlington Darlington Darlington Darlington Darlington Holl Mashimotory Howards (va Darlington) Medications Howards (va Darlington)	Youtshire boal North East boal	Alternoon high peak hour only Alt day	Lear Class 319 Lear Class 319 Lear Class 319 Lear Class 1401fe Lear Class 319 Lear Class 1401fe Lear Class 310	60 min informat 712 Col min informat Col	- Windingson, Poetschorough - (Willease, Poetschorough) - (Willease, Willease, Willease) - Dorcaster, Berley, Admick, Soon Elmand, Fizerillam, Sandal and Agingg Walefeld Westgate, Outsood, Leeds - Dorcaster, Berley, Admick, Soon Elmand, Fizerillam, Sandal and Agingg Walefeld Westgate, Outsood, Leeds - Williams, Walefeld, Williams, Walefeld, Westgate, Outsood, Leeds - Monorhough, Fizerillam, Sandal and Agingg, Walefeld Westgate, Outsood, Leeds - Monorhough, Elmandin, Sandal and Agingg, Walefeld Westgate, Outsood, Leeds - Monorhough, Elmandin, Sandal and Agingg, Walefeld Westgate, Outsood, Leeds - Williams, Walefeld, Walefeld, Westgate, Outsood, Leeds - Williams, Walefeld, Walefeld, Westgate, Outsood, Leeds - Considerable, Dorcaster, Karley, Admick, - Considerable, Dorcaster, Markey, Admick, - Considerable, Dorcaster, Berley, Admick, - Considerable, Outsood, Walefeld, Wale	Cross reference with East of Least (TSS 172). One direction only. No equivalent service from York by the roste in the monthing peak. Cross reference with Leach (TSS 101). Cross reference with Leach (TSS 101). Cross reference with East (TSS 102). Cross refe
Y100	Leods Haddendidd Donoster Donoster Sentidd S	You'k ca Michaelendo Washefield Wesspate) Leanis via Washefield Adlack Leanis via December Julia Leanis Lean	Youtshire boal North East boal Scotland boal Scotland boal	Alternoon high peak hour only Alt day	Lear Ches 319 Lear Ches 319 Lear Ches 319 Lear Ches 1401 Lear Ches 319 Lear Ches 1401 Lear Ches 310	60 min informal 70 min informal 60 min informal 60 min informal 70 min informal 71 min informal 72 min informal 73 min informal 74 min informal 75 min informal 76 min informal 77 min informal 78 min informal 79 min informal 70 min informal 71 min informal 72 min informal 73 min informal 74 min informal 75 min informal 76 min informal 77 min informal 78 min informal 79 min informal 70 min informal 70 min informal 71 min informal 72 min informal 73 min informal 74 min informal 75 min informal 76 min informal 77 min informal 78 min informal 79 min informal 70 min informal 70 min informal 71 min informal 72 min informal 73 min informal 74 min informal 75 min informal 76 min informal 77 min informal 78 min informal 79 min informal 70 min informal 70 min informal 71 min informal 72 min informal 73 min informal 74 min informal 75 min informal 76 min informal 77 min informal 78 min informal 79 min informal 70 min informal 71 min informal 72 min informal 73 min informal 74 min informal 75 min informal 76 min informal 77 min informal 78 min informal 79 min informal 70 min	Williamse, Poetrocough Circlester, Poet	Cross reference with East of Least (TSS 102). One direction only, No equivalent service from York by this route in the monitring peak Cross reference with Leach (TSS 103) Cross reference with Leach (TSS 103) Cross reference with East (TSS 103) Cross reference with Shefflet State (TSS 103) Cross re
1100	Leodis Heddendid Donosater Chrocaster Chrocaster Chrocaster Seeting Se	You'k cu Makederdol You'k va Makederdol Jesen's va Wasefeld Westgate Lesen's via Wasefeld Lesen's via	Yorkshire boal North Earl boal Southed boal Southed boal Southed boal Southed boal Southed boal Southed boal	Alternoon high geals hour only Alt day	Lear Chas 199 Lear Chas 199 Lear Chas 199 Lear Chas 190 Le	60 min sinanul 30 min	- Whiteless, Poetrocough - (Unitessel), You Acids Soot Bread Fixedists Washeld Kingsel. Washeld Westpate - Washeld Kingsel. Washeld Westpate - Doccaster, Berley, Aduks, Soon Bread Fixedists. Sorial and Agings Washeld Westpate, Outnoot, Leets - Doccaster, Berley, Aduks, Soon Bread Fixedists. Sorial and Agings Washeld Westpate, Outnoot, Leets - Doccaster, Berley, Aduks, Soon Bread Fixedists Sorial Social So	Cross reference with East of Least (TSS 102). One direction only, No equivalent service from York by this roate in the monitring peak Copposition (Copposition of the Copposition of the
1710 Option 1710 Option 1710 Option 1710 Option 1711 Option 1711 Option 1712 Option 1712 Option 1712 Option 1714 Optio	Leods Haddenfold Chockster Chockster Chockster Chockster Shelfeld Shelf	You're Albesderfold Viyolerfold Westpate Leans's via Washerfold Westpate Leans's via Demanter Took to a Rotenham Cernal and Powerford Took via Demanter Took via D	Yorkshire boal Norm Base boal Societaed boal Societaed boal Societaed boal Societaed boal Societaed boal Societaed boal	Alternoon high peak hour only Alt day	Lear Class 319 Lear Class 319 Lear Class 139 Lear Class 1401fe Lear Class 1401 Lear Class 1400	60 min sinoral 50 min sinoral	- Windlinson, Prostorough - (Cillestein, P. Vol (Wilson, P. Vol.) - Wilson, Walderline Westpate - Wilson, Walderline Westpate - Wilson, Walderline Westpate - Wilson, Walderline Westpate - Docustate Berlay, Admick, Som Elmatel, Tizvallian, Sandal and Agingg Walderlid Westpate, Outwood, Leeth - Docustate, Berlay, Admick, Som Elmatel, Tizvallian, Sandal and Agingg Walderline Westpate, Outwood, Leeth - Woodney, Admick, Som Elmatel, Tizvallian, Sandal and Agingg, Walderline Westpate, Outwood, Leeth - Monthough, Effective Sandal, Sandal, Walderline Westpate, Outwood, Leeth - Monthough, Effective Sandal, Sandal, Walderline Westpate, Outwood, Leeth - Monthough, Effective Color, - Massachael, Docuster, Color, - Considerup, Docuster, Markey, Admic, - Considerup, Docuster, Color, - Considerup, Docuster, Markey, Admic, - Considerup, Markey, Admic, - C	Cross reference with East of Least (TSS 102). One direction only, No equivalent service from York by this roate in the monitring peak Copposition (Copposition of the Copposition of the
Y100	Leods Haddended Chocaster Chocaster Chocaster Stretch Stretch	You're ua Michaelendi Washerfald Westgate Leends via Washerfald Leends via December Leends via Washerfald Leends via December Via Via Leends December Via Via Leends December Via Via Leends December Via Via Leends Leends Leends Leends Leends Leends Leends via Desember Leend	Yestables boal Nebra Basa boal Scattered boal Scattered boal Scattered boal Scattered boal	Alternoon high peak hour only Alt day	Lear Class 319 Lear Class 319 Lear Class 319 Lear Class 1401 file Lear Class 1401 file Lear Class 1401 file Lear Class 1401 file Lear Class 1401 Lear Class 14	60 min sinanul 61 min sinanul 63 min sinanul 64 min sinanul 65 min sinanul 66 min sinanul 66 min sinanul 67 min sinanul 68 min sinanul 69 min sinanul 69 min sinanul 60 min	- Windlasse, Postorough - (Westerle Kristans Waterlett Westerlet - Waterlett Kristans Waterlett Kristans - Waterlett Kristans Waterlett Kristans - Waterlett Kristans Waterlett Kristans - Docusatine Bentley, Admick, Som Brinsell Fizzellism, Sandal and Agingg Walerlett Westger, Outwood, Leeth - Docusatine Bentley, Admick, Som Brinsell, Fizzellism, Sould and Agingg Walerlett Westger, Outwood, Leeth - Waterlett, Water	Cross reference with East of Least (TSS 102). One direction only, No equivalent service from York by this roate in the monitring peak Copposition (Copposition of the Copposition of the
1716 Option 7716 Option 7717 Option 7717 Option 7717 Option 7717 Option 7718 O	Leadin Haddenfold Concaster Concaste	You'ce Ablackeford) Washington's Washington	Vendarber boral Norm Eart bora	Alternoon high peak hour only Alt day	Lear Class 319 Lear Class 319 Lear Class 319 Lear Class 1401fe Lear Class 319 Lear Class 1401fe Lear Class 310	60 min sinand 60	Williams Protections Protection Pro	Cross reference with East of Least (TSS 102). One direction only. No equivalent service from York by this route in the monthing peak Cross reference with Leach (TSS 103). Cross reference with Leach (TSS 103). Cross reference with Leach (TSS 103). Cross reference with East (TSS 103). Cross refe
1710 Option 1710 Option 1710 Option 1710 Option 1711 Option 1711 Option 1712 Option 1712 Option 1712 Option 1714 Optio	Leods Industrial Indus	You'k cu Makedendol Washerfeld Wesspate) Leen's via Documente') Leen's via Documente's via Documen	Yorkshire boal North Earl boa	Alternoon high peak hour only Alt day	Lear Ches 319 Le	60 min informal 30 min informal 50 min	L. Windissea, Poetscorough (. (Messeath, You Acad.) (. (Messeath, Yo	Cross reference with East of Least (TSS 172). One direction only, No equivalent service from York by this roote in the monitring peak Consor reference with Leach (TSS 101). Cross-reference with Leach (TSS 101). Cross-reference with State (TSS 101). Cross-reference with MML (TSS 101). Cross-reference wi
1716 Option 7716 Option 7717 Option 7717 Option 7717 Option 7717 Option 7718 O	Leodis Haddenolarid Doncaster Doncaster Concaster Concaster Sended Sende	You'k cu Makedendol You'k va Makedendol Versafried Werspare Leen's va Wasefried Werspare Leen's via Devastery Vall Gooden Leen's via Devastery Vall Vall Gooden Leen's via Devastery Vall Gooden Leen's via Devastery Vall Gooden Leen's via Devastery Leen's via Devastery Vall Gooden Leen's via Devastery Leen's via Devastery Vall Gooden Leen's via Devastery Leen's via Devastery Leen's via Devastery Vall Gooden Leen's via Devastery Leen's via Devastery Leen's via Devastery Leen's via Devastery Vall Gooden Wooden's Gooden's Gooden's Gooden's Leen's via Devastery Leen's via D	Yorkshire boal North East boal Socioted boal Freight Freight Freight Freight	Alternoon high peak hour only Alt day	Lear Chairs 319 Lear Chairs 319 Lear Chairs 1401 Lear Cha	60 min informal 50 min	- Whatlesse, Prostorough - (Unitesse), You Acid Washeld Krispase Washeld Westpase - Washeld Krispase Washeld Westpase - Washeld Krispase Washeld Westpase - Washeld Robert Washeld Washeld Westpase - Washeld Washeld Washeld Washeld Westpase - Washeld W	Cross reference with East of Least (TSS 102). One direction only. No equivalent service from York by this route in the monning peak Consor reference with Leach (TSS 103). Cross-reference with Leach (TSS 103). Cross-reference with Steffeld Short (TSS 104). Cross-refer
\(\text{VIGD Option } \) \(\text{VIGD Option } \) \(\text{VIGD Option } \) \(\text{VIII } \) \(\text{VIGD Option } \) \(\text{VIII } \) \(\text{VIGD Option } \) \(\te	Leodis Haddendidd Doncaster Chocaster Chocaster Chocaster Sentidd Sent	You'k cu Makedendol You'k va Makedendol Versteinder Wersteinder Lensin vo Wasterfeid Wersteinder Lensin vo Wasterfeid Wersteinder Lensin vo Wasterfeid Wersteinder Lensin vo Wasterfeid Wersteinder Lensin vie Wasterfeid wasterfeid Lensin vie	Yorkshire boal Norm East boal Norm E	Alternoon high peak hour only Alt day	Lear Chas 319 Lear Chas 319 Lear Chas 149 Lear Chas 159 Lear Chas 150 Le	60 min informal 50 min	- With Indiana, Prostorough - (Lifesteels, You Watch - (Lifesteels, You Watch - Watch	Cross reference with East of Least (TSS 102). One direction only. No equivalent service from York by this route in the monning peak Consor reference with Leach (TSS 103). Cross-reference with Leach (TSS 103). Cross-reference with Steffeld Short (TSS 104). Cross-refer
\(\text{VIGD Option } \) \(\text{VIGD Option } \) \(\text{VIGD Option } \) \(\text{VIII } \) \(\text{VIGD Option } \) \(\text{VIII } \) \(\	Leading Haddernided Chocuster Haddernided Chocuster Chocuster Stretched Chocuster Stretched Stre	Vroit vos Michaelendi Vivolarielat Vivergate Lesents vos Waterfeldt Vivergate Lesents vos Domanter Vos Lesents Lesents Vos L	Yorkshire boal Norman Bara boal Norm	Alternoon high peak hour only Alt day	Lear Class 319 Lear Class 319 Lear Class 319 Lear Class 1401 Lear Class 150	60 min internal 30 min internal 40 min	Wilder Company Western West	Cross reference with East of Leach (TSS LTS). One direction only, No equivalent service from York by the roate in the monining peak. Cooks reference with Leach (TSS LTS). Cooks reference with East (TSS LTS). Cross reference with MALE, (TSS LTS).
VIDE	Leads Independed Chockster Independed Chockster Independed Chockster Stretched Stretch	Vrolt voa Michaelendi Vrolt voa Michaelendi Vrolt voa Wasenfeld Versignate Leends voa Wasenfeld Versignate Vrolt voa Boerbenham Cererial and Possefenate Dourcaster Leends voa Boerbenham Modelmont Woodborn Woodborn Woodborn Gestebruigh Gestebru	Yorkshire boal North East boal	Alternoon high peak hour only Alt day	Lear Class 319 Lear Class 319 Lear Class 319 Lear Class 1401fe Lear Class 1401fe Lear Class 1401fe Lear Class 1401fe Lear Class 1401 Lear Clas	60 min sinanul 30 min	Wilder Company Western West	Cross reference with East of Least (TSS 172). One direction only, No equivalent service from York by this route in the monining peak Concerningment and Least (TSS 161). Cross-reference with Leach (TSS 101). Cross-reference with East (TSS 105). Cross-reference with East (TSS 105). Cross-reference with Steffeld Stoff (TSS 1614). Cross-reference with Steffeld Stoff (TSS 1614)
\(\text{VIGD Option } \) \(\text{VIGD Option } \) \(\text{VIGD Option } \) \(\text{VIII } \) \(\text{VIGD Option } \) \(\text{VIII } \) \(\	Leods Industrial Indus	You're Las Mackelends You're Las Mackelends Leach to W Washinde Westgaste) Leach to W December (Advance Leach to W December (You know December (You know December (Carrier and Possefacts) You know December (Zasingon Davingon Davingon December (Jasingon Davingon Mackedonoph Leach Leach Mackedonoph Leach Leach Leach Leach Dorncaster Vende Dorncaster Ve	Yorkshire boal Norm East boal Norm E	Alternoon high peak hour only Alt day	Lear Chas 319 Lear Chas 319 Lear Chas 319 Lear Chas 1401 Lear Chas 319 Lear Chas 1401 Lear Chas 310	60 min informat 30 min informat 40 min	L. Windinean, Processory L. (Willeam, P. Van Standard, Waldeld Windstein L. (Willeam, P. Van Standard, Waldeld Windstein Doccaster, Berley, Admick, Soon Efernal, Fizzelliam, Sandal and Agingg Waldeld Westgate, Onwood, Leeth Doccaster, Berley, Admick, Soon Efernal, Fizzelliam, Sandal and Agingg Waldeld Westgate, Onwood, Leeth Doccaster, Berley, Admick, Soon Efernal, Fizzelliam, Sandal and Agingg Waldeld Westgate, Onwood, Leeth Doccaster, Berley, Admick, Soon Efernal, Fizzelliam, Sandal and Agingg Waldeld Westgate, Onwood, Leeth Monthouse, Fizzelliam, Sandal and Agingg, Waldeld Westgate, Onwood, Leeth Monthouse, Fizzelliam, Sandal and Agingg, Waldeld Westgate, Onwood, Leeth Monthouse, Fizzelliam, Sandal and Agingg, Waldeld Westgate, Onwood, Leeth Mescandard, Doccaster, Color. Massachard, Doccaster, Color. Contributy, Doccaster, Color. Color. Contributy, Doccaster, Color. Color	Cross reference with East of Least (TSS 102). One direction only, No equivalent service from York by this roate in the monitoring peak Coops reference with Leach (TSS 103). Cross reference with Leach (TSS 103). Cross reference with Leach (TSS 103). Cross reference with Staffeld North (TSS 194). Cross reference with Mall. (TSS 194).
VIDB	Leods Industrial Indus	You'k cu Makedendol Washefield Wesspate) Leen's via Washefield Vesagase) Leen's via Washefield Leen's via Documente John Common Common and Posentenent Via Via Robertonen Common and Posentenent Via Via Vashefielden Common and Posentenent Via Via Vashefielden Common and Posentenent Via Via Vashefielden North) Leen's via Documente John Common Common and Posentenent Via Via Vashefielden North) Leen's via Vashefielden North Leen's via Vashefielden Leen's via Vashefielden Leen's via Le	Yorkshire boal North Earl boal Societed b	Alternoon high peak hour only Alt day	Lear Class 319 Lear Class 319 Lear Class 319 Lear Class 1401 file Lear Class 319 Lear Class 1401 file Lear Class 310 Lear Clas	60 min information 30 min information 30 min information 31 min information 32 min information 33 min information 34 min information 35 min information 36 min information 36 min information 37 min information 38 min information 39 min information 30 min	L. Whitelean, Proctorough L. Chilleander, You Acid. L. Waterlied Krigans, Waterlied Westpate Docusater, Berling A, Admis, Soon Einman, Fizzellian, Sundal and Agingay Waterlied Westpate, Outnood, Leets Docusater, Berling A, Admis, Soon Einman, Fizzellian, Sundal and Agingay Waterlied Westpate, Outnood, Leets Docusater, Berling A, Admis, Soon Einman, Fizzellian, Social and Agingay Waterlied Westpate, Outnood, Leets Docusater, Berling A, Admis, Soon Einman, Fizzellian, Social and Agingay Waterlied Westpate, Outnood, Leets Docusater, Berling A, Admis, Soon Einman, Fizzellian, Social and Agingay Waterlied Westpate, Outnood, Leets Machinery, Company, Colore, Colore, Machinery, Colorester, Colorest	Cross reference with East of Leach (TSS (FE). One direction only, No equivalent service from York by this roote in the monitring peak Concernition with Leach (TSS (DI)). Cross-reference with Leach (TSS (DI)). Cross-reference with Each (TSS (DI)). Cross-reference with Staffeld (SI (TSS (SI)). Cross-reference with Staffeld (SI (SI
1710 Outcome 1710	Leading Leadin	You'k ca Mackeferdol Vivalended Westgate Leans's via Washerded Westgate) Leans's via Washerded Westgate Leans's via Washerded Leans's via Devaratery Leans's via Bornardery Leans's via Leans's Leans's via Bornardery Leans'	Yorkshire boal Norn Bast boal Norn B	Alternoon high peak hour only Alt day	Lear Chas 198 Lear Chas 199 Le	60 min informal 50 min informa	- Uniformative Control Control - Uniformative Control - Uniformativ	Cross reference with East of Leach (TSS LTD). One direction only, No equivalent service from York by the route in the monining peak. Colors inference with East (ELE SECTION COLORS AND
1710 Output Out	Leadin Haddernided Chocaster Haddernided Chocaster Haddernided Chocaster Haddernided Chocaster Haddernided Chocaster Street Haddernided Chocaster Street Haddernided Chocaster Street Haddernided Chocaster Haddernided Choc	You're As Michaeland You're As Michaeland Verylanfield Vergate Leach to W Waterfield Vergate Leach to W Waterfield Vergate Leach (and Waterfield Vergate) Leach (and Decamber) You're (and Exchaeland Certain and Possetheat) You're (and Exchaeland Certain and Possetheat) You know Stockhour Certain and Possetheat) Harvaste (and Leach) Battop Auckland Darlington Medicalenoush Modelmoush Modelm	Yorkshire boal Norm East boal Norm E	Alternoon high peak hour only Alt day	Lear Class 319 Lear Class 319 Lear Class 149 Lear Class 159 Lear C	60 min strand 30 min stand 40 min stand 50 min stand 5	L. Wilderican, Procisional, Proceedings of the Commission of the C	Cross reference with East of Leach (TSS LTS). One direction only, No equivalent service from York by this roate in the monining peak. Cools reference with East (TSS LTS). Cools reference with East (TSS LTS). Cross reference with MAIL (TSS LTS).
1710 Oxford Oxf	Leadis Haddenoledd Donosater Haddenoledd Donosater Sentiedd Sentie	Vrol Kru Michaeland Vrolentia Westpate Leanin Kru Washerland Leanin Le	Yorkshire boal North East boal North	Alternoon high peak hour only Alt day	Lear Chairs 319 Lear Chairs 1919 Lear Chairs 1	60 min informal 20 min informal 30 min informal 31 min informal 32 min informal 33 min informal 34 min informal 35 min informal 36 min informal 37 min informal 38 min informal 39 min informal 30 min informal 30 min informal 30 min informal 31 min informal 32 min informal 33 min informal 34 min informal 35 min	L. Windbrace, Poetscrough L. (Waterland, Poetscrough L. (Waterland, Poetscrough) L. (Waterland, Poetscrough) L. Waterland, Poetscrough, Poetscrough) L. Waterland, Poetscrough, Poetscrough	Cross reference with East of Least (TSS 172). One direction only, No equivalent service from York by this route in the monining peak. Cross reference with Leach (TSS (DI). Cross reference with Leach (TSS (DI). Cross reference with East (TSS (DI). Cross reference with Staffeld North (TSS (SH)) Cross reference with Staffeld (TSS (SH)) Cross reference with MALE (TSS (SH)) Cross reference w
1710 Outcome 1710	Leodis Haddenoled Donosister Haddenoled Donosister Localister Sentition Donosister Sentition Sentition Sentition Sentition Sentition Sentition Donosister Donosister Sentition Donosister Europort Donosister Eu	Vool to a Michaeland Vool to a Michaeland Vestarfield Vestageate Leach to Waterfield Addack Leach to Waterfield Leach to Materfield Leach to Waterfield Leach to Waterfiel Leach to Waterfield Leach to Waterfield Leach to Waterfield	Yorkshire boal Norm East boal Norm E	Alternoon high peak hour only Alt day	Lear Chairs 319 Loar Chairs 119 Loar Chairs 119 Loar Chairs 119 Loar Chairs 119 Loar Chairs 140 156 Loar Chairs 140 156 Loar Chairs 140 156 Loar Chairs	60 min informal 50 min	Wildingson, Post Concepts Western Weste	Cross reference with East of Least (TSS 172). One direction only, No equivalent service from York by this route in the monining peak. Cross reference with Leach (TSS (DI). Cross reference with Leach (TSS (DI). Cross reference with East (TSS (DI). Cross reference with Staffeld North (TSS (SH)) Cross reference with Staffeld (TSS (SH)) Cross reference with MALE (TSS (SH)) Cross reference w
1710 00600 00600 07100 00600 07100	Leadies Haddernided Chocuster Haddernided Chocuster Chocuster Stretched Str	Vroit vos Michaelendo Vivolaridad Vivergate Lesento vos Waterfandi Lesento vos December Vosi Insi Bostentenero Ceressi and Porsentenero Vosi Insi Bostenero Vosi Insi Insi Insi Insi Insi Insi Insi In	Yorkshire bool North East bool Soothed boo	Alternoon high peak hour only Alt day	Lear Chairs 319 Lear Chairs 119 Lear Chairs 119 Lear Chairs 149 Lear Chairs 159 Lear Chairs 150 Lear C	60 min sinanul 50 min	L. Wilstalean, Proteinough L. Cillostean, P. Water L. Cillostean, P. Water L. Cillostean, P. Water L.	Cross reference with East of Least (TSS 172). One direction only, No equivalent service from York by this route in the monining peak. Cross reference with Leach (TSS (DI). Cross reference with Leach (TSS (DI). Cross reference with East (TSS (DI). Cross reference with Staffeld North (TSS (SH)) Cross reference with Staffeld (TSS (SH)) Cross reference with MALE (TSS (SH)) Cross reference w
1710 Output O	Leads Indescribed Chockster Indescribed Chockster Indescribed Chockster Stretched Stre	Vrol to a Mischelmid Vivolation Vivolation Lesson to Waterfield Addisclo Lesson to Waterfield Vivol to Statement Certain and Possetheat Vivol to Statement Certain and Possetheat Vivol to Statement Certain and Possetheat Vivol to Statement Certain Vivol to Statement Certain Vivol to Statement Certain Vivol to Statement Certain Vivol to Certain Vivol Vivol	Yorkshire bool North East bool Soothand bool Freight	Alternoon high peak hour only Alt day	Lear Class 319 Lear Class 319 Lear Class 149 Lear Class 159 Lear C	60 min sinanal 50 min sinanal	L. Windbrace, Protectionuph L. (Waterland, Protectionuph L. (Waterland, Protectionuph) L. (Waterland, Protectionuph) L. (Waterland, Protectionuph) Docusiant Bentley, Admick, Soon Binnand, Fizzullians, Sandal and Agingg Walerland Westpate, Outwood, Leeth Docusiant, Bentley, Admick, Soon Binnand, Fizzullians, Sandal and Agingg Walerland Westpate, Outwood, Leeth Docusiant, Bentley, Admick, Soon Binnand, Fizzullians, Sandal and Agingg Walerland Westpate, Outwood, Leeth Monthorper, Effectively, Admick, Soon Binnand, Fizzullians, Sandal and Agingg Walerland Westpate, Outwood, Leeth Monthorper, Effectively, Admick, Soon Binnand, Walerland, Walerlan	Cross reference with East of Least (TSS 172). One direction only, No equivalent service from York by this route in the monining peak. Cross reference with Leach (TSS (DI). Cross reference with Leach (TSS (DI). Cross reference with East (TSS (DI). Cross reference with Staffeld North (TSS (SH)) Cross reference with Staffeld (TSS (SH)) Cross reference with MALE (TSS (SH)) Cross reference w
1100 Option Opt	Leads Haddensledd Doncaster Haddensledd Doncaster Smitheld Doncaster Smitheld Smithe	Vool to a Michaeland Vool to a Michaeland Vestafield Vestageate Leach to Waterfield Addack Leach (via Document) Leach Leach Leach (via Document) Leach Leach Leach	Vendarber boral North East boral Societated boral Freight	Alternoon high peak hour only Alt day	Lear Ches 319 Lear Ches 310 Le	60 min informal 20 min informal 30 min informal 30 min informal 30 min informal 31 min informal 32 min informal 33 min informal 34 min informal 35 min informal 36 min informal 37 min informal 38 min informal 39 min informal 30 min	L. Windbrace, Protectorough L. (Wildbrace), York March Soot Element Fizuration, Stands and Agings Walended Westgate, Outwood, Leeth Docaster, Benkey, Admick, Soot Element, Fizuration, Stands and Agings Walended Westgate, Outwood, Leeth Docaster, Benkey, Admick, Soot Element, Fizuration, Stands and Agings Walended Westgate, Outwood, Leeth Docaster, Benkey, Admick, Soot Element, Fizuration, Sound and Agings Walended Westgate, Outwood, Leeth Monthough, Fizuration, Special and Agings, Walended Westgate, Outwood, Leeth Monthough, Fizuration, Special and Agings, Walended Westgate, Outwood, Leeth Monthough, Fizuration, Special and Agings, Walended Westgate, Outwood, Leeth Macadevalle, Oroccaster, Coline, Macadevalle, Oroccaster, Coline, Consistation, Docaster, Coline, Consistation, Docaster, Coline, Consistation, Docaster, Markey, Admick, Consistation, Docaster, Docaster, Markey, Admick, Consistation, Docaster, Docaster	Cross reference with East of Least (TSS 175). One direction only. No equivalent service from York by the roste in the montron peets Cross reference with Leach (TSS 105). Cross reference with Leach (TSS 105). Cross reference with Leach (TSS 105). Cross reference with East (TSS 105). Cross reference with Staffeld Note (TSS 105). Cross reference with Staffeld Staffeld (TSS 105). Cross reference with Staffeld Note (TSS 107). Cross reference with Mall. (TSS 107). Cross reference with Mall
1100 Option Opt	Jeeds Haddensledd Donosater Haddensledd Donosater Sentiedd Sentied	You're As Michaeland You're As Michaeland Versigned Westpasse Leach in Washerfald Westpasse Leach in Na Doncasser July Advance Leach in Na Doncasser July Leach Leach in Leach July Leach	Yorkshire boal North East boal N	Alternoon high peak hour only Alt day	Lear Class 319 Lear Class 319 Lear Class 319 Lear Class 1401 L	60 min informal 20 min informal 30 min informal 30 min informal 31 min informal 32 min informal 33 min informal 34 min informal 35 min informal 36 min informal 36 min informal 37 min informal 38 min informal 39 min informal 30 min	L. Windlasca, Prostorough L. Chillescale, T. Washed Washed Westpale L. Washed Krigans, Washed Westpale Docussin, Pening, Ashels, Son Binnal, Fizzellian, Sandal and Aginga Washed Westpale, Outcook Leets Docussin, Pening, Ashels, Son Binnal, Fizzellian, Sandal and Aginga Washed Westpale, Outcook Leets Docussin, Pening, Ashels, Son Binnal, Fizzellian, Social and Aginga Washed Westpale, Outcook Leets Docussin, Pening, Ashels, Son Binnal, Fizzellian, Social and Aginga Washed Westpale, Outcook Leets Docussin, Pening, Ashels, Son Binnal, Fizzellian, Social and Aginga Washed Westpale, Outcook Leets Monophysis, Colorate, Colorate, Social, Leets Leets Contributed, Postpale, Outcook, Leets Masaband, Docussin, Colorate, Social, Leets Leets Contributed, Postpale, Colorate, Social, Leets Leets Contributed, Postpale, Advised, Solid Elizabeth, Solid Binnal, Fizzellian, Sandal and Aginga Washed Westpale, Outcook, Leets Docussin, Vin Sandal, Leets Contributed, Postpale, Advised, Solid Elizabeth, Fizzellian, Sandal and Aginga Washed Westpale, Outcook, Leets Docussin, Vin Sandal, Leets Contributed, Postpale, Advised, Solid Elizabeth, Fizzellian, Sandal and Aginga Washed Westpale, Outcook, Leets Docussin, Vin Sandal, Leets Contributed, Postpale, Advised, Solid Elizabeth, Fizzellian, Sandal and Aginga Washed Westpale, Outcook, Leets Docussin, Vin Sandal, Leets Contributed, Postpale, Advised, Solid Elizabeth, Fizzellian, Sandal and Aginga Washed Westpale, Outcook, Leets Docussin, Vin Sandal, Leets Contributed, Postpale, Advised, Solid Elizabeth, Fizzellian, Sandal and Aginga Washed Westpale, Outcook, Leets Docussin, Vin Sandal, Leets Contributed, Postpale, Advised, Solid Elizabeth, Sandal, Leets Docussin, Vin Sandal, Leets Contributed, Postpale, Advised, Solid Elizabeth, Sandal, Leets Docussin, Vin Sandal, Leets Leets Contributed, Postpale, Advised, Solid Elizabeth, Sandal, Leets Leets Contributed, Postpale, Advised, Solid Elizabeth, Sandal, Leets Leets Contributed, Postpale, Advised, Sandal, Leets Leets Contributed, Postpale, Advis	Cross reference with East of Least (TSS 175). One direction only. No equivalent service from York by the roste in the montron peets Cross reference with Leach (TSS 105). Cross reference with Leach (TSS 105). Cross reference with Leach (TSS 105). Cross reference with East (TSS 105). Cross reference with Staffeld Note (TSS 105). Cross reference with Staffeld Staffeld (TSS 105). Cross reference with Staffeld Note (TSS 107). Cross reference with Mall. (TSS 107). Cross reference with Mall
Yide	Leads Haddernided Chocuster Haddernided Chocuster Chocuster Stretched Stret	You'k cas Makedendol You'k road Makedendol Jesen's via Wakedendol Lesen's via Wakedendol Westagaste Address's via Wakedendol Westagaste Lesen's via Wakedendol Westagaste Address's via Bonneares You'k via Bonneares Ton's (via Bonneares Ton's via Bonneares You'k via Sambendon Cereral and Porenteract) Via (via Sambendon Cereral and Porenteract) Description Sambendon Via Careral Advanced Southern Via Careral Advanced Southern Via Careral Advanced Southern Via Careral Via Careral Via Careral Via Careral Via Careral Southern Via Careral Via Carer	Yorkshire boal Norm East boal Norm E	Alternoon high peak hour only Alt day	Lear Chairs 319 Loar Chairs 119 Loar C	60 min information 50 min information 50 min information 50 min information 51 min information 52 min information 53 min information 53 min information 54 min information 55 min information 56 min information 57 min information 57 min information 58 min information 59 min information 50 min	L. Windlasca, Prostorough L. Cillascaler, You Marked L. Water St.	Cross reference with East of Least (TSS 175). One direction only. No equivalent service from York by the roste in the montron peets Cross reference with Leach (TSS 105). Cross reference with Leach (TSS 105). Cross reference with Leach (TSS 105). Cross reference with East (TSS 105). Cross reference with Staffeld Note (TSS 105). Cross reference with Staffeld Staffeld (TSS 105). Cross reference with Staffeld Note (TSS 107). Cross reference with Mall. (TSS 107). Cross reference with Mall
Yide	Leads Independed Deceaser Independed Deceaser Independed Deceaser Schelded Schelded Schelded Schelded Schelded Schelded Schelded Deceaser Independed Deceaser Independed Deceaser Independed Deceaser Independed Deceaser Independed In	Vrol to ablesderfold Vivolaridal Vivolaridal Vestpate Lesson to Waterfold Vestpate Lesson to Decastery Vost to Bostenberg Vost to Material Woodborn Vost to Bostenberg Vost to Material Vost to Material Vost Vost vost to Cartello in to Duringerol Vost to Material Vost	Yorkshire boal Norm East boal Solited boal Freight	Alternoon high peak hour only Alt day	Lear Chas 319 Lear Chas 199 Le	60 min sinanul 50 min	L. Windstean, Protectionuph L. Collessier, Policy Michael Westerse L. Williams C. Windstein Collessier, Policy Michael Westerse Docusiaris Bentley, Admick, Soon Binnadi, Fizzulliam, Sandal and Agingg Walefeld Westger. Outwood, Leeth Docusiaris Bentley, Admick, Soon Binnadi, Fizzulliam, Sandal and Agingg Walefeld Westger. Outwood, Leeth Docusiaris Bentley, Admick, Soon Binnadi, Fizzulliam, Sandal and Agingg Walefeld Westger. Outwood, Leeth Monothorpe, Fifzulliam, Sandal and Agingga, Walefeld Westger. Outwood, Leeth Monothorpe, Fifzulliam, Sandal and Agingga, Walefeld Westger. Outwood, Leeth Monothorpe, Fifzulliam, Sandal and Agingga, Walefeld Westger. Outwood, Leeth Monothorpe, Fifzulliam, Sandal and Agingga, Walefeld Westger. Outwood, Leeth Monothorpe, Fifzulliam, Sandal and Agingga, Walefeld Westger. Outwood, Leeth Monothorpe, Fifzulliam, Sandal and Agingga, Walefeld Westger. Outwood, Leeth Monothorpe, Collessier, Gentley, Admick, Malegariam, Collessier, Gentley, Admick, Constitution, Drovanter, Koff Sandal, Lifetaell, York Lifetaell, York Lifetaell, York Lifetaell, York Johnson, Drovanter, Koff Sandal, Lifetaell, York Johnson, Drovanter, K	Cross reference with East of Least (TSS 175). One direction only. No equivalent service from York by the roste in the montron peets Cross reference with Leach (TSS 105). Cross reference with Leach (TSS 105). Cross reference with Leach (TSS 105). Cross reference with East (TSS 105). Cross reference with Staffeld Note (TSS 105). Cross reference with Staffeld Staffeld (TSS 105). Cross reference with Staffeld Note (TSS 107). Cross reference with Mall. (TSS 107). Cross reference with Mall

ECML IPG

Confidential (IPG use or



APPENDIX C. Remit Specification



East Coast Mainline December 2020 Capacity Timetable Assessment Remit Specification

Document Control

Name: ECML 2020 Timetable Assessment

Version No: 1.01

Status:

Author: Matt Rice
Version Date: 18/11/2014
Security Level: Unrestricted



TABLE OF CONTENTS

1.	PROJECT (CONTENT	3
2.	PARAMETE	RS	6
3.	ASSUMPTION	ONS	8
4.	METHODOI	LOGY	10
5.	OUTPUTS.		11
6.	ROLES & R	ESPONSIBILITIES	13
APF	PENDIX A.	INFRASTRUCTURE AND TIMETABLE PLANNING RULE ASSUMPTIONS	14
APF	PENDIX B.	EAST COAST CONNECTIVITY SCHEMES	16
APF	PENDIX C.	CONTACT DETAILS	21
APF	ENDIX D.	ABBREVIATIONS	22



1. PROJECT CONTENT

1.1 Background

Network Rail has recently completed and published a report that outlines the capacity choices available on the ECML from 2020 onwards. The capacity options identified in that report can be summarised as follows:

- 7 LDHS paths can be combined with 10 TSGN Fast line services. This option also allows for 1 Class 4 TPH in each direction and potential for a Class 6 in the down direction. This option has the benefit of unused capacity in the standard hour, with the potential of absorbing time lost in running from any paths.
- 8 LDHS allows for 10 TSGN paths but in the off-peak hour offers limited capacity for class 4 freight on restricted tonnages on the south end of the route.
- 9 LDHS paths maximises the available opportunities for LDHS paths.
 Capacity for freight is restricted to a limited tonnage class 4 northbound path and the 10 TPH TSGN requirement cannot be fulfilled.

1.2 Aim

The aim is to provide Standard-hour high-level development timetables to inform capacity allocation and access rights decisions for services that will operate on the East Coast Main line (ECML) from 2020.

1.3 Objective

Based on the assumed infrastructure at the end of CP5 and the identified train service specification for 2020, the objective is to develop Standard-hour high-level development timetables based on the scenarios in section 1.4.

The parameters and assumptions for this work are detailed in the sections that follow. The outputs are defined in section 5.

Unrestricted Page 3 of 23



1.4 Scenarios to be Tested

The scenarios below are based upon the ECML 2020 ITSS v1.0. All other services not specified are taken from the ITSS.

Stopping patterns for LDHS services are to be evolved as part of the timetable development process, but will broadly provide (as a minimum):

- Stevenage 1 tph
- Peterborough 3 tph
- Grantham & Newark 2 tph
- Retford 1 tph
- Doncaster 4 tph
- Wakefield Westgate 1-2 tph (depending on routeing)
- York 3 tph
- Northallerton 1 tph
- Darlington & Durham 1 tph
- Newcastle 3 tph
- Berwick & Dunbar 1 tph

1.4.1 Scenario 1

Off-peak 7 tph standa	Off-peak 7 tph standard hour								
Purpose	To provide base case scenario, based upon previous ECML Connectivity work								
LDHS	Kings Cross – Leeds via Wakefield (9-car IEP)								
	Kings Cross – Leeds via Wakefield (9-car IEP)								
	Kings Cross – Leeds via Wakefield or Hambleton (5-car IEP)								
	Kings Cross – Edinburgh (9-car IEP)								
	Kings Cross – Edinburgh (9-car IEP)								
	Kings Cross – Newcastle (5-car IEP)								
	Kings Cross – Sunderland, Bradford Interchange or Hull (5-car 180)								
TSGN	8 paths								
Freight	1-2 paths per hour as defined in the ECML ITSS								

Unrestricted Page 4 of 23 Version 10



1.4.2 Scenario 2

Off-peak 8 tph standa	Off-peak 8 tph standard hour									
Purpose	To test 8 tph over southern end of ECML									
	To test 3 tph between Newcastle and Edinburgh									
	To test timetable viability of Class 390									
LDHS	Kings Cross – Leeds via Wakefield (9-car IEP)									
	Kings Cross – Leeds via Wakefield (9-car IEP)									
	Kings Cross – Leeds via Wakefield or Hambleton (5-car IEP)									
	Kings Cross – Edinburgh (9-car IEP)									
	Kings Cross – Edinburgh (9-car IEP)									
	Kings Cross – Newcastle (5-car IEP)									
	Kings Cross – Sunderland, Bradford Interchange or Hull (5-car 180)									
	Kings Cross – Edinburgh (9-car 390)									
TSGN	8 paths									
Freight	1-2 paths per hour as defined in the ECML ITSS									

1.4.3 Scenario 3

Evening peak 8 tph s	Evening peak 8 tph standard hour							
Purpose	To test 8 tph LDHS alongside enhanced TSGN suburban services							
LDHS	Kings Cross – Leeds via Wakefield (9-car IEP)							
	Kings Cross – Leeds via Wakefield (9-car IEP)							
	Kings Cross – Leeds via Wakefield or Hambleton (10-car IEP)							
	Kings Cross – Edinburgh (9-car IEP)							
	Kings Cross – Edinburgh (9-car IEP)							
	Kings Cross – Newcastle (10-car IEP)							
	Kings Cross – Lincoln or Hull (9-car IEP)							
	Kings Cross – Edinburgh (9-car 390)							
TSGN	10 paths							
Freight	0 paths per hour as defined in the ECML ITSS							

For each scenario, commentary will be provided as to whether the Woodwalton 4-tracking scheme is required to deliver the output and the trade-offs possible if it is not provided.

Unrestricted Page 5 of 23



2. PARAMETERS

2.1 Time of Day

The timetables will be based on a standard SX hour as defined in section 1.4

2.2 Geographical Scope

The geographical scope for the analysis includes the ECML between London Kings Cross and Edinburgh, plus Doncaster – Leeds – Colton Junction. This has been split into the following sections:

- Kings Cross to Stevenage (to include Kings Cross platforms & Hertford Loop)
- Stevenage to Peterborough
- Peterborough to Doncaster
- Doncaster to Colton Jn
- Doncaster to Colton Jn (via Leeds)
- Colton Jn to Northallerton
- Northallerton to Newcastle
- Newcastle to Drem
- Drem to Edinburgh

For Edinburgh platforming there will be a high-level commentary only. This will need to be investigated fully as part of any follow-up work.

The Moorgate branch remains out of scope for this work.

2.3 LDHS Pattern

The LDHS pattern is specified under 1.4.

2.4 Freight Service Parameters

Freight services are as defined in the ECML 2020 ITSS in terms of quantum, weight and traction characteristics. The ITSS aligns with the <u>Freight Market Study</u> (FMS).

2.5 TSGN Service Parameters

The TSGN service specification and parameters are based on information that has been supplied by Govia based on the ITT and TSGN Franchise Agreement.

2.5.1 Background to 2020 TSGN timetable

A December 2015 re-cast of the Brighton Main Line (BML) is planned and will form the basis for the 2018 timetable on the ECML. Key to operation of the Thameslink

Unrestricted Page 6 of 23



KO2 timetable from 2018 onwards is the interaction and integration of proposed slots across all the lines of route that Thameslink will operate on; Sussex, Kent, Midland Mainline and East Coast Main Line. These slots will be connected through the 'central' core.

2.5.2 TSGN Service Specification

The quantums below are based on the Train Service Requirement (TSR) that is included in the Franchise Agreement.

The tests identified in 1.4 are based on off-peak and PM peak scenarios.

2.5.2.1 PM peak (1600-1859) departing London

- 2 tph Brighton to Cambridge
- 2 tph Tattenham Corner to Cambridge (run Fast Line Finsbury Park to Welwyn Garden City only)
- 2 tph Horsham to Peterborough
- 2 tph Kings Cross to Kings Lynn
- 2 tph* Kings Cross to Peterborough (departures at 1612, 1712, 1742, 1812, 1842)

2.5.2.2 Off-peak in both directions

Between the peaks (1000-1559) and post evening peak and weekends, the following train service shall apply in both directions:

- 2 tph Brighton to Cambridge
- 2 tph Tattenham Corner to Cambridge
- 2 tph Horsham to Peterborough
- 2 tph London Kings Cross to Kings Lynn via Cambridge

2.6 North of England Regional Service Parameters

These will be in line with the North of England specification as factored into the ECML 2020 ITSS.

2.7 ScotRail Edinburgh Service Parameters

Services will be based on those in the ECML 2020 ITSS, which contains a 2-hourly service between Edinburgh and one of Newcastle, Berwick or Dunbar (including calls at the proposed new stations at East Linton and Reston).

Unrestricted Page 7 of 23

^{*1612} terminates at Huntingdon and no departure at 1642.



3. ASSUMPTIONS

3.1 Station Working

Version 4 2015 Timetable Planning Rules will be used as the base.

For Doncaster Platform 0 which comes into use from the December 2015 timetable, the current expectation is that terminating services from Thorne Jn will use that platform. Further information on the 2020 platform workings at Doncaster will be incorporated as required.

3.2 Rules of the Plan

The base TPR information for this work will be the latest industry issue i.e. version 4 Rules for the 2015 timetable year.

An LNE TPR review is currently progressing but not enough information is known at this time to factor this into the base assumptions for this work.

3.3 Maintenance of the Network

For the purpose of this work, it has been assumed that there will be no changes to the maintenance of the ECML network.

3.4 Infrastructure interventions

The infrastructure assumptions for 2020 are based on the interventions that are expected to take place by the end of CP5. This are set out in Appendix A, with more detail on the East Coast Connectivity programme and schemes in Appendix B.

For the Huntingdon to Woodwalton 4-tracking project, it is to be noted that this has such a significant potential timetabling benefit that the work needs to consider the timetable both with and without this scheme.

3.5 Train Services

The base assumptions for the train service specification are based on the following:

- LDHS specification scenarios as per section 1.4
- Govia specification for TSGN services using the ECML as per section 2.5
- Freight specification based on ECML 2020 ITSS
- CrossCountry and East Midlands specification based on ECML 2020 ITSS
- Northern and TPE specification based on ECML 2020 ITSS

Unrestricted Page 8 of 23

Remit Specification



3.6 Passenger Rolling Stock

Unless changes are explicitly stated below, it is assumed that all other traffic on the ECML in the period until December 2020 will operate as per the ECML 2020 ITSS in terms of train type and length.

3.6.1 Rolling stock changes

The rolling stock changes assumed at the time of this analysis are:

- Alliance proposed new services assumed to be operated using Class 390s
- ICEC franchise introduction of IEP Class 800/801 trains from December 2018.
- TSGN franchise Class 700 trains introduced from 2018, Class 377 trains introduced for GN Kings Lynn services from 2017, new Metro fleet for GN Moorgate services from 2018
- TPE franchise EMUs for Leeds to Newcastle from December 2018
- Northern franchise EMUs for Leeds to York services from December 2018
- Grand Central all Sunderland services use Class 180s from December 2016

3.7 Sectional Running Times

Based on the infrastructure and rolling stock assumptions for 2020, relevant SRT values will be calculated. An SRT table will be produced to underpin this work.

For modelling purposes, the SRTs for future Northern and TPE EMU stock are based on Class 350 and Class 380, respectively. In addition, the following will apply:

- Class 700 values as provided to the DFT for TSGN re-franchising
- Class 800/801 values as provided to the DFT for East Coast re-franchising
- Class 390 values as created for the ECML Capacity Options report

3.8 Other ECML Timetable Paths in 2020

The scope of this work does not at this stage include the timetabling of Sleeper services or infrastructure / network trains. However, these would need to be factored into the future timetable development for 2020.

Unrestricted Page 9 of 23



4. METHODOLOGY

4.1 Timetable development

Standard-hour high-level development timetables will be developed based on the parameters and assumptions set out in this remit. A number of timetable structures and calling patterns will be tested until an optimal solution is reached.

The final timetable structures will be discussed with industry stakeholders as part of the process.

4.2 Performance assessment and modelling

Following development of the indicative timetables, industry dialogue is planned to take place and will inform an initial high level performance assessment.

Detailed performance modelling will not take place during STAGE 1 of this work (see section 5).

Unrestricted Page 10 of 23



Page 11 of 23

5. OUTPUTS

The initial focus will be on completing the STAGE 1 work as identified below. The potential requirement for work beyond STAGE 1 is sign-posted as STAGE 2.

STAGE 1 (November 2014)

The primary output will be standard-hour high-level development timetables based on the parameters, assumptions and methodology set out in this remit.

The intention is to hold an industry session to provide a high-level assessment on performance impacts. Detailed performance modelling will not take place at this stage.

A draft report will be produced and will provide relevant commentary for the outputs summarised in 5.1 and 5.1 below. This will include the specific tests that have been carried out and any constraints identified.

5.1 Timetables

Unrestricted

Standard-hour high-level development timetables for December 2020 will be built based on the scenarios outlined in section 1.4.

5.2 Initial Performance Assessment

Given the requirement to provide a draft report to ORR, the initial priority will be to provide a high-level assessment. In broad terms, Network Rail proposes to convene an Industry session to:

- Discuss the standard-hour development timetables
- Form a professional judgement / consensus on the performance impacts
- Potentially identify areas for detailed performance modelling and assessment

STAGE 2 (Requirement and Dates TBC)

The requirement for further work and timelines will be defined as necessary upon completion of STAGE 1.

5.3 Detailed Performance Modelling

Detailed performance modelling will be targeted on as required basis to allow a deeper understanding of areas of concern. This could inform decisions around further timetable development.

In addition, this could support development of a draft regulation statement and service recovery strategy detailing the industry response to disruption on the route.

In general terms, any next steps may involve a series of industry sessions to:



- · Consider ability to recover PPM and right time
- Informed the next stages of timetable development
- Agree areas where a disruption management and / or service recovery strategy will be required

5.4 Safety and Operability

Safety and operability impacts are normally assessed in line with Network Rail's existing timetable risk assessment processes. Examples of areas covered include Level Crossing risk, SPAD risk and Signaller workload.

5.5 Power Supply

There is no theoretical maximum capacity for 2020. North of Newcastle, the traction power infrastructure is reaching its limits, and the impact of any additional services would need to be modelled by Network Rail's Asset Management function to determine if sufficient power exists.

In addition to the numbers of trains, the frequency and proximity of services drives power consumption. Therefore, the theoretical timetables will form a valuable modelling specification to understand if any additional interventions are needed.

Unrestricted Page 12 of 23



6. ROLES & RESPONSIBILITIES

6.1 Client

The Office of Rail Regulation is the leading Client for this work.

6.2 Sponsor

The Sponsor for this work is Matthew Rice, he will:

- Be the person to whom the Project Manager is accountable.
- Act as the key point of contact for all stakeholders.
- Have overall accountability for the outputs.

6.3 Project Manager

The Project Manager for this work is Ed Jeffery. He is accountable for the successful delivery of the work in accordance with this remit.

The Project Manager shall:

- Identify and manage the resources required to deliver this study
- Inform the Sponsor of any significant changes to timescales
- Give timely response to the Sponsor regarding any change requests
- Ensure the delivery of this project to the agreed timescales and budget
- Ensure that the work undertaken focuses on the objectives and delivers in line with the expectations of the Sponsor and Client
- Retain and catalogue all workings throughout the analysis to provide background to any conclusions.

Unrestricted Page 13 of 23



APPENDIX A. INFRASTRUCTURE AND TIMETABLE PLANNING RULE ASSUMPTIONS

The following table details the infrastructure that is assumed to be in place at the end of CP5 and will be used as the basis for this study.

Programme	Enhancement	Assumption & TPR Implications	Scheme note
CP4 scheme	North Doncaster chord	Included as per TPR	Introduced from Dec-14 timetable
Thameslink	Belle Isle connection between ECML and Thameslink	Included as per DTT2011 assumptions for TPR	Due for completion 2015
CP4 scheme	GN/GE Joint Line upgrade	Included and assumed freight can be routed via this route	Due for completion in 2014
Track renewals	Shaftholme Jn upgrade	Assumed but no impact on capacity	Due to complete 2016
InterCity Express (IEP)	IEP depot at Doncaster Carr	Included but no impact on standard hour timetable	Due to complete 2017
EC Connectivity	Doncaster: new east side platform (platform 0)	Included as per GRIP 2 scheme sketch	Due to complete 2016
EC Connectivity	Doncaster: east side new tracks and bi-directional working	Included as per GRIP 2 scheme sketch	Due to complete 2016
Resignalling	North Lincolnshire resignalling	Increased freight capacity between Wrawby Jn and Scunthorpe. SFN is funding extra signals between Appleby & Elseham to reduce headways on this section.	Due to complete in CP5
InterCity Express (IEP)	Edinburgh station – additional platform(s)	Included but multiple options still under consideration therefore no detailed work undertaken	Extend platform 5 & 6 for IEP
EGIP	Portobello Junction doubling	Not assumed	Under development but not assumed
EC Connectivity	York: north throat additional track	Included as per GRIP 2 scheme sketch	Due to complete 2018
Track renewals	Belford Loops entry and exit speeds	Assumed but no impact on capacity	Not progressing, low priority for Connectivity Fund
InterCity Express (IEP)	ECML gauge clearance for Super Express Train	Assumed there is no gauge restriction on aspired services	Due for completion 2017
EC Connectivity	Woodwalton Jn to Huntingdon: reinstate Up Slow line	Assumed	High priority for CP5 and endorsed by Programme Board
	Works necessary to provide EPS for Class 390	Included as per information provided by Alliance Rail	
	East Leeds Parkway station	Not assumed	
Thameslink	ATO through Thameslink Core	Included as per TPR values assumed for DTT2011	Infrastructure ready Jan 2018
Thameslink	New EMU depot, Hornsey	Included but no impact on standard hour timetable	Due to complete July 2016

Unrestricted Page 14 of 23



Thameslink	New EMU depot, Eastfield	Included but no impact on standard	Infrastructure
FC	(Peterborough)	hour timetable	ready May 2015
EC Connectivity	Fletton to Peterborough Down Slow	Included as per GRIP 2 scheme sketch	Due for completion 2017
Connectivity	upgrade	Not assumed as insufficient	
North of	East of Leeds corridor (re-signalling	information available to include a	Due to complete 2018
England	and headway improvements)	single option in timetable	2010
Lingiana	and nedaway improvements)	development.	
EC	Additional freight loops between	Included as per GRIP 2 scheme	Due to complete
Connectivity	Northallerton and Newcastle	sketch	2018
HLOS	Chavana na tumba ale (nave platforms)	Included and assumed there is a bay	Due to complete
capacity	Stevenage turnback (new platform)	platform to the west of Platform 4	2018
North of	Leeds station – additional through	Not assumed as insufficient	Due to complete
England	platform / other alterations	information available to include a	2018
		single option in timetable development	
Electrification	Electrification Neville Hill to Colton Jn	Assumed	Due to complete
in the North	and Selby	A 14 - 1	2018
		Assumed to be implemented but no	Planned for 2018
	ETCS implementation Kings Cross to	change in existing headways or margins has been assumed.	
ERTMS	Alexandra Palace and Hertford North	Therefore the basic assumption is that	
	Alexandra Falace and Flertiora North	ETCS will at least deliver current	
		signalling capability.	
Track	16 0 000	Included with Option 9 layout	Planned for Dec
renewals	Kings Cross area S&C renewals	assumed	2018
Level	Upgrade St Germains LC	Included but no impact on TPRs	Progressing option
Crossing	(near Drem)	assumed	for closure with
Upgrade	(Hour Brotti)		local authority
EC	GN/GE southern access	Included and assumes a dive under at	Planned for 2018
Connectivity		Werrington as per GRIP 2 option Based on current fund priorities, this	Not progressing
EC	Peterborough station remodelling	scheme is not assumed.	Not progressing, low priority for
Connectivity	r eterborough station remodelling	Scheme is not assumed.	Connectivity Fund
		Assumed to be implemented but no	Planned for Dec
		change in existing headways or	2020
ERTMS	ETCS implementation Alexandra	margins has been assumed.	
EKTIVIS	Palace to Peterborough	Therefore the basic assumption is that	
		ETCS will at least deliver current	
		signalling capability.	
		Assumed to be implemented but no	Planned for Dec
	ETCS implementation Deterhorough	change in existing headways or margins has been assumed.	2020
ERTMS	ETCS implementation Peterborough to Bawtry	Therefore the basic assumption is that	
	io Dawiiy	ETCS will at least deliver current	
		signalling capability.	
Dunbor		Under development but not assumed	Item added since
Dunbar Station	Additional platform at Dunbar Station		ECML Capacity
			Options report
New stations	New stations (with local stopping	Not assumed	Item added since
at Reston and	service) included as a priced option in		ECML Capacity
East Linton	the new ScotRail franchise		Options report

Unrestricted Page 15 of 23



Page 16 of 23

APPENDIX B. EAST COAST CONNECTIVITY SCHEMES

A more detailed view of the East Coast Connectivity Fund works proposed for draw down by the East Coast Programme Board follows.

The Programme Board will continue to prioritise schemes for efficient delivery of Connectivity Fund.

GN/GE Southern Access

Scope: Grade separation, exploring options for flyover or dive under

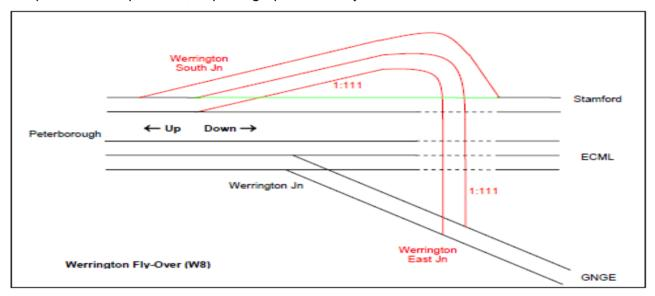


Figure 1 GN/GE Southern Access project

Doncaster Station Area

Unrestricted

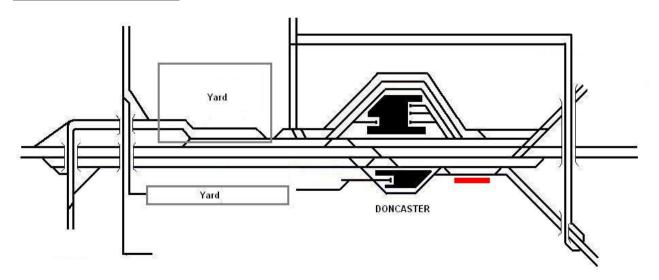


Figure 2 Doncaster Station Area project



Scope:

- Construction of 100m long bay Platform with half length canopy with a covered footbridge and two new lifts, adjacent to Frenchgate centre for trains to/from Hull/Scunthorpe
- Associated lighting, telecoms, CCTV.
- Additional canopy on Platform 1 & 4 to cover the area to the new footbridge.
- 2 new turnouts, 2 friction buffer stops. Modification to existing track, signalling and OLE equipment, although the Platform line will not be electrified.
- Bi-directional signalling to the Doncaster East Side (25mph) from Black Carr Junction to Balby bridge
- A new 25mph crossover on the Thorne lines
- Modification of the carriage sidings including electrifying the new route through the sidings
- A new crossover between the existing shunt neck and Low Ellers Curve
- A new driver walkway at St Catherine's Junction.

Shaftholme Jn speed increase

Increase turnout speed from 20mph to 40mph and increase the down main line speed from 100mph to 125mph.

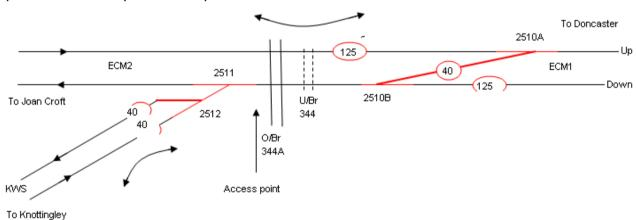


Figure 3 Shaftholme Jn speed increase project

Unrestricted Page 17 of 23



York Station North Throat

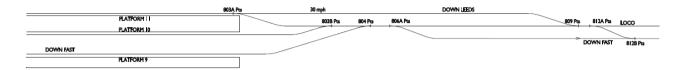


Figure 4 York Station North Throat project

- New line from Platform 11 to the loco line to allow parallel moves into/out of platforms 9/10 and platform 11.
- Construction of 300m of plain line
- Installation of 2 no. switches and crossings (S&C) units
- Modifications to the existing signalling infrastructure
- Installation of new OLE equipment.

Northalleron - Newcastle: Freight Loops



Figure 5 Northallerton to Newcastle Freight Loops project (Ferryhill)

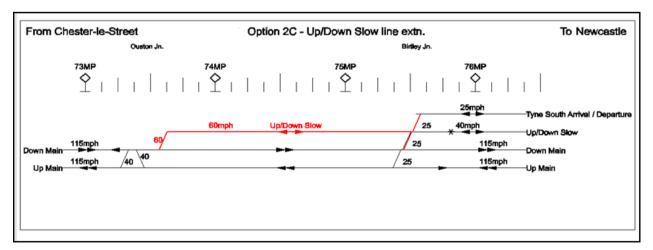


Figure 6 Northallerton to Newcastle Freight Loops project (Ouston - Birtley)

Remit Specification Version 1

Unrestricted Page 18 of 23



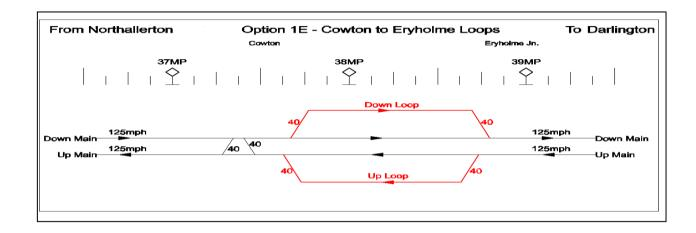


Figure 7 Northallerton to Newcastle Freight Loops project (Cowton – Eryholme)

Huntingdon to Woodwalton

Scope:

- (1) Re-instate the Up Slow line (4th line) between Huntingdon and Woodwalton with 100mph linespeed
- (2) Connection to Up Fast at Connington to include options to retain existing 70mph turnout and to increase turnout speed to 100mph.
- (3) New Up Fast to Up Slow crossover near Woodwalton.
- (3) New Up Fast to Up Slow crossover near Huntingdon at end of new 4 tracking section.

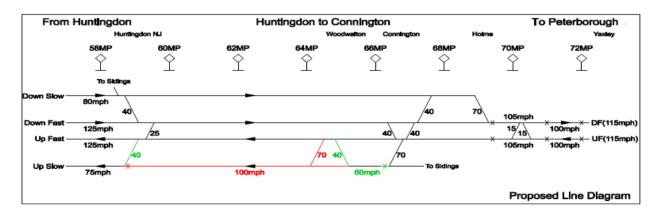


Figure 8 Huntingdon to Woodwalton 4-tracking project

Unrestricted Page 19 of 23
Remit Specification Version 1



Unrestricted Page 20 of 23



APPENDIX C. CONTACT DETAILS

Sponsor

Matthew Rice

Matthew.rice@networkrail.co.uk

Project Manager

Edward Jeffery

Edward.jeffery@networkrail.co.uk

LNE Route Lead

Tim Wright

Tim.wright@networkrail.co.uk

Strategic Planning Lead

Graham Botham

Graham.botham@networkrail.co.uk

Unrestricted Page 21 of 23 **Remit Specification**



APPENDIX D. ABBREVIATIONS

Acronym	Meaning
ALCRM	All Level Crossing Risk Model
ATO	Automatic Train Operation
BML	Brighton Main Line
CP4	Control Period 4
CP5	Control Period 5
DfT	Department for Transport
DRS	Direct Rail Services
DTT	Development Timetable
EC	East Coast
ECML	East Coast Main Line
EGIP	Edinburgh to Glasgow Improvement Programme
EMU	Electric Multiple Unit
EPS	Enhanced Permissible Speed
ERTMS	European Rail Traffic Management System
ESI	Electricity Supply Industry
ETCS	European Train Control System
FMS	Freight Market Study
GE	Great Eastern
GN	Great Northern
GRIP	Guide to Railway Investment Projects
GTR	Govia Thameslink Railway
HS2	High Speed 2
ICEC	Inter City East Coast
IEP	InterCity Express Programme
ITSS	Indicative Train Service Specification
LDHS	Long Distance High Speed
LNE & EM	London North Eastern & East Midlands (Network Rail Route)
NMT	New Measurement Train
OLE	Overhead Line Equipment
ORR	Office of Rail Regulation
PLPR	Plain Line Pattern Recognition
PPM	Public Performance Measure
PPRP	Performance Planning Reform Programme
S&C	Switches and Crossings
SPA	Signalling Performance Assessment
SRT	Sectional Running Time
SX	Monday to Friday (applies to timetable)

Unrestricted Page 22 of 23



Acronym	Meaning
Thameslink KO2	Thameslink Key Output 2
TSGN	Thameslink, Southern and Great Northern
TPE	Trans Pennine Express
TPD	Trains per Day
tph	Trains per Hour
TPR	Timetable Planning Rules
WCML	West Coast Main Line
WTT	Working Timetable

Unrestricted Page 23 of 23



APPENDIX D. Working Timetables

KINGS X to PETERBOROUGH (OPTION 1 OFF-PEAK 8 TPH)

									_	Tattenham		I-FLAR 0 I	,		
Original Location		Kings Cross	Horsham	Horsham	Kings Cross	Kings Cross	Kings Cross	Kings Cross	Brighton	Corner	Kings Cross	Horsham	Horsham	Kings Cross	Kings Cross
Destination Location Timing Load		Edinburgh 800	Peterborough 700	Peterborough 700	Sunderland, Bradford, Hull 180	Leeds 800	Kings Lynn 365	Edinburgh 800	Cambridge 700	Cambridge 700	Leeds 800	Peterborough 700	Peterborough 700	Edinburgh 390	York 800
Kings Cross	dep	11.00			11.08	11.11	11.14	11.19			11.30			11.38	11.41
Belle Isle	dep	11/01 ½		11/02	11/09 ½	11/12 ½	11/15 ½	11/20 ½	11/18		11/31 ½		11/32	11/39 ½	11/42 ½
Finsbury Park	arr dep	11/03 ½		SL 11.05 11.06	11/11 ½	11/14 ½	FL 11/17 ½	11/22 ½	SL 11.23 11.24		11/33 ½		SL 11.35 11.36	11/41 ½	11/44 ½
	aop	FL		FL	FL	FL	FL	FL	FL		FL		FL	FL	FL
Alexandra Palace	dep	11/05		11/09	11/13	11/16	11/19	11/24	11/26 ½		11/35		11/39	11/43	11/46
Potters Bar	dep	11/09 ½		11/13 ½	11/17 ½	11/20 ½	11/24	11/28 ½	11/31		11/39 ½		11/43 ½	11/47 ½	11/50 ½
Welwyn GC	arr dep	11/13 ½		11/18 ½	11/21 ½	11/24 ½	11/28 ½	11/32 ½	11/35 ½	11.36 ½ 11.37	11/43 ½		11/48 ½	11/51 ½	11/54 ½
Digswell Woolmer Green Jn	dep dep	11/15 FL		11/20 S L	11/23 FL	11/26 FL	11/30 ½ SL	11/34 FL	11/37 ½ SL	11/38 ½ 11/42 S L	11/45 F L		11/50 S L	11/53 FL	11/56 FL
Stevenage	arr dep	11/17		11.23 ½ 11.24 ½	11/25	11/28	11/33 ½	11/36	11.40 11.41	11.46 ½ 11.47 ½	11/47		11.53 ½ 11.54 ½	11/54 ½	11/58
Hitchin Biggleswade	dep dep	11/19		11.29 ½ SL 11.39	11/27	11/30	11/37 DCF	11/38	11.46 DCF	11.52 ½ DCF	11/49		11.59 ½ SL 12.09	11/57	12/00
Sandy	dep	11/25		11.43	11/33	11/36		11/44			11/55		12.13	12/02 ½	12/06
Huntingdon	arr dep	11/32		11.57 12.00	11/40	11/43		11/51			12/02		12.27 12.30	12/09 ½	12/13
Holme Jn	dep	11/37	← 11/39 ½ FL	12/09 ½ FL	11/45	11/48		11/56			12/07	← 12/09 ½ FL	12/39 ½ FL	12/14 ½	12/18
Fletton Jn	pass	11/40	11/43 FL	→	11/48 FL (1.5)	11/51 SL		11/59 SL			12/10 S L	12/13 FL	→	FL	12/21 S L
Peterborough	arr	DF	[2] 11.47 ½ 2		(1.5) DF	11.53 4		(½) 12.01 ½ 4			12.12 4	[2] 12.17 ½ 2		(2) DF	12:23 4
	dep	11/41			11/50 ½	11.55		12.03 ½			12.14			12/20 ½	12:25

Original Location		Kings Cross	Kings Cross	Brighton	Tattenham Corner	LDHS
Destination Location Timing Load		Kings Lynn 365	Leeds 800	Cambridge 700	Cambridge 700	Edinb. 800
Kings Cross	dep	11.44	11.49			12.00
Belle Isle	dep	11/45 ½	11/50 ½	11/48 S L		12/01 ½
Finsbury Park	arr dep	11/47 ½ FL	11/52 ½ FL	11.53 11.54 FL		12/03 ½ FL
Alexandra Palace	dep	11/49	11/54	11/56 ½		12/05
Potters Bar	dep	11/54	11/58 ½	12/01		12/09 ½
Welwyn GC	arr dep	11/58 ½	12/02 ½	12/05 ½	12.06 ½ 12.07	12/13 ½
Digswell Woolmer Green Jn	dep dep	12/00 ½ S L	12/04 FL	12/07 ½ S L	12/08 ½ 12/12 SL	12/15 FL
Stevenage	arr dep	12/03 ½	12/06	12.10 12.11	12.16 ½ 12.17 ½	12/17
Hitchin	dep	12/07 DCF	12/08	12.16 DCF	12.22 ½ DCF	12/19
Biggleswade	dep					
Sandy	dep		12/14			12/25
Huntingdon	arr dep		12/21			12/32
Holme Jn	dep		12/26			12/37
Fletton Jn	pass		12/29 FL			12/40
Peterborough	arr		DF			DF
	dep		12/30			12/41

PETERBOROUGH TO DONCASTER (OPTION 1 OFF-PEAK 8 TPH)

Original Location		Kings Cross	Norwich	Kings Cross Sunderland,	Kings Cross		Kings Cross		Kings Cross	Kings Cross	Norwich	Leicester	Kings Cross	Kings Cross
Destination Location Timing Load		Edinburgh 800	Liverpool Lime Street 158	Bradford, Hull 180	Leeds 800	Lincoln 150	Edinburgh 800	Leeds 800	Edinburgh 390	York 800	Liverpool Lime Street 158	Lincoln 150	Leeds 800	Edinburgh 800
Peterborough	arr				11.53		12.01 ½	12.12	(2)	12:23	12.27 ½			
		DF		DF	4		4	4	DF	4	7		DF	DF
	dep	11/41		11/50 ½	11.55		12.03 ½	12.14	12/20 ½	12:25	12.29 ½ SL		12/30 (1)	12/41
Helpston Jn	pass										12/35 ½			
Tallington Jn	pass	11/45 ½	← ←	11/55	12/01 ½		12/10	12/20 ½	12/24 ½	12/31 ½	12/39 ½ [2] (2 ½)		12/35 ½	12/45 ½
Stoke Jn	pass	11/52 ½	11/55 ½ FL	12/02 (1)	12/08 ½ (½)		12/17	12/27 ½	12/32	12/38 ½	12/55 ½ FL		12/42 ½	12/52 ½
Grantham	a d	11/55 ½	12.02 12.04 DNL	12/06	12/12		12.20 ½ 12.22	12/30 ½	12/34 ½	12/41 ½	\rightarrow		12.46 12.47 ½	12/55 ½
Nottingham Branch Jn Newark NG	pass		12/06		12.19 ½					12.49				
Nonan No	d	12/02 ½		12/13	12.21		12/30 ½	12/37 ½	12/41 ½	12.50 ½			12/56 (2 ½)	13/02 ½
Newark Flat Crossing	pass	12/03		12/13 ½	12/22	12/26	12/31	12/38	12/42	12/51 ½		12/54 ½	12/59	13/03
Retford	а			12.23 1/2					(½)					
	d	12/12		12.25	12/32 ½		12/40	12/47	12/51	13/01 ½			13/08	13/12 (½)
Loversall Carr Jn	pass	12/19		12/33	12/39 ½		12/47	12/54	12/57 ½	13/08 ½			13/15 SL	13/19 ½
Doncaster	а	(1/2)			12.43 1/2		12.51		(½)	13.12 1/2			13.20	
	u Ia	DF		DF	4		4	DF	DF	4			4	DF
	d.	12/21½		12/35	12.45 ½		12.52 ½	12/56	13/00	13.14 ½			13.22	13/21 ½

DONCASTER to YORK (OPTION 1 OFF-PEAK 8 TPH)

Original Location		Kings Cross	Reading	Kings Cross Sunderland,	Kings Cross	Kings Cross	Kings Cross	LDHS
Destination Location		Edinburgh	Newcastle	Hull	Edinburgh	Edinburgh	York	Edinburgh
Timing Load		800	221	180	800	390	800	800
Doncaster	arr	(½)	12.17 1/2		12.51	(1/2)	13.12 1/2	(1/2)
	pl	DF	8	DF	4	DF	4	DF
	dep	12/211/2	12.24 ½	12/35	12.52 ½	13/00	13.14 1/2	13/21 ½
Shaftholme Jn	pass	12/23 ½	12/28	12/37	12/56	13/02	13/18	13/23 ½
Temple Hirst Jn	pass	12/28 ½	12/32 ½	12/42	13/01 ½	13/07	13/23 ½	13/28 ½
Hambleton Nth Jn	pass	12/31	12/35 ½	12/44 ½	13/04	13/09 ½	13/26 [2]	13/31
York	arr pl	12.39	12.44	12.52 ½	13.12		13.36	13.39
	dep	12.42	12.46		13.20 1/2	13/17 ½		13.42

YORK to NEWCASTLE (OPTION 1 OFF-PEAK 8 TPH)

Original Location		Kings Cross	Reading	Liverpool	LDHS	LDHS	Liverpool	LDHS
Destination Location Timing Load		Edinburgh 800	Newcastle 221	Newcastle 380	Edinburgh 390	Newcastle 800	Glasgow 380	Edinb. 800
York	arr pl	12.39	12.44	12.45 ½		13.12	13.15 ½ 10	13.39
	dep	12.42	12.46	12.49	13/17 ½	13.20 ½	13.23 ½	13.42
Thirsk	arr dep			13.05 ½ 13.06 ½				
Northallerton	a d	12/58 ½	13/03 (½)	13.13 13.14	13/33 ½	13.38 13.39 ½	13.43 13.44	13/58 ½
Darlington	a	(1)	13.12 ½ 1	13.26 ½	(2)	13.50 4	13.55 ½ 1	(1)
Ferryhill New Loop	d arr dep	13/06 ½	13.14	13.28 ½	13/42 ½	13.52	13.58	14/06 ½
Ferryhill Sth Jn	pass	13/14	13/21 ½	13/36 1/2	13/49		14/06	14/14
Tursdale Jn Durham	pass a	13/12 ½	13/24 13.29	13/38 ½ 13.43 ½	13/50	14.06 ½	<i>14/08</i> 14.13	14/15 ½
Chester-le-Street	d arr dep	13/20	13.30 ½	13.45 13.50 13.51	13/54 ½	14.08	14.14 ½	14/20
Birtley Jn King Edward Bridge Sth Ji Newcastle	pass	[3] 13/28 13/31 13.33 13.36	[1] 13/37 ½ 13/40 ½ 13.42 ½	[1] 13/55 13/58 14.00	[3] 14/02 14/04 ½ 14.06 ½ 14.08 ½	[3] 14/17 14/20 14.22	[1] 14/22 14/25 14.26 ½ 14.39	[3] 14/28 14/31 14.33 14.36

NEWCASTLE TO EDINBURGH (OPTION 1 OFF-PEAK 8 TPH)

NEWCASTLE TO EDINBURGH (OPTION 1 OFF-PEAK 8 TPH) Liverpool								
Original Location Destination Location Timing Load		Kings Cross Edinburgh 800		Kings Cross Edinburgh 390	Berwick Edinburgh 380	North Berwick Edinburgh 380	Kings Cros Edinburgh 800	
Newcastle	arr	13.33	13.26 ½	14.06 1/2			14.33	
	dep	13.36	13.39	14.08 1/2			14.36	
Heaton Sth Jn	pass	13/38 ½	13/41	14/11			14/38 ½	
Cramlington	arr		13.47					
J	dep		13.48					
Morpeth	arr		13.53 1/2					
	dep	13/47 ½	13.54 1/2	14/19 1/2			14/47 ½	
Alnmouth	arr		14.07					
	dep	13/59	14.08	14/29 1/2			14/59	
Belford	pass	14/08	14/18 ½	14/38			15/08	
	·	[2]	[1]	[2]			[2]	
Berwick	arr		14.29 1/2					
	dep	14/18	14.31	14/48	14.53		15/18	
Reston Signal EG403	pass	14/20 ½	14/34	14/50	14/55 ½		15/20 ½	
Reston	pass	14/25	14/39	14/54 ½	15/02		15/25	
Granthouse	dep	14/29	14/42 ½	14/57	15/06		15/29	
Oxwellmains	pass	14/36	14/49 ½	15/06	15/13		15/36	
Dunbar	arr		14.51 1/2		15.15			
	dep	14/37	14.53	15/04 ½	15.16 1/2		15/37	
Drem	arr							
	dep	14/43 ½	15/01	15/09 ½	15/24	15.28	15/43 ½	
Prestonpans	pass	14/48 ½	15/06 ½	15/14	15/39 ½		15/48 ½	
		[2]	[3]	[2]	[3]	[3]	[2]	
Monktonhall Jn	pass	14/52	15/13 ½	15/17 ½	15/41 ½	14/44 ½	15/52	
Edinburgh	arr	14.57 1/2	15.18 1/2	15.22	15.46 1/2	14.52 1/2	15.57 1/2	

DONCASTER TO LEEDS (OPTION 1 OFF-PEAK 8 TPH)

							.	
Original Location		Kings Cross	Plymouth		•	•		Kings Cross
Destination Location		Leeds	Glasgow	Leeds	Leeds	Leeds	Leeds	Leeds
TID								
Timing Load		800	221	321C	800	800	142	800
Doncaster	arr	12.20			12.43 1/2			13.20
	plat	4		6	4	DF		4
	dep	12.22		12.26	12.45 1/2	12/56		13.22
Adwick	arr			12.32 1/2				
	dep	12/25 1/2		12.33 1/2	12/49	13/00		13/25 ½
Adwick Jn	pass	12/26		12/34 1/2	12/49 1/2	13/00 1/2		13/26
		(3)						(3)
South Kirkby Jn	pass	12/32	12/37 ½	12/41	12/52 1/2	13/03 1/2	13/07 1/2	13/32
Hare Park Jn	pass	12/35 ½	12/42	12/48	12/56	13/07	13/16 1/2	13/35 ½
		[1]			[1]	[1]		[1]
Wakefield Westgate	arr		12.45 1/2	12.54	13.01	13.12	13.22 1/2	
ľ	dep	12/40	12.47	12.55	13.02 1/2	13.13 1/2	13.23 1/2	13/40
		[1]	[1]<1>	[2]	[1] (1/2)	[1]	[2]<1>	[1]
Holbeck Jn	pass		12/58 ½		13/12 ½	13/23	13/39	13/49
Whitehall Jn	pass	12/49 ½	12/59	13/09	13/13	13/23 1/2	13/39 1/2	13/49 1/2
Leeds West Jn	pass		12/59 1/2	13/09 1/2	13/13 ½	13/24	13/40	13/50
Leeds	arr		13.01	13.11	13.15	13.25 1/2	13.43 1/2	13.511/2

EDINBURGH TO NEWCASTLE (OPTION 1 OFF-PEAK 8 TPH)

Original Location		Edinburgh	Edinburgh	Edinburgh	Edinburgh	Edinburgh	Edinburgh
Destination Location Timing Load		Kings Cross 390	Liverpool Lime Street 380	Kings Cross 800	Berwick 380	North Berwick 380	Kings Cross
g							
Edinburgh	dep	13.05 (½)	13.08	13.37 ½	13.41 ½	13.45 ½	14.05 (½)
Monktonhall Jn Prestonpans	pass arr		13/13	13/43	13/49 ½	13/53 ½ 13.59	14/10
Drem	dep arr		13/16	13/45	13/52 ½	14.00 14.10 ½	14/12
Dunbar	dep arr		13/20 ½ 13.28	13/49 ½	13/58 14.07 ½	14.11 ½	14/15 ½
	dep		13.30 1/2	13/56	14.09		14/22
Oxwellmains	pass	13/23	13/32 ½		14/11		
Grantshouse	arr						
.	dep		13/39 ½	14/04	14/18		
Reston	pass	13/32 ½ [2]	13/43 [2]	14/08 ½ [2]	14/21 ½ [3]		[2]
Reston Signal EG402	pass		13/50 ½	[2] 14/15	ری 14/32 ½		[2]
Berwick	arr		13.53	1 1/10	14.35		14/40 ½
	dep	13/40 ½	13.54 1/2	14/17 ½			
Cragmill Loop	arr dep						
Belford	pass	13/48 ½	14/05	14/26			14/48 ½
Alnmouth	arr		14.15 ½				
	dep		14.16 1/2	14/34 ½			14/57
Morpeth	arr		14.29				45/07/1/
Cramlington	dep arr		14.30 14.35 ½				15/07 ½
Cramington	dep		14.35 1/2				
	аср	[2]	[2]	[2]			[2]
Heaton Sth Jn	pass		14/44				15/17 ½
Newcastle	arr	14.20	14.47	14.59 ½			15.20
	plat						
	dep	14.22	14.49	15.02 ½			15.22

NEWCASTLE TO YORK (OPTION 1 OFF-PEAK 8 TPH)

Original Location		Edinburgh	Newcastle	Newcastle	Newcastle	Edinburgh	Edinburgh	Newcastle	Edinburgh
Destination Location Timing Load		Kings Cross 390	Liverpool Lime Street 380	Kings Cross 800	Reading 221	Liverpool Lime Street 380	Kings Cross 800	Liverpool Lime Street 380	Kings Cross 390
Newcastle	arr	14.20				14.47	14.59 ½		15.20
	plat dep			14.26 ½	14.33 ½	14.49	15.02 ½	15.07	15.22
King Edward Bridge Sth Jn	pass	14/23 ½		14/28 ½	14/35	14/50 ½	15/04 ½	15/08 ½	15/23 ½
Birtley Jn Chester-le-Street	pass arr dep			14/31 ½	14/38 ½	14/53 ½	15/07 ½	15/11 ½ 15.14 ½ 15.15 ½	15/26 ½
Durham	arr dep			14.37 ½ 14.39	14.45 14.47	15.00 15.01	15/13	15.20 ½ 15.22	15/31 ½
Tursdale Jn	pass	14/35 ½		14/44 ½		15/06 ½	15/18	15/27 ½	
Ferryhill Sth Jn	pass	1 <i>4/36 ½</i> [1]	←	<i>14/45 ½</i> [1] (1) {1}	[1]	15/08 {1}	<i>15/19</i> [1]	15/29	[1]
Darlington	arr dep	14/43 ½	14.39 14.48	14.56 14.58	15.02 15.07 ½	15.16 ½ 15.18 ½	15/27	15.37 ½ 15.48	15/44
Northallerton	arr dep	14/51	14.58 14.59 SL	15.07 15.08 ½	15/16 ½	15.28 ½ 15.29 ½ SL	15/34	\rightarrow	15/51
Thirsk	arr dep		15.05 15.06			15/34 ½	15/38		
Tollerton	pass		16/14 ½ [2]	[1]	[1]	15/42 ½ [2](3)	15/44 [1]		[1]
York	arr dep		16.23 16.27 ½	15.27 15.30	15.33 15.35	15.54 ½ 15.57 ½	15.51 ½ 15.54 ½		16/08

YORK TO DONCASTER (OPTION 1 OFF-PEAK 8 TPH)

Oninin al II a a atian							Sunderland,	
Original Location		Edinburgh	York	Newcastle	Newcastle	Edinburgh	Hull	Edinburgh
Destination Location TID		Kings Cross	Kings Cross	Kings Cross	Reading	Kings Cross	Kings Cross	Kings Cross
		000	000	000	004	200	400	000
Timing Load		390	800	800	221	800	180	390
York	arr			15.27	15.33	15.51 ½		
	dep	15/08	15.11	15.30	15.35	15.54 ½	15.59	16/08
Doncaster	arr		15.29 ½	15.51 ½	15.56 ½			
	plat	UF						
	dep	15/25 ½	15.31 1/2	15.53 1/2	15.58 1/2	16/12	16/16 ½	16/25 ½

DONCASTER TO PETERBOROUGH (OPTION 1 OFF-PEAK 8 TPH)

							Liverpool	•	Liverpool	LAIX O II I			Sunderland,	
							Lime		Lime				Hull,	
Original Location		Edinburgh	Leeds	York	Lincoln	Leeds	Street	Newcastle	Street	Leeds	Lincoln	Edinburgh	Bradford	Edinburgh
Destination Location		Kings Cross I	Kings Cross	Kings Cross	Leicester	Kings Cross	Norwich	Kings Cross	Norwich	Kings Cross	Nottingham	Kings Cross	Kings Cross	Kings Cross
Timing Load		390	800	800	158	800	158	800	158	800	150	800	180	390
Doncaster	arr		15.17 ½	15.29 ½		15.40		15.51 ½						
	plat	UF	UF											
	dep	15/25 ½	15.27 1/2	15.31 1/2		15.42		15.53 1/2		16/04		16/12	16/16 1/2	16/25 ½
	-		SL									(1)		
Retford	arr												16.26 1/2	
	dep		15/38	15/42		15/52 ½		16/04		16/13		16/22	16.28	16/34
Newark Flat Crossing	pass	15/42 ½	15/46 ½	15/50 ½	15/54 ½	16/01		16/12 ½		16/21 ½	16/25 ½	16/30 ½	16/38 ½	16/42 ½
Newark	arr			15.51 ½		16.02								
	dep		15/47	15.53 ½		16.03 1/2		16/13		16/22		16/31	16/39	16/43
Nottingham Branch Jn	dep						16/09							
Grantham	arr		15.55				16.11	16.21						
	plat		1	10/00 1/			4	1				10/00 11		
	dep	15/50 ½ (½)	15.56 ½	16/02 ½		16/12 ½	16.14 ½ FL	16.22 ½	←	16/29 ½		16/38 ½	16/46 ½	16/50 ½ (½)
Stoke Jn	pass		16/01	16/05 ½		16/15 ½	16/21 ½	16/27	16/21 ½					
							SL		SL					
T-1111 1-			10/00	10/10 1/		10/00 1/	\rightarrow	10/01	40/00					
Tallington Jn	pass		16/08	16/12 ½		16/22 ½		16/34	16/33					
Werrington Jn	pass								[0]					
Peterborough	arr			16.18 ½		16.28 ½		16.40	[2] 16.43	16.45 ½				
J	plat	3	3	1		3		3	6	1				
	dep	16/05 ½	16/12 1/2	16.20 1/2		16.30 1/2		16.42	16.45	16.47 1/2		16/53	17/01	17/05 ½

PETERBOROUGH TO KINGS CROSS (OPTION 1 OFF-PEAK 8 TPH)

Original Location Destination Location Timing Load		Edinburgh Kings Cross 390	Cambridge Tattenham Corner 700	Cambridge Brighton 700	Leeds Kings Cross 800	Kings Lynn Kings Cross 365	York Kings Cross 800	Peterborough Horsham 700	Peterborough Horsham 700	Leeds Kings Cross 800	Cambridge Tattenham Corner 700	Cambridge Brighton 700	Newcastle Kings Cross 800	Kings Lynn Kings Cross 365	Leeds Kings Cross 800
Peterborough	arr plat dep				3 16/12 ½ (1)		16.18 ½ 1 16.20 ½ SL		2 16.27 SL	16.28 ½ 3 16.30 ½			16.40 3 16.42		16.45 ½ 1 16.47 ½ SL
Fletton Jn	dep				()		FL	←	16/30 ½ ML						FL
Connington SJ	dep	16/10			16/18 ½ FL		16/28 FL	16/04 SL	16/34 SL	16/37			16/48 ½		16/55
Huntingdon	arr dep	16/14			16/22 ½		16/32	16.10 16.15	\rightarrow	16/41			16/52 ½		16/59
St Neots Sandy	dep dep	16/21			16/29 ½		16/39	16.30		16/48			16/59 ½		17/06
Hitchin	dep	16/27	16.23 SL	16.28 ½ SL	16/35 ½ (½)	16/38 ½ FL	16/45	16.44		16/54	16.53 SL	16.58 ½ SL	17/05 ½ (½)	17/08 ½ FL	17/12
Stevenage	arr dep	16/29	16.27 ½ 16.28 ½	16.33 16.34	16/38	16/41 FL	16/47	16.48 ½ 16.49 ½		16/56	16.57 ½ 16.58 ½	17.03 17.04	17/08	17/11	17/14
Langley Jn Woolmer GJ Digswell Jn.	dep dep dep	[1] 16/32	16/33 16/36 SL	16/37 ½	[1] 16/41	[1] 16/44	[1] 16/50	16/53		[1] 16/59	17/03 17/06 SL	17/07 ½	[1] 17/11	[1] 17/14	[1] 17/17
Welwyn GC	arr dep	16/34	16.37 ½ 16.40	16/39 ½	16/43	16/46	16/52	16/55 FL		17/01	17.07 ½ 17.10	17/09 ½	17/13	17/16 FL	17/19 (1)
Potters Bar Alexandra P	dep dep	16/38 16/42 ½ [1]		16/44 ½ 16/49	16/47 16/51 ½ [1]	16/51 16/55 ½ [1]	16/56 17/00 ½ [1]	17/00 17/04 ½		17/03 17/09 ½ [1]		17/14 ½ 17/19	17/17 17/21 ½ [1]	17/21 17/25 ½ [1]	17/24 17/28 ½ [1]
Finsbury P	arr dep			16.52 16.53 SL	16/54	16/58	17/03	17.07 ½ 17.08 ½ SL		17/12		17.22 17.23 SL	17/24	17/28	17/31
Belle Isle	dep	(1)		JL.		17/00 ½		JL.				JL .		17/30 ½	
Kings X	arr				16.58 ½	17.02 ½	17.07 ½			17.16 ½			17.28 ½	17.32 ½	17.35 ½

Original Location		Edinburgh	Horsham	Horsham	Sunderland, Hull, Bradford	Edinburgh
Destination Location Timing Load		Kings Cross 800	Peterborough 700	Peterborough 700	Kings Cross 180	Kings Cross 390
Peterborough	arr plat dep	16/53		2 16.57	17/01	17/05 ½
Fletton Jn	dep		←	SL 17/00 ½ ML	(1)	
Connington SJ	dep	16/58	16/34 SL	16/04 SL	17/07	17/10
Huntingdon St Neots	arr dep dep	17/02	16.40 16.45	\rightarrow	17/11	17/14
Sandy	dep	17/09	17.00		17/18	17/21
Hitchin	dep	17/15	17.14		17/24	17/27
Stevenage	arr dep	17/17	17.18 ½ 17.19 ½		17/26	17/29
Langley Jn Woolmer GJ Digswell Jn.	dep dep dep	[1] 17/20	17/23		[1] 17/29	[1] 17/32
Welwyn GC	arr dep	17/22 (1)	17/25 FL		17/31	17/34
Potters Bar Alexandra P	dep dep	17/27 17/31 ½ [1]	17/30 17/34 ½		17/35 17/39 ½ [1]	17/38 17/42 ½ [1]
Finsbury P	arr dep	17/34	17.37 ½ 17.38 ½ SL		17/42	17/45
Belle Isle	dep		SL			(1)
Kings X	arr	17.38 ½			17.46 ½	17.49 ½

LEEDS TO DONCASTER (OPTION 1 OFF-PEAK 8 TPH)

Original Location		Leeds	Leeds	Glasgow	Leeds	Leeds	Leeds	Leeds	Leeds
Destination Location		Kings Cross	Sheffield	Plymouth	Kings Cross	Doncaster	Kings Cross	Kings Cross	Sheffield
Timing Load		800	142	221	800	321C	800	800	142
Leeds	dep	14.49	14.53	15.06 ½	15.11 (2)	15.15	15.37	15.49	15.53
Wakefield Westgate	arr	14.59	15.08	15.17	15.23	15.27 1/2	15.47	15.59	16.08
_	dep	15.00 1/2	15.09	15.18 1/2	15.24 1/2	15.28 1/2	15.48 1/2	16.00 1/2	16.09
Hare Park Jn	pass	15/06	15/15 ½	15/23 ½	15/28 ½	15/34	15/52 ½	16/06	16/15 ½
South Kirkby Jn	pass	15/09 ½	15/24	15/28	15/32	15/41	15/56	16/09 ½	16/24
Doncaster	arr	15.17 1/2			15.40	16.00		16.17 1/2	
	plat								
	dep	15.27 1/2			15.42		16/04	16.27 1/2	

KINGS X to PETERBOROUGH (OPTION 1 PEAK 8 TPH)

											Tattenham	noodii (oi ii		
Original Location		Kings Cross	Horsham	Horsham	Kings Cross	Kings Cross	Kings Cross	Kings Cross	Kings Cross	Brighton	Corner	Kings Cross	Kings Cross	Horsham
Destination Location		Edinburgh	Peterborough	Peterborough	Leeds	Peterborough	Kings Lynn	Lincoln/ Hull	Newcastle	Cambridge	Cambridge	Peterborough	Leeds	Peterborough
Timing Load		800	700	700	800	365	365	800	800	700	700	365	800	700
Kings Cross	dep				17.07	17.10	17.13	17.17	17.20				17.31	
Belle Isle	dep			17/02						17/18				
				SL						SL				
Finsbury Park	arr			17.05	47/40.1/	47/40.1/	47/40.1/	47/00 1/	47/00 1/	17.23			47/041/	
	dep	17/04 ½		17.06	17/10 ½	17/13 ½	17/16 ½	17/20 ½	17/23 ½	17.25 FL			17/34 ½ FL	
				FL						FL			FL	
Alexandra Palace	dep	17/06		17/09	17/12	17/15	17/18	17/22	17/25	17/28			17/36	
, moralitata i alauto	u.op				(½)				20	20				
Potters Bar	dep	17/10 ½		17/13 ½	17/17	17/20	17/23	17/26 ½	17/29 ½	17/32 ½			17/40 ½	
								(½)	(½)					
Welwyn GC	arr							, ,	,		17.37			
·	dep	17/14 ½		17/18	17/21	17/24 ½	17/28	17/31	17/34	17/37	17.38		17/44 ½	
					(1/2)			(½)	(½)					
Digswell	dep										17/39 ½			
Woolmer Green Jn	dep	17/16		17/20	17/23	17/26 ½	17/29 ½	17/33	17/36	17/39	17/43		17/46	
				SL						SL	SL		FL	
Stevenage	arr			17.23 1/2						17.41 1/2	17.47 ½			
	dep	17/18		17.24 1/2	17/25	17/28 ½	17/31 ½	17/35	17/38	17.42 1/2	17.48 1/2		17/48	
								(1 ½)	(1 ½)					
Hitchin	arr			17.28 ½										
	dep	17/20		17.32 ½	17/27	17/31	17/34	17/38 ½	17/41 ½	17.47 1/2	17.53 ½		17/50	
			←			{1}								←
Biggleswade	dep		17.12	17.42		17/38 ½								17.42
				\rightarrow		SL						←		
Sandy	dep	17/26	17.16		17/33	17/41 ½ →		17/44 ½	17/47 ½			17/41 ½	17/56	17.46
Huntingdon	dep	17/33	17.32		17/40	_,		17/51 ½	17/54 ½			17.56	18/03	18.02
Holme Jn	dep	17/38	17/41 ½		17/45			17/56 ½	17/59 ½			18/05	18/08	18/11 ½
Tioline on	цер	FL	FL		FL			11/30 /2	11/09 /2			76/03 FL	FL	70/77 /2 FL
Fletton Jn	pass		17/45		17/48			17/59 ½	18/02 ½			18/08 ½	18/11	18/15
	Puss	FL	FL		SL			FL	FL			FL	SL	FL
		l	[2]		JL							[2]	JL	[2]
Peterborough	arr		17.49 ½		17.50			18.01 ½	18.04 ½			18.13	18.13	18.19 ½
	<u></u>		2		4			4	5				4	2
	dep	17/42	=		17.52			18.03 ½	18.06 ½				18.15	=
L	p													

Original Location Destination Location		Horsham Peterborough	Kings Cross Edinburgh	Kings Cross Peterborough	Kings Cross Kings Lynn	Kings Cross York	Kings Cross Leeds	Brighton Cambridge	Tattenham Corner Cambridge	Kings Cross Peterborough	Kings Cross Edinburgh
Timing Load		700	390	365	365	800	800	700	700	365	800
Kings Cross Belle Isle	dep dep		17.37	17.40	17.43	17.47	17.50	17/48 S L	17/44 SL		18.01
Finsbury Park	arr dep	17.33	17/40 ½	17/43 ½	17/46 ½	17/50 ½	17/53 ½	17.53 17.55 FL	17.47 17.49 S L		18/04 ½ FL
Alexandra Palace	dep	17/39	17/42 (½)	17/45	17/48	17/52	17/55	17/58	17/52 ½		18/06
Potters Bar	dep	17/43 ½	17/47	17/50	17/53	17/56 ½ (½)	17/59 ½ (½)	18/02 ½	17/59 ½		18/40 ½
Welwyn GC	arr dep		17/51 (½)	17/54 ½	17/57 ½	18/01 (½)	18/04 (½)	18/07	18.07 18.08		18/14 ½
Digswell Woolmer Green Jn	dep dep		17/53	17/56 ½	17/59 ½	18/03	18/06	18/09 SL	18/09 ½ 18/13 SL		18/16
Stevenage	arr dep		17/55	17/58 ½	18/01 ½	18/05 (1 ½)	18/08 (1 ½)	18.11 ½ 18.12 ½	18.17 ½ 18.18 ½		18/18
Hitchin	arr dep	17.58 ½ 18.02 ½	17/57	18/01	18/04	18/08 ½	18/11 ½	18.17 ½	18.23 ½		18/20
Biggleswade	dep	18.12 →		{1} 18/08 ½ SL						←	
Sandy	dep		18/03	18/11 ½ →		18/14 ½	18/17 ½			18/11 ½	18/26
Huntingdon	dep		18/10			18/21 ½	18/24 ½			18.26	18/33
Holme Jn	dep		18/15 FL			18/26 ½ FL	18/29 ½ FL			18/35 FL	18/38 FL
Fletton Jn	pass		18/18 FL			18/29 ½ FL	18/32 ½ FL			18/38 ½ SL [2]	18/41 FL
Peterborough	arr dep		18/19			18/30 ½	18/33 ½			18.43	18/42

PETERBOROUGH - DONCASTER (OPTION 1 PEAK 8 TPH)

Original Location Destination Location TID		Kings Cros Edinburgh	Kings Cross Leeds	Kings Cross Lincoln/ Hull	Kings Cross Newcastle	Kings Cross Leeds	Kings Cross Edinburgh	Kings Cross York	Kings Cross Leeds	Kings Cross Edinburgh
Timing Load		800	800	180 TBC	800	800	390	800	800	800
Peterborough	arr		17.50	18.01 1/2	18.04 1/2	18.13				
			4	4	5	4				
	dep	17/42	17.52	18.03 1/2	18.06 1/2	18.15	18/19	18/30 ½	18/33 ½	18/42
							(2)			
Grantham	arr				18.23 1/2				18.48 1/2	
	dep	17/56 ½	18/08 ½	18/20	18.25	18/31 ½	18/35 ½	18/45	18.50	18/56 ½
Newark North Gate	arr			18.27 1/2				18.52 1/2		
	dep	18/03 ½	18/15 ½	18.29	18/33 ½	18/38 ½	18/42 ½	18.54	18/58 ½	19/03 ½
Retford	arr		18.26							
	dep	18/13	18.27 ½	18/39	18/43	18/48	18/52	19/04	19/08	19/13
Loversall Carr	dep									
Decoy North Jn	dep									
	line									
Doncaster	arr		18.39 1/2	18.50	18.54				19.19	
	plat									
	dep		18.41 ½	18.52	18.56	18/57	19/01	19/13	19.21	19/22

KINGS X to PETERBOROUGH (OPTION 2 OFF-PEAK 8 TPH)

										Tattenham							
Original Location		Kings Cross	Kings Cross	Horsham	Horsham	Kings Cross Sunderland, Hull,	Kings Cross	Kings Cross	Brighton	Corner	Kings Cross	Kings Cross	Horsham	Horsham	Kings Cross	Kings Cross	Kings Cross
Destination Location		Edinburgh	Leeds	P'boro	P'boro	Bradford	Edinburgh	Kings Lynn	Cambridge	Cambridge	Edinburgh	Leeds	P'boro	P'boro	York	Leeds	Kings Lynn
Timing Load		800	800	700	700	180	800	365	700	700	390	800	700	700	800	800	365
Kings Cross	dep	11.00	11.03			11.10	11.13	11.16			11.30	11.33			11.40	11.43	11.46
Belle Isle	dep	11/01 ½	11/04 ½		11/02	11/11 ½	11/14 ½	11/17 ½	11/18		11/31 ½	11/34 ½		11/32	11/41 ½	11/44 ½	11/47 ½
					SL			FL	SL					SL			
Finsbury Park	arr				11.05				11.23					11.35			
	dep	11/03 ½	11/06 ½		11.08	11/13 ½	11/16 ½	11/19 ½	11.24		11/33 ½	11/36 ½		11.38	11/43 ½	11/46 ½	11/49 ½
		FL	FL		FL	FL	FL	FL	FL		FL	FL		FL	FL	FL	FL
Alexandra Palace	dep	11/05	11/08		11/11	11/15	11/18	11/21	11/26 ½		11/35	11/38		11/41	11/45	11/48	11/51
Potters Bar	dep	11/09 ½	11/12 ½		11/15 ½	11/19 ½	11/22 ½	11/26	11/31		11/39 ½	11/42 ½		11/45 ½	11/49 ½	11/52 ½	11/56
Welwyn GC	arr									11.36 ½							
	plat																
	dep	11/13 ½	11/16 ½		11/20 ½	11/23 ½	11/26 ½	11/30 ½	11/35 ½	11.37	11/43 ½	11/46 ½		11/50 ½	11/53 ½	11/56 ½	12/00 ½
Digswell	dep									11/38 ½							
Woolmer Green Jn	dep	11/15	11/18		11/22	11/25	11/28	11/32 ½	11/37 ½	11/42	11/45	11/48		11/52	11/55	11/58	12/02 ½
		FL	FL		SL	FL	FL	FL	SL	SL	FL	FL		SL	FL	FL	FL
Stevenage	arr				11.25 ½				11.40	11.46 ½				11.55 ½			
	dep	11/17	11/20		11.26 1/2	11/27	11/30	11/34 ½	11.41	11.47 ½	11/47	11/50		11.56 ½	11/57	12/00	12/04 ½
	l. I							{1}									[1]
Hitchin	dep	11/19	11/22		11.31 ½	11/29	11/32	11/38	11.46	11.52 ½ DCF	11/49	11/52		12.01 ½	11/59	12/02	12/08
Diggloowedo	don				SL 11.41			DCF	DCF	DCF				SL 12.11			DCF
Biggleswade	dep				11.41									12.11			
Sandy	dep	11/25	11/28		11.45	11/35	11/38				11/55	11/58		12.15	12/05	12/08	
				←									←				
•	arr			12.29	11.59								11.59	11.59			
	dep	11/32	11/35	12.33	12.03	11/42	11/45				12/02	12/05	12.03	12.33	12/12	12/15	
					\rightarrow									\rightarrow			
Holme Jn	dep	11/37	11/40	11/42 ½		11/47	11/50				12/07	12/10	12/12 ½		12/17	12/20	
Eletten In	2000	11/40	11/43	FL 11/46		11/50	11/53				12/10	12/13	FL 12/16		12/20	12/23	
Fletton Jn	pass	11/40	\$L	FL		FL	5L				12/10	5L	FL		5L	12/23 S L	
			3L			(2.5)	3L					3L	r.		3L	3L	
Peterborough	arr		11.45	11.49		(2.0)	11.55					12.15	12.19		12.22	12.25	
	[4	2			4					4	2		4	5	
	dep	11/41	11.47	-		11/53 ½	11.57 ½				12/11	12.17	•		12.24	12.28	

Original Location		Brighton	Tattenham Corner	Kings Cross
Destination Location		Cambridge	Cambridge	Edinburgh
Timing Load		700	700	800
Kings Cross	dep			12.00
Belle Isle	dep	11/48 SL		12/01 ½
Finsbury Park	arr	11.53		
•	dep	11.54		12/03 ½
	1 ' 1	FL		FL
Alexandra Palace	dep	11/56 ½		12/05
Potters Bar	dep	12/01		12/09 ½
Welwyn GC	arr plat		12.06 ½	
	dep	12/05 ½	12.07	12/13 ½
Digswell	dep		12/08 ½	
Woolmer Green Jn	dep	12/07 ½	12/12	12/15
	aop	SL	SL	FL
Stevenage	arr	12.10	12.16 1/2	
	dep	12.11	12.17 1/2	12/17
Hitchin	dep	12.16	12.22 1/2	12/19
		DCF	DCF	
Biggleswade	dep			
Sandy	dep			12/25
Huntingdon	arr			
	dep			12/32
Holme Jn	dep			12/37
Fletton Jn	pass			12/40
Peterborough	arr			
	dep			12/41

PETERBOROUGH TO DONCASTER (OPTION 2 OFF-PEAK 8 TPH)

Original Location		Kings Cross	Norwich	Kings Cross	Kings Cross Sunderland,	Kings Cross	Nottingham	Kings Cross	Kings Cross	Kings Cross	Leicester	Kings Cross	Kings Cross
Destination Location		Edinburgh	Liverpool	Leeds	Bradford, Hull	Newcastle	Lincoln	Edinburgh	Leeds	York	Lincoln	Leeds	Edinburgh
Timing Load		800	158	800	800	800	15x	390	800	800	15x	800	800
Peterborough	arr		11.25 6	11.45 4		11.55 4			12.15 4	12.22 4		12.25 5	
	dep	11/41	11.27	11.47	11/53 ½	11.57 ½		12/11	12.17	12.24		12.28	12/41
Stoke Jn	pass	11/52 ½	11b54	12/00 ½	12/05	12/11		12/22 ½	12/30 ½	12/37 ½		12/41 ½	12/52 ½
Grantham	arr dep		12.01 12.03	(½) 12/04	12.08 ½ 12.10	12/14 (1 ½)		12/25 ½	12/33 ½	12/40 ½		12.45 12.46 ½	12/55 ½
Newark NG	arr dep			12/11	12/18 ½	12/22 ½		12/32 ½	12.42 12.43 ½	(½) 12/48		12.55 ½ 12.57	13/02 ½
Newark Flat Crossing	pass	12/03		12/11½	12/19	12/23	12/26 ½	12/33	12/44 ½	12/48 ½	12/54 ½	12/58	13/03
Retford	arr dep			12.21 ½ 12.23	12/28	12/32		12/42	12/54	(½) 12/58		13/07 ½	13/12
Doncaster	arr plat dep	TL		12.35 8 12.37	12.39 4 12.41	12.43 8 12.45		TL 12/51	13.05 8 13.07	13.09 4 13.11		13.18 ½ 8 13.20 ½	TL 13/21

DONCASTER to YORK (OPTION 2 OFF-PEAK 8 TPH)

Original Location		Kings Cross	LDHS Sunderland,	Kings Cross	Kings Cross	Kings Cross	Reading	Kings Cross
Destination Location		Edinburgh	Hull	Newcastle	Edinburgh	York	Newcastle	Edinburgh
Timing Load		800		800	390	800	221	800
Doncaster	а			12.43		13.09	13.14	
	d	12/21	12/39	12.45	12/51	13.11	13.16	13/21
Temple Hirst Jn	pass	12/28 (½)	12/46	12/54	12/58	13/20	13/24	13/28 (½)
Hambleton Sth Jn	pass	12/31	12/48 ½ [2]	12/56 ½	13/00 ½	13/22 ½ [2]	13/27 <1>	13/31
York	a pl	12.39	12.58 ½	13.04 ½		13.32 ½	13.35 ½	13.39
	d	12.42	13.00 1/2	13.11 ½	13/08 ½		13.45	13.42

YORK to NEWCASTLE (OPTION 2 OFF-PEAK 8 TPH)

Original Location		Kings Cross	Reading	Liverpool	Kings Cross	Kings Cross	Liverpool	Kings Cross
Destination Location		Edinburgh	Newcastle	Glasgow	Edinburgh	Newcastle	Newcastle	Edinburgh
Timing Load		800	221	380	390	800	380	800
York	arr plat	12.39	12.35 ½	12:45 ½		← 13.04 ½	13.15 ½	13.39
Thirsk	dep arr dep	12.42	12.45	12:48	13/08 ½	13.11 ½	13.17 ½ 13.32 ½ 13.33 ½	13.42
Northallerton	arr dep	12/58 ½		13.07 ½ 13.08 ½	13/24 ½	13.29 13.30 ½	13.40 13.41	13/58 ½
Darlington	arr dep	13/05 ½	13.10 13.11 ½	13.20 13.22	13/31 ½	13.40 13.41 ½	13.51 13.53	14/05 ½
Ferryhill	pass	13/13	13/19 ½	13/30	13/38	13/49 ½	14/01	14/13
Durham	arr dep	13/19 [3]	13.26 ½ 13.28 [1]	13.37 13.38 ½ [1](2)	13/43 ½ [3]	13.56 13.57 ½ [3]	14.08 14.10	14/19 [3]
Chester-le-Street	arr dep	[3]	f.1	[.](=)	[⊙]	ام	14.15 ½ 14.16 ½ [1]	[0]
Newcastle	arr dep	13.33 13.36	13.40	13.52 ½ 14.00 ½	13.55 ½ 13.58 ½	14.11 ½	14.26 ½	14.33 14.36

NEWCASTLE TO EDINBURGH (OPTION 2 OFF-PEAK 8 TPH)

Original Location		Kings Cross	Berwick	Kings Cross	Liverpool	North Berwick	Kings Cross
Destination Location		Edinburgh	Edinburgh	Edinburgh	Glasgow	Edinburgh	Edinburgh
Timing Load		800	380	390	380	380	800
Newcastle	arr	13.33		13.55 ½	13.52 1/2		14.33
	dep	13.36		13.58 1/2	14.01 1/2		14.36
Cramlington	arr				14.09		
	dep				14.10		
Morpeth	arr				14.15 ½		
	dep	13/47 ½		14/09 ½	14.16 ½		14/47 ½
Alnmouth	arr	13/59		14/19 ½	14.29		14/59
	dep				14.30		
Belford	pass	14/08		14/28	14/41 ½		15/08
		[2]		[2]	[2]		[2]
Berwick	arr				14.53 1/2		
	dep	14/18	14.22	14/38	14.54 ½		15/18
Grantshouse	pass	14/29	14/35	14/47	15/06		15/29
Dunbar	arr		14.43 ½		15.15		
	dep	14/37	14.44 1/2	14/54 ½	15.16		15/37
Drem Jn	pass	14/43 ½	14/54	14/59 ½	15/24	15/29 ½	15/43 ½
		[2]	[2]	[2]	[2]		[2]
Monktonhall Jn	pass	14/52	15/03 ½	15/07 ½		15/46	15/52
L				(1)		[2]	
Portobello Jn	pass	14/53 ½	15/07	15/10	15/35 ½	15/49 ½	15/53 ½
Edinburgh	arr	14.57 ½	15.10 ½	15.13½	15.39	15.54	15.57 ½

DONCASTER TO LEEDS (OPTION 2 OFF-PEAK 8 TPH)

Original Location		Kings Cross	Plymouth	Kings X	Sheffield	Doncaster	Kings X	Kings X
Destination Location Timing Load		Leeds 800	Glasgow 221	Leeds 800	Leeds 142	Leeds 321C	Leeds 800	Leeds 800
Damasatan		40.40.1/		40.05			42.0F	42.40.1/
Doncaster	arr			12.35		_	13.05	13.18 ½
	plat			4		6	DF	4
	dep	12.20 ½		12.37		12.43	13.07	13.20 ½
Adwick	arr					12.49 ½		
	dep	12/24		12/40 ½		12.50 1/2	13/10 ½	13/24
Adwick Jn	pass	12/24 ½		12/41		12/51 ½	13/11	13/24 ½
South Kirkby Jn	pass	12/27 ½	12/37 ½	12/44	12/48	12/58	13/14	13/27 ½
Hare Park Jn	pass	12/31	12/42	12/47 ½	12/57	13/05	13/17 ½	13/31
		[1]		[1]			[1]	[1]
Wakefield Westgate	arr		12.45 1/2	12.52 1/2	13.03	13.11	13.22 1/2	
	dep	12/35 ½	12.47	12.54	13.04	13.12	13.24	13/35 ½
		[1]	[1]<1>	[1] (½)	[2]<1>	[2]	[1](½)	[1]
Leeds	arr	12.47	13.01	13.06 1/2	13.24	13.28	13.36 1/2	13.47

EDINBURGH TO NEWCASTLE (OPTION 2 OFF-PEAK 8 TPH)

Original Location	Ī			•	Edinburgh		Edinburgh
Destination Location		Kings Cross	Liverpool	Berwick	Kings Cross	lorth Berwic	l Kings Cross
Timing Load		390	380	380	800	380	390
Edinburgh	dep	11.00 ½	11:09	11:16	11.39 ½	11.43	12.00 ½
Monktonhall	pass	11/05 ½	11/14	11/24	11/45	11/51	12/05 ½
Drem	pass	11/11	11/21 ½	11/32 ½	11/51 ½	12.07	12/11
Dunbar	arr dep	11/16 ½	11.29 11.30	11.42 11.43	11/58		12/16 ½
Grantshouse	pass	11/23 ½	11/39 [2]	11/52 [3]	12/06 [2]		12/23 ½
Berwick	arr dep		11.52 ½ 11.53 ½	12.09	12/19 ½		[2] 12/35
Alnmouth	arr dep		12.14 ½ 12.15 ½		12/36 ½		12/51 ½
Morpeth	arr dep	12/01 ½	12.28 12.29		12/48		13/01 ½
Cramlington	arr dep		12.34 ½ 12.35 ½				
Newcastle	arr	[2] 12.14 ½	[2] 12.45 ½		[2] 13.01 ½		[2] 13.14 ½
	dep	12.17 ½	12.47 ½		13.04 ½		13.17 ½

NEWCASTLE TO YORK (OPTION 2 OFF-PEAK 8 TPH)

Original Location Destination Location		Edinburgh Kings Cross	Newcastle Liverpool	Newcastle Reading	Newcastle Kings Cross	Glasgow Liverpool	Edinburgh Kings Cross	Edinburgh Kings Cross
Timing Load		390	380	221	800	380	800	390
Newcastle	arr	12.14 ½				12.45 ½	13.01 ½	13.14 ½
	dep	12.17 ½	12.20 ½	12.32	12.42 ½	12.47 ½	13.04 ½	13.17 ½
Ouston Jn	pass	12/23	12/27	12/39	12/49	12/53 ½	13/11	13/23
Chester-le-Street	arr dep		12.28 12.29					
Durham	arr dep		12.34 12.35	12.43 ½ 12.45 ½	12.53 ½ 12.55	12.59 13.00	13/15	13/27 ½
Tursdale Jn	pass			12/51 ½			13/20	
Ferryhill Sth	pass	12/35	12/42	12/53 ½	13/02	13/07	13/22	13/35
Darlington	arr dep		12.50 ½ 12.52 ½	13/05	13.09 13.11	13.15 13.17	[1] 13/29	[1] 13/40
Northallerton	arr dep		13.02 ½ 13.03 ½	13/14	13.20 13.21 ½	13.27 13.28	13/36	13/47
Thirsk	arr dep		13.09 ½ 13.10 ½					
York	arr	[1]	[1] 13.27	[1] 13.30 ½	[1] 13.40	[2] 13.50 ½	[1] 13.53 ½	[1]
	dep	13/03 ½	13.29	13.35	13.43	13.57 1/2	13.56 1/2	14/03 ½

YORK TO DONCASTER (OPTION 2 OFF-PEAK 8 TPH)

Original Location Destination Location		Edinburgh Kings Cross	Sunderland, Hull Kings Cross	York Kings Cross	Newcastle Reading	Newcastle Kings Cross	Edinburgh Kings Cross	Edinburgh Kings Cross
Timing Load		390	180	800	221	800	800	390
York	arr dep		13.17 ½	13.22	15.33 15.35	13.40 13.43	13.53 ½ 13.56 ½	14/03 ½
Doncaster	arr dep		13.37 13.39	13.41 ½ 13.43 ½	15.56 ½ 15.58 ½	14.02 ½ 14.04 ½	14/14	14/21

DONCASTER TO PETERBOROUGH (OPTION 2 OFF-PEAK 8 TPH)

Original Location Destination Location		Edinburgh Kings Cross	Leeds Kings Cross	Leeds Kings Cross	Sunderland, Bradford, Hull Kings Cross	Lincoln Nottingham	York Kings Cross	Liverpool Norwich	Leeds Kings Cross	Newcastle Kings Cross	Lincoln Nottingham	Edinburgh Kings Cross	Edinburgh Kings Cross
Timing Load		390	800	800	180	15x	800	158	800	800	15x	800	390
Doncaster	arr		13.15	13.25	13.37		13.41 ½		13.55	14.02 ½			
	dep	13/21	13.22 SL	13.27	13.39		13.43 ½		13.57	14.04 ½		14/14	14/21
Retford	arr		10/01	13.38	10/10 1/		40/54		44/07.1/	44/45		4400	44004/
Newark FC	dep pass		13/34	13.39 ½	13/49 ½	13/53	13/54		14/07 ½ 14/16	14/15 14/23	14/26	14/23 14/31	14/29 ½
	1		(1)								,		
Newark NG	arr		13.44 1/2						14.17				
	dep		13.45	13/50	13/58 ½		14/03		14.18 ½	14/23 ½		14/32	14/38 ½
Grantham	arr dep	(½) 13/46	13.54 ½ 13.56	(2) 13/59 ½	14.06 ½ 14.08		14/10 ½	14.12 ½	14/27 ½	14/31 ½		14/39 ½	(½) 14/46
Stoke Jn	pass			(2)				14/25 [2](4)	14/30 ½				
Peterborough	arr		14.13 1/2	14.17 1/2			14.26 1/2	14.50 ½	14.43 1/2	14.47 1/2			
· ·	dep	13/59 ½	14.15 ½	14.19 1/2	14/24		14.28 ½		14.45 1/2	14.49 ½		14/54	14/59 ½

PETERBOROUGH TO KINGS CROSS (OPTION 2 OFF-PEAK 8 TPH)

Original Location		Edinburgh	Cambridge	Cambridge	Kings Lynn	Horsham	Leeds	Leeds	Sunderland, Bradford, Hull	Horsham	York	Cambridge	Cambridge	Kings Lynn	Horsham	Leeds	Newcastle
Destination Location		Kings Cross	Tattenham Corner	Brighton	Kings Cross	Peterborough	Kings Cross	Kings Cross	Kings Cross	Peterborough	Kings Cross	Tattenham Corner	Brighton	Kings Cross	Peterborough	Kings Cross	Kings Cross
Timing Load		390	700	700	365	700	800	800	180	700	800	700	700	365	700	800	800
Peterborough	arr						14.13 ½ 3	14.17 ½ 1			14.26 ½ 3					14.43 ½ 3	14.47 ½ 1
	dep	13/59 ½				14.01 ½ SL	14.15 ½ SL	14.19 ½	14/24		14.28 ½				14.31 ½ SL	14.45 ½ SL	14.49 ½
Connington SJ	dep	14/04 ½				14/08 SL	14/23	14/26	14/29	←	14/35				14/38	14/53	14/56
Huntingdon	dep	14/08 ½				14.15 SL	14/27	14/30	14/33	14.15 SL	14/39				14.45 SL	14/57	15/00
St Neots Sandy	dep dep	(½) 14/16				\rightarrow	14/34	14/37	14/40	14.30	14/46				\rightarrow	15/04	15/07
Hitchin	dep	14/22	14.23 SL	14.28 ½ SL	14/33 ½ FL		14/40	14/43	14/46	14.45	14/52	14.53 SL	14.58 ½ SL	15/03 ½ FL		15/10	15/13
Stevenage	arr dep	14/24	14.27 ½ 14.28 ½	14.33 14.34	14/37 ½		14/42	14/45	14/48	14.49 ½ 14.50 ½	14/54	14.57 ½ 14.58 ½	15.03 15.04	15/07 ½		15/12	15/15
Woolmer GJ Digswell Jn.	dep dep	[1] 14/27	14/33 14/36 SL	14/37 ½	[1] 14/40 ½		[1] 14/45	[1] 14/48	[1] 1 <i>4</i> /51	14/54	[1] 14/57	15/03 15/06 SL	15/07 ½	[1] 15/10 ½		[1] 15/15	[1] 15/18
Welwyn GC	arr dep	14/29 (1)	14.37 ½ 14.40	14/39 ½	14/42 ½		14/47	14/50	14/53	14/56	1 <i>4</i> /59 (1)	15.07 ½ 15.10	15/09 ½	15/12 ½		15/17	15/20
Potters Bar	dep	14/34		14/44 ½	14/47 ½		14/51	14/54	14/57	15/01	15/04		15/14 ½	15/17 ½		15/21	15/24
Alexandra P	dep	14/38 ½		14/49 ½	14/52 ½		14/55 ½	14/58 ½	15/01 ½	15/05 ½	15/08 ½		15/19 ½	15/22 ½		15/25 ½	15/28 ½
Finsbury P	arr dep	[1] 14/41		14.52 14.53	[1] 14/55		[1] 14/58	[1] 15/01	[1] 15/04	15.07 ½ 15.08 ½	[1] 15/11		15.22 15.23	[1] 15/25		[1] 15/28	[1] 15/31
Belle Isle	dep	14/43		SL	14/56 ½		15/00	15/03	15/06	SL	15/13		SL	15/26 ½		15/30	15/33
Kings X	arr	14.45 ½			14.58 ½		15.02 ½	15.05 ½	15.08 ½		15.15 ½			15.28 ½		15.32 ½	15.35 ½

Original Location Destination Location		Edinburgh Kings Cross	Horsham Peterborough	Edinburgh Kings Cross
Timing Load		800	700	390
Peterborough	arr			
	dep	14/54		14/59 ½
Connington SJ	dep	14/59		15/04 ½
Huntingdon	dep	15/03	← 14.45 SL	15/08 ½
St Neots Sandy	dep dep		15.00	(½) 15/16
Hitchin	dep	15/16	15.15	15/22
Stevenage	arr dep	<i>15/18</i> [1]	15.19 ½ 15.20 ½	<i>15/24</i> [1]
Woolmer GJ Digswell Jn.	dep dep	15/21	15/24	15/27
Welwyn GC	arr dep	15/23	15/26	15/29 (1)
Potters Bar Alexandra P	dep dep		15/31 15/35 ½	15/34 15/38 ½ [1]
Finsbury P	arr dep		15.37 ½ 15.38 ½ SL	15/41
Belle Isle	dep	15/36	3L	15/43
Kings X	arr	15.38 ½		15.45 ½

LEEDS TO DONCASTER (OPTION 1 OFF-PEAK 8 TPH)

Original Location		Leeds	Leeds	Glasgow	Leeds	Leeds	Leeds	Leeds
Destination Location		Kings Cross	Doncaster	Plymouth	Kings Cross	Sheffield	Kings Cross	Kings Cross
Timing Load		800	321C	221	800	142	800	800
Leeds	dep	12.58	13.02	13.11	13.28 (3 ½)	13.32	13.48	13.58
Wakefield Westgate	arr	13.08	13.14 1/2	13.21 1/2	(-,-)	13.47	13.58	14.08
•	dep	13.09 1/2	13.15 1/2	13.23	13/39 ½	13.48	13.59 1/2	14.09 1/2
Hare Park Jn	pass	13/13 ½	13/21	13/28	13/43 ½	13/54 ½	14/03 1/2	14/13 1/2
South Kirkby Jn	pass	13/17	13/28 [2]	13/32 ½	13/47	14/03	14/07	14/17
Doncaster	arr	13.25	13.47		13.55		14.15	14.25
	plat							
	dep	13.27			13.57		14.22	14.27

									K	INGS CROSS t		OUGH (OPTIO	N 2 PEAK 8 T	PH)
Original Location Destination Location		Kings Cross Edinburgh	Kings Cross Leeds	Horsham Peterborough	Horsham Peterborough	Kings Cross Peterborough	Kings Cross Kings Lynn	Kings Cross Sunderland,	Kings Cross Newcastle	Brighton Cambridge	Tattenham Corner Cambridge	Kings Cross Peterborough	Kings Cross Edinburgh	Kings Cross Leeds
Timing Load		800	800	700	700	365	365	Hull, Bradford 180	800	700	700	365	390	800
Kings Cross	dep	17.00	17.03			17.08 ½	17.11 ½	17.16	17.19				17.30	17.33
Belle Isle	dep				17/02					17/18				
Finsbury Park	arr dep	17/03 ½	17/06 ½		SL 17.05 17.08 FL	17/42	17/45	17/09 ½	17/12 ½	SL 17.23 17.24 FL			17/33 ½	17/36 ½
Alexandra Palace	dep	17/05	17/08		17/11	(½) 17/14	(½) 17/17	17/21	17/24	17/27			17/35	17/38
Potters Bar	dep	17/09 ½	17/12 ½		17/15 ½	17/19 ½	17/22 ½	17/25 ½	17/28 ½	17/31 ½			17/39 ½	17/42 ½
Welwyn GC	arr plat dep	17/13 ½	17/15 ½		17/20	17/23 ½	17/26 ½	17/29 ½	17/32 ½	17/36	17.36 17.37		17/43 ½	17/46 ½
Digswell	dep	17/13 /2	11/13 /2		17/20	17/23 /2	17/20 /2	(1/29 /2	(½)	17/30	17/38 ½		17/43 /2	17/40 /2
Woolmer Green Jn	dep	17/15	17/18		17/22 SL	17/25 ½	17/28 ½	17/31 ½	17/34 ½	17/38 SL	17/42 SL		17/45	17/48
Stevenage	arr dep	17/17	17/20		17.25 ½ 17.26 ½	17/27 ½	17/30 ½	17/33 ½ (1 ½)	17/36 ½ (1 ½)	17.40 ½ 17.41 ½	17.46 ½ 17.47 ½		17/47	17/50
Hitchin	dep	17/19	17/22	←	17.31 ½	17/30	17/33	17/37	17/40	17.46 ½	17.52 ½		17/49	17/52
Biggleswade	dep			17.11	17.41 →	17/37 ½ SL						←		
Sandy	dep	17/25	17/28	17.15		17/40 ½ →		17/43	17/46			17/40 ½	17/55	17/58
Huntingdon	arr dep	17/32	17/35	17.30 17.34				17/50	17/53			17/55	18/02	18/05
Holme Jn	dep	17/37 FL	17/40 FL	17/42 ½ FL				17/55	17/58			18/04 FL	18/07 FL	18/10 FL
Fletton Jn	pass	17/39 FL	17/42 FL	17/46 FL [2]								18/07 ½ SL [2]	-	-
Peterborough	arr		17.45	17.50 ½ 2					18.03			18.12		18.15
	dep	17/41	17.47	2				17/59	18.05				18/11	18.17

Original Location Destination Location		Horsham Peterborough	Kings Cross Peterborough	Kings Cross Kings Lynn	Kings Cross York	Kings Cross Leeds	Brighton Cambridge	Tattenham Corner Cambridge	Kings Cross Peterborough	Kings Cross Edinburgh
Timing Load		700	365	365	800	800	700	700	365	800
Kings Cross	dep		17.38 ½	17.41 ½	17.46	17.49				18.00
Belle Isle	dep	17/30 SL					17/48			
Finsbury Park	arr dep	17.33 17.38 FL	17/42	17/45	17/49 ½	17/52 ½	17.53 17.54			18/03 ½
Alexandra Palace	dep	17/41	(½) 17/44	(½) 17/47	17/51	17/54	17/57			18/05
Potters Bar	dep	17/45 ½	17/49 ½	17/52 ½	17/55 ½	17/58 ½	18/01 ½			18/09 ½
Welwyn GC	arr plat							18.06		
	dep	17/50	17/53 ½	17/56 ½	17/59 ½ (½)	18/02 ½ (½)	18/06	18.07		18/13 ½
Digswell Woolmer Green Jn	dep dep	17/52 SL	17/55 ½	17/58 ½	18/01 ½	18/04 ½	18/08 SL	18/08 ½ 18/12 SL		18/15
Stevenage	arr dep	17.56 ½	17/57 ½	18/00 ½	18/03 ½ (1 ½)	18/06 ½ (1 ½)	18.10 ½ 18.11 ½	18.16 ½ 18.17 ½		18/17
Hitchin	dep	18.01 ½	18/00	18/03	18/07	18/10	18.16 1/2	18.22 ½	←	18/19
Biggleswade	dep	18.11 →	18/07 ½ SL						17.41	
Sandy	dep		18/10 ½ →		18/13	18/16			17.45	18/25
Huntingdon	arr dep				18/20	18/23			18.00 18.04	18/32
Holme Jn	dep				18/25	18/28			18/12 ½ FL	18/37 FL
Fletton Jn	pass								18/16 FL	18/39 FL
Peterborough	arr					18.33			[2] 18.20 ½	
	dep				18/29	18.35			2	18/41

Original Location		Kings Cross	Kings Cross	Kings Cross	Kings Cross	Kings Cross	Kings Cross	Kings Cross	Kings Cross	Kings Cross
Destination Location		Edinburgh	Leeds	Sunderland, Bradford, Hull	Newcastle	Edinburgh	Leeds	York	Leeds	Edinburgh
Timing Load		800	800	180	800	390	800	800	800	800
Peterborough	arr		17.45		18.03		18.15		18.33	
	dep	17/41	17.47	17/59	18.05	18/11	18.17	18/29	18.35	18/41
Grantham	arr	17/55 ½	18/03 ½	18.14			18.34			18/55 ½
	dep			18.15 1/2	18/21 ½	18/25 1/2	18.35 1/2	18/43 ½	18/51 ½	
Newark North Gate	arr	18/02 ½	18/10 ½				18.44 1/2	18.51		19/02 1/2
	dep			18/24	18/28 ½	18/32 ½	18.46	18.52 1/2	18/58 ½	
Retford	arr		18.21							
	dep	18/12	18.22 ½	18/33 ½	18/38	18/42	18/56	19/02 ½	19/08 SL	19/12
Doncaster	arr		18.34 1/2		18.49			19.13 1/2	19.19	
	dep	18/21		18/42 ½	18.55	18/51	19.07	19.15 1/2		19/21

KINGS X to PETERBOROUGH (7 TPH)

										Tattenham	. (,							Tattenham	
Original Location		Kings Cross	Kings Cross	Horsham	Horsham	Kings Cross Sunderland, Hull,	Kings Cross I	Kings Cross	Brighton	Corner	Kings Cross	Kings Cross	Horsham	Horsham	Kings Cross	Kings Cross	Brighton	Corner	Kings Cross
Destination Location		Edinburgh	Newcastle	P'boro	P'boro	Bradford	Kings Lynn	Leeds	Cambridge	Cambridge	Edinburgh	Leeds	P'boro	P'boro	Kings Lynn	Leeds	Cambridge	Cambridge	Edinburgh
Timing Load		800	800	700	700	180	365	800	700	700	800	800	700	700	365	800	700	700	800
Kings Cross	dep	11.00	11.03			11.10	11.13	11.19			11.30	11.33			11.43	11.49			12.00
Belle Isle	dep	11/01 ½	11/04 ½		11/02 SL	11/11 ½	11/14 ½ FL	11/20 ½	11/18 SL		11/31 ½	11/34 ½		11/32 SL	11/44 ½	11/50 ½	11/48 SL		12/01 ½
Finsbury Park	arr				11.05				11.23					11.35			11.53		
	dep	11/03 ½	11/06 ½		11.08	11/13 ½	11/16 ½	11/22 ½	11.24		11/33 ½	11/36 ½		11.38	11/46 ½	11/52 ½	11.54		12/03 ½
		FL	FL		FL	FL	FL	FL	FL		FL	FL		FL	FL	FL	FL		FL
Alexandra Palace	dep	11/05	11/08		11/11	11/15	11/18	11/24	11/26 ½		11/35	11/38		11/41	11/48	11/54	11/56 ½		12/05
Potters Bar	dep	11/09 ½	11/12 ½		11/15 ½	11/19 ½	11/23	11/28 ½	11/31		11/39 ½	11/42 ½		11/45 ½	11/53	11/58 ½	12/01		12/09 ½
Welwyn GC	arr									11.36 ½								12.06 ½	
	plat dep	11/13 ½	11/16 ½		11/20 ½	11/23 ½	11/27 ½	11/32 ½	11/35 ½	11.37	11/43 ½	11/46 ½		11/50 ½	11/57 ½	12/02 ½	12/05 ½	12.07	12/13 ½
Digswell	dep									11/38 ½								12/08 ½	
Woolmer Green Jn	dep	11/15	11/18		11/22	11/25	11/29 1/2	11/34	11/37 1/2	11/42	11/45	11/48		11/52	11/59 ½	12/04	12/07 1/2	12/12	12/15
		FL	FL		SL	FL	FL	FL	SL	SL	FL	FL		SL	FL	FL	SL	SL	FL
Stevenage	arr				11.25 ½				11.40	11.46 ½				11.55 ½			12.10	12.16 ½	
	dep	11/17	11/20		11.26 ½	11/27	11/31 ½ {1}	11/36	11.41	11.47 ½	11/47	11/50		11.56 ½	12/01 ½ [1]	12/06	12.11	12.17 ½	12/17
Hitchin	dep	11/19	11/22		11.31 ½ SL	11/29	11/35 DCF	11/41	11.46 DCF	11.52 ½ DCF	11/49	11/52		12.01 ½ SL	12/05 DCF	12/08	12.16 DCF	12.22 ½ DCF	12/19
Biggleswade	dep				11.41		DCF		DCF	DCF				12.11	DCF		DCF	DCF	
Sandy	dep	11/25	11/28		11.45	11/35		11/44			11/55	11/58		12.15		12/16			12/25
				← 12.29	11.59								← 11.59	11.59					
Huntingdon	arr dep	11/32	11/35	12.29	12.03	11/42		11/51			12/02	12/05	12.03	11.59		12/21			12/32
	uep	11/32	11/33	12.33	→ →	11/42		11/31			12/02	12/03	12.03	→		12/2 1			12/32
Holme Jn	dep	11/37	11/40	11/42 ½		11/47		11/56			12/07	12/10	12/12 ½			12/26			12/37
				FL									FL						10/10
Fletton Jn	pass	11/40	11/43 SL	11/46 FL		11/50 FL		11/59 SL			12/10	12/13 SL	12/16 FL			12/29 SL			12/40
Peterborough	arr		11.45	11.49		11.52		12.01			12.12	12.15	12.19			12.31			
			4	2				4				4	2			5			
	dep	11/41	11.47			11.54		12.05			12.14	12.18				12.34			12/41

Peterborough - Doncaster (7 LDHS TRAINS PER HOUR)

Original Location		Kings Cross	(ings Cros	Kings Cross					
· ·		ľ	Ū	Sunderland,	ŭ	ŭ	· ·	ū	ŭ
				Hull,					
Destination Location		Edinburgh	Newcastle	Bradford	Leeds	Edinburgh	Leeds	Leeds	Edinburgh
Timing Load		800	800	180	800	800	800	800	800
Peterborough	arr		11.45	11.52	12.01	12.12	12.15	12.31	
r ctcrborougn	u		4	11.02	4	12.12	4	5	
	dep	11/41	11.47	11.54	12.05	12.14	12.18	12.34	12/41
Grantham	arr		12.04	12.11			12.35		
	dep	11/55 ½	12.051/2	12.12 1/2	12/21 ½	12/30 ½	12.36 1/2	12/50 1/2	12/55 ½
Newark North Gate	arr		12.141/2				12.451/2		
	dep	12/02 ½	12.16	12/21	12/28 ½	12/37 ½	12.47	12/57 ½	13/02 ½
Retford	arr			12.31 ½			12.58		
	dep	12/12	12/26	12.33	12/38	12/47	12.59½	13/07	13/12
Doncaster	arr		12.37	12.45	12.49	12.58	13.111/2	13.18	

Peterborough - Kings Cross (7 TPH LDHS)

Original Location Destination Location		Edinburgh Kings Cross	Cambridge ttenham Corr	Cambridge Brighton	Kings Lynn Kings Cross	Horsham Peterborough	Leeds Kings Cross	Sunderland, Bradford, Hull Kings Cross	Horsham Peterborough	Leeds Kings Cross		Cambridge Brighton	Kings Lynn Kings Cross	Horsham Peterborough	Newcastle Kings Cross	Edinburgh Kings Cross
Timing Load		800	700	700	365	700	800	180	700	800	700	700	365	700	800	800
Peterborough	arr						14.17 ½ 1			14.25 ½ 3					14.43 ½ 3	14.47 ½ 1
	dep	13/59				14.01 1/2	14.19 ½	14/21 ½ (2 ½)		14.27 ½				14.31 ½ SL	14.45 ½ SL	14.49 ½
Fletton Jn	dep							(2 /2)						14/32 ML	SL	
Connington SJ	dep	14/04				14/08 SL	14/26	14/29	←	14/34				14/38	14/53	14/56
Huntingdon	dep	14/08 ½				14.15 SL	14/30	14/33	14.15 SL	14/39				14.45 SL	14/57	15/00
St Neots	dep					\rightarrow								\rightarrow		
Sandy	dep	14/16					14/37	14/40	14.30	14/46					15/04	15/07
Hitchin	dep	14/22	14.23 SL	14.28 ½ SL	14/33 ½ FL		14/43	14/46	14.45	14/52	14.53 SL	14.58 ½ SL	15/03 ½ FL		15/10	15/13
Stevenage	arr dep	<i>14/</i> 2 <i>4</i> [1]	14.27 ½ 14.28 ½	14.33 14.34	14/37 ½ [1]		14/45 [1]	14/48	14.49 ½ 14.50 ½	<i>14/54</i> [1]	14.57 ½ 14.58 ½	15.03 15.04	<i>15/07 ½</i> [1]		<i>15/12</i> [1]	15/15
Woolmer GJ	dep		14/33	14/37 ½	['] 14/40 ½		[1] 14/48	[1] 1 <i>4/</i> 51	14/54	[1] 14/57	15/03	15/07 ½	נין 15/10 ½		נין 15/15	[1] 15/18
Digswell Jn.	dep		14/36 SL	. ,, 0. , 7.	, , .		, .0	. ,, .	. "	. ,, 0.	15/06 SL	10/01/1	10,10 72		75/75	76, 76
Welwyn GC	arr dep		14.37 ½ 14.40	14/39 ½	14/42 ½		14/50	14/53	14/56	<i>14/</i> 59 (1)	15.07 ½ 15.10	15/09 ½	15/12 ½		15/17	15/20
Potters Bar	dep			14/44 ½	14/47 ½		14/54	14/57	15/01	15/04		15/14 ½	15/17 ½		15/21	15/24
Alexandra P	dep			14/49 ½	14/52 ½		14/58 ½	15/01 ½	15/05 ½	15/08 ½		15/19 ½	15/22 ½		15/25 ½	15/28 ½
Finsbury P	arr	[1]		14.52	[1]		[1]	[1]	15.07 ½	[1]		15.22	[1]		[1]	[1]
i illopui y i	dep	14/41		14.53 SL	14/55		15/01	15/04	15.07 /2 15.08 ½ SL	15/11		15.22 15.23 SL	15/25		15/28	15/31
Belle Isle	dep	14/43			14/56 ½		15/03	15/06		15/13			15/26 ½		15/30	15/33
Kings X	arr	14.45 ½			14.58 ½		15.05 ½	15.08 ½		15.15 ½			15.28 ½		15.32 ½	15.35 ½

Original Location Destination Location Timing Load			Horsham Peterborough 700	
Peterborough	arr			
	-1	4.4/5.4		4.4/50
	dep	14/54		14/59
Fletton Jn	dep			
Connington SJ	dep	14/59		15/04
			←	
Huntingdon	dep	15/03	14.45	15/08 ½
St Neots	dep		SL	(1/2)
Sandy	dep	15/10	15.00	(/2) 15/16
Cullay	чор	70,70	10.00	10, 10
Hitchin	dep	15/16	15.15	15/22
Stevenage	arr	45440	15.19 ½	15/0.4
	dep	<i>15/18</i> [1]	15.20 ½	<i>15/24</i> [1]
Woolmer GJ	dep		15/24	[1] 15/27
Digswell Jn.	dep	10/21	10/24	10/21
Welwyn GC	arr			
	dep	15/23	15/26	15/29
Potters Bar	-1	45/07	45/04	(1) <i>15/34</i>
Alexandra P	dep dep		15/31 15/35 ½	15/38 ½
Alexandra	uep	[1]	13/33 /2	[1]
Finsbury P	arr	1.1	15.37 1/2	5.1
	dep	15/34	15.38 1/2	15/41
			SL	
Belle Isle	dep	15/36		15/43
Kings X	arr	15.38 ½		15.45 ½
Killys X	an	13.30 /2		13.43 /2

Doncaster - Peterborough (7 TPH LDHS)

Original Location Destination Location		Edinburgh Kings X	Leeds King X	Sunderland, Hull, Bradford Kings Cross		Newcastle Kings Cross	Edinburgh Kings Cross	Leeds Kings Cross	Edinburgh Kings Cross
Timing Load		800	800	180	800	800	800	800	800
Doncaster	dep	13/19	13.23	13.32	13.42 ½	13.52 ½	14.03 1/2	14.07 ½	14/19
Retford	arr		13.34 ½	13.43 ½					
	dep	13/28	13.36	13.45	13/53	14/03	14/14	14/18	14/28
Newark NG	arr		13.47 1/2			14.12 1/2			
	dep	13/37	13.49	13/56	14/02	14.14	14/23	14/27	14/37
Grantham	arr		13.58 1/2	14.04		14.23 1/2			
	dep	13/44 ½	14.00	14.05 1/2	14/09 ½	14.25	14/30 ½	14/34 ½	14/44 ½
Peterborough	arr		14.17 ½		14.25 ½	14.42 1/2	14.46 ½	14.50 ½	
	plat		1		3	3	1		
	dep	13/59	14.19 1/2	14/21 1/2	14.27 1/2	14.45 1/2	14.49 1/2	14.52 1/2	14/59